# Washington Apple Pi

Volume 4

# June 1982 Highlight*i*

Number 6

Page

SO YOU WANT TO SELL YOUR SOFTWARE HARDWARE HIRES RELOCATION SUGGESTED PROGRAMMING STANDARDS WINDOWING,CLIPPING, AND ROTATION

# In This Issue

	abe
MEMBERSHIP INFORMATION, EDITORIAL, EVENT QUEUE, ELECTIONS PRESIDENT'S CORNER	3461
A PAGE FROM THE STACK	8 13 14
COMMUNICATION WITH THE APPLE II PAULA & BERNIE BENSON THE FUTURE OF WASHINGON APPLE PL	16
SO YOU WANT TO SELL YOUR SOFTWAREKENNETH J. HAUTMAN, ESO. and JAMES M. BURGER, ESO. PRINTING THE TEXT SCREEN	20 22 24
HARDWARE HIRES RELOCATION	32
A DEBUGGING PROBLEM AND SOLUTION ROBERT V. "PETE" RUSK PASCAL TEXT SCREEN UPDATE	43 43 44
ADVERTISERS' INDEX. MORE ON HANDY ACCESS TO INTEGER BASICGEORGE H. LEVINE LIBRARY ORDER FORM.	48
LIDRARL ORDER FORTS	26







8411 Old Courthouse Road (at Route 123) Vienna, Virginia 22180 Sales (703) 893-0424 Service (703) 893-0114

# BELL & HOWELL SERVICE CAN GET TO THE CORE OF YOUR APPLE PROBLEMS.

Even the best of products can require service attention once in a while. And your Apple computer is no exception. And whether it's from human error, overwork or just old age, it may well conk out at the worst possible time.

But now, Bell & Howell offers Apple owners on-the-spot service and repair on a nationwide basis.

Bell & Howell's years of experience in the audio-visual field, combined with more than 600 repair technicians across the country, offer Apple users better service support than ever before available —from any source. No one else can offer the combination of technical expertise—fast turnaround, on-site inspection and repair capability, backed by complete parts inventories. Price is competitive and the service is unbeatable.

For further, more specific information, call (703) 998-2200. Or fill out the coupon below and we'll send you the information.

Bell & Howell Company 5203 Leesburg Pike, Suite 300 Bailey's Crossroads, Va. 22041		
Name	10 11 31	
Company		
Title		
Address		
City	_ State	Zip
How many Apple Computers? _	Telephone (	)

Mr. Dennis Guillette

WASHINGTON APPLE PI

BELL & HOU



COME AND SEE THE NEWLY EXPANDED & RE-MODELED SHOWROOM AT THE COMM CENTER. WHILE YOU'RE THERE... GET A FREE ELEPHANT MEMORY 51/4" DISKETTE CONTAINING PROGRAMS FOR YOUR APPLE! — AND —

GET DETAILS ON COMM CENTER'S

# **FREE DISKETTE-A-MONTH-CLUB!**

# **AUTHORIZED DEALER:**

APPLE COMPUTER CORVUS SYSTEMS EPSON PRINTER SMITH-CORONA TP-1

# **AUTHORIZED SERVICE:**

APPLE COMPUTER EPSON PRINTER

# PHONE:

VISA

WASHINGTON & NORTHERN VA. BALTIMORE COMPUTER BULLETIN BOARD (WHEN STORE IS CLOSED) 953-9535 792-0600 953-1110

**C**°COL

-HOICE

# COMPLEXATION OF CONTRACT OF CO

ROUTE 198, LAUREL, MARYLAND OPEN: MONDAY thru FRIDAY 10 AM to 8 PM SATURDAY-10 AM to 5 PM

Sales and Service SINCE 1978 WABHINGTON APPLE PI

# OFFICERS & STAFFEDITORIAL

			$\nabla$ i i i i	
	Group Purchases Advertising Arrangements General Counsel	-Nancy Philipp -Rich Wasserstrom -Bernard Urban -Genevie Urban -Gordon Stubbs -Jill and Vance Gi -Ben Acton, Andy H -Bill Bowie, Van K -Sarah Lavilla, Je -Rich Wasserstrom* *(7:00 - 9:30 PM, -Li Argon -Jim Carpenter -Jim Burger (Shaw, Potts & Trowbrid daytime -	(301) 725-6281 (301) 937-4215 ABBS Sysop (301) 924-2354 (301) 229-3458 (above) (301) 229-3458 (703) 750-0224 iboney, Baum, Kozak, erry Waller *(703) 448-0984 , Mon - Fri) (301) 229-4229 (301) 371-5263 , Pittman,	this issue that we have begun a new phase of friendly competition for space in the Pi. The gamesters were first on the scene and were quickly followed by the Appleseeds and NEWSIG. Now we are hearing from the EDSIG and APPLE /// SIG. Soon to be heard from are the VisiCalc folks and others. That is as it should be. In addition to the popular Q & A column and Page from the Stack, we have some fine contributions on topics which vary from programming standards, communica- tions via modem, through relocating HIRES and legal aspects of marketing
	Membership Program Rules&Elections Sysop in Trning. Tutorials Volunteer Coord. SIG Chairmen: Appleseeds APPLE /// ASMSIG Business CP/M EDSIG FORTH SIG	-Tom Warrick -Steve Stern -Joe Silverman	(703) 241-1216 (202) 223-1588 (202) 333-4000 (301) 881-2543 (301) 384-1285 (301) 229-5730 (301) 881-2543 (301) 460-3911 (301) 776-3075 (301) 577-7959 (301) 776-6133 (301) 871-1455 (301) 593-2258	Saturday of each month at the Uniformed Services University of the Health Sciences (USUHS), Building B, 4301 Jones Bridge Road, Bethesda, MD, on the campus of the National Naval Medical Center. Sales, library transactions, newsletter pickup, etc. are from 8:30 - 10:00 AM. From 9:00 to 10:00 AM there will be an
	NEWSIG Pascal (PIG) SIGGAMES SIG/DISABLED W	-Bernie Benson -Tom Woteki -Jim Eatherly -Curt Robbins 8805 Barnsley Cou Laurel, MD 20708 Vashington Apple Pi P. O. Box 34511 Bethesda, MD 20817 (301) 621-2719 ABBS (301) 983-9317	(202) 546-0076 (202) 547-0984 (202) 232-6046 ABBS WAP428 urt	<pre>informal "Help" session in the auditorium. The main meeting starts promptly at 10:00, at which time all sales and services close so that those volunteers can attend the meeting. Following are the speakers and topics for the next few months: June 26 - Tom Riley Predicting the Future with Your APPLE, or the Mathe- matical Basis of Astrology Revealed. In plain English,</pre>
	©Copyright Wash Apple user g permission any provided prop credits are gi Membership du \$18.00 per y	nington Apple Pi 19 roups may reprint portion of the co per author, title a lven. tes for Washington rear, beginning	982 without prior ontents herein, and publication n Apple Pi are in the month	no technical aspects to be covered except if requested during Q&A. Of particular interest to those looking for new ideas for commer- cial software. The talk calls for a direct frontal assault on astrology and to \$ 4 billion market.
•	membership app Subscriptions Newsletter ar is distributed Members who Washington Ap the club phon last), WAP nu	you would like to be phone and leave write to the P.O. olication will be m to the Washing ce not available. I as a benefit of m would like to s ople Pi ABBS syste he and leave your n mber and phone num your password.	mailed to you. gton Apple Pi The newsletter membership. sign onto the em should call name (first and	FORTH <b>G</b> ANNUAL ELECTIONS by Bob Platt Ballots for our annual election have been mailed to all members. They include both election of Officers and
			•	Ŵ

3

# PRESIDENT'S CORNER by David Morganstein

Special Meeting. My thanks to the 70 or so folks who turned out for the special meeting to discuss our future direction. To summarize: on the question of to grow or not the answer was an overwhelming GROW!!! To meet the challenge of doing that most people favored our buying some of the services that are now provided by our allvolunteer staff. But purchase prudently ..shop around and find the "best buy". Most people favored our obtaining office space though there was some disagreement as to the use. Some wanted the space open to all, both members and prospective members. Some wanted a library of magazines and other materials available. By opening the space we must see to it that the office is staffed to insure its security. On the question of financing growth most people wanted a reasoned accounting of income and expenses after which they felt that club members are prepared to pay for "reasonable" additional expenses. More on a budget later. Agreement was reached on charging new members for the cost of "new member" materials which are sent them, others were willing to charge a little extra to help finance growth. In summary, it was a useful meeting and gave the Exec Board a good sense of direction.

. . . . .

Straw Vote. To check out our assumptions from the special meeting, a straw vote will accompany your elections ballot. Please give thought to these issues and return the ballot and straw vote. The questions posed summarize the differences of opinion expressed on several topics. From your opinions, we will move ahead with a budget for the upcoming year.

. . . . .

Budget. A preliminary look at our revenues and expenses from 1981 and for the first quarter of 1982 indicate tremendous growth in many of our activities. In particular, the group purchases may triple in the coming year. Library disk sales are also on a big increase. While we have not seen a large increase in printing costs, this may not last for long, particularly if we begin to pay for services which are now provided on a volunteer basis. A preliminary budget meeting has been held and a first draft reviewed by the Exec Board. Hopefully, I will have more luck than President Reagan in getting approval on a budget...but then we have no planned deficit (really!!!)

. . . . .

Typesetting of Magazine. Bernie and Gena Urban have been researching the possibility of typesetting the Pi. An interesting observation, the cost to typeset may be entirely offset by the savings brought about from fewer pages to print and by a reduced mailing expense due to lighter weight. I look forward to more information on this.

#### . . . . .

New Volunteers. Several new names will appear among the list of volunteers:

SYSOP in training: Tom Warrick (many thanks to all those who volunteered to help. Please check with Tom to see if he can use your contribution...)

Elections & Rules: Bob Platt

General Counsel: Jim Burger

The last volunteer needs further comment. The law firm of Shaw, Pittman, Potts & Trowbridge, where Jim works, has agreed to counsel the WAP on a pro bono basis. (After asking what that means, I was told it means that we don't have to pay!!! Imagine that...) My sincerest thanks to S,P,P & T for their kind offer to help us during the next year. You may be interested to know that one of their legal specialties is copyright law associated with software development. I wouldn't be surprised to discover that many major software vendors are among their clients.

. . . . .

Consumer Advocate. Is there any interest in starting a consumer advocacy program? With a volunteer, perhaps a lawyer, we might be able to help resolve problems between WAP members and local merchants or national distributors. If you would like to see such a service, let me know. If you are interested in serving as an advocate, I'd like to hear from you as well...

. . . . .

Protection Systems. My last comment is a gripe. I have recently tried to use two different game programs developed by one of my favorite authors, NASIR. Much to my dismay, I found that the disks would not boot on either drive in my system. Checking the drives speeds, I found everything in order. A small footnote in the documentation states, "This program contains a routine to check for an exact load of the game. If it fails to load exactly, it will attempt to reload itself. If it cannot reload itself after several attempts then either the disk drive needs adjustment, there is a faulty RAM in the Apple, or in spite of our efforts to test every diskette before shipment, you may have a defective diskette." What the note from Gebelli Software doesn't say is how it "protects" its disks. As many people know, the Apple DOS uses 35 tracks positioned in concentric rings. Some protection mechanisms read and write at track positions between the usual ones, called half-tracks. However, the distance between tracks is maintained as a full track gap because the positioning mechanism of the head is not accurate

contd.

# **Step Into the Future!**

#### AFPLE AND AFFLE COMPATIBLE PRODUCTS

eigente other WAR   guiesoft - Tath adveatort reac William	<u>Retail</u>	Cash <u>Discount</u>
Apple II Flus, 48K RAM Apple Family System, includes Apple II Flus, 48K, Disk II, Disk Controller, RF Modulator, Game Faddles, Applewriter, FFS, Fersonal Finance Manager, Typing Tutor, Apple Invaders, Decathlon, Apple	1530.00	1179.00
Adventure, Manuals	2495.00	1995.00
Apple Disk II, Controller & DOS 3.3	645.00	529.00
Apple Disk II Add Drive	525.00	449.00
Zenith 12" B/Green Monitor	179.00	129.00
Amdek 13" Color Monitor	449.00	399.00
Amdek Video 300 Monitor	249.00	199.00
Joystick II	49.95	45.00
D. C. Hayes Micro Modem II	379.00	299.00
Apple Silentype Frinter/Cable/Board	395.00	345.00
NEC 8023A Frinter	645.00	529.00
Epson MX-80 (tractor only)	645.00	499.00
Epson MX-80 F/T	745.00	579.00
Epson Graphtrax PROM Set	95.00	85.00
Farallel Board/Cable (graphics)	169.00	149.00
Farallel Board/Cable (non-graphics)	110.00	100.00

Apple dealer agreements now prohibit mail order, so please bring cashier's check, money order or personal check (allow 2 weeks to clear) to our store. Visa/Master Card, add 2%. Insurance, Shipping/Handling, add 2% (\$3.00 minimum). Maryland residents or items picked up at our store, add 5% sales tax. Equipment subject to price change and availability.

د او او هد هد هد هد دو دو مو وه دو هد هد هد هد هد او و



9020-C Woodyard Road Clinton Md Route 5 South from Beltway Right on Woodyard Road (Route 223) 868-0002

apple computer

Authorized Dealer & Service Center

enough to write at half-track intervals. It is my understanding that Gebelli Soft-ware is writing data at half-track inter-vals by trying to position the data on opposite sides of the disk. It appears that many APPLE drives will not be able to read disks using this scheme. If my exper-ience with two different new products on two speed-checked drives is typical, it means that Gebelli is going to get a lot of returns from unhappy purchasers. So goes the saga of the protection debate... the saga of the protection debate ...

#### HOT LINE VOLUNTEERS NEEDED

If you are interested in helping other WAP If you are interested in helping other WAP members with questions they have, read on. We are trying to expand our hot line ser-vice with new software and hardware cover-age. If you feel competent to handle questions about any of the following items, please contact David Morganstein (301) 972-4263 with your phone number and any limitations on the hours you wish to be contacted.

Software.

Data base packages: File Cabinet, Data Factory, DBASE II.

Graphics Packages: Super Hires Graphics, Sub-Logic A2-3D1, HiRes Text, HiRes Graphics.

Communications Packages: Vis Capture, Z-term, ASCII Express. VisiTerm, Data

Basic Compilers: Expediter, TASC, Hayden, SDS.

Hardware.

Super Serial Card, Versacard, CPS Multifunction card.

Printer interfaces: PKASO, Grappler.

If you need help in some other area, let us know and we'll try to connect you with help.

#### **TOPICS & SPEAKERS**

The WAP is in need of meeting topics and volunteer speakers. Several topics which have been suggested are:

Hardware Interfacing (Tom Riley may do this one.)

Copyright Laws Dealing with Software (Ken Hautman may be "convinced" to do this one)

Memory Expansion Boards.

Communications Packages.

Time Share Systems.

What subjects would you like to hear about? If you would like to suggest a topic or speak about one of the above or any other of your choice, please contact the Program Chairmen, Tom Woteki or Ernie Forman, or the President, David Morganstein.

# A PAGE FROM THE STACK by Jill and

Vance Giboney A number of new disks for the library this month. The first addition is:

Volume 114A ADVENTURE - INIT Volume 114B ADVENTURE

This is a text adventure game written in Applesoft. As the introduction states: "Somewhere nearby is a colossal cave, where others have found fortunes in treasure and gold, though it is rumored that some who enter are never seen again. Magic is said to work in the cave." to work in the cave.

To run the adventure, insert Volume 114A and RUN ADVENTURE\*INIT. When the program prompts you to "Insert Text Diskette" insert Volume 114B. Note that BOTH disks are required to run the program.

Also added to the library this month is:

Volume 115 IAC 12/13 MISCELLANEOUS

These two IAC disks have been combined for the WAP library since many of the programs on IAC 13 were contributed from recent WAP disks. The IAC 12 disk includes a set of programs from the Ottawa 6502 User Group. Both games and utilities are included: Cribbage, Concentration, Applesoft List-printer, (Applesoft) Softsymref, etc. From IAC 13 there are a couple of programs from the Apple User Group of Sweden, including a DOS modifier program that allows you to change the DOS error messages and command names. names.

Another IAC disk that we're adding this month is:

Volume 116 IAC 14 MICROMODEM II

D.C. Hayes, Inc. has put their Micromodem II programs into the public domain and donated them to the IAC. The programs are written to work with the Micromodem II, of course, but could be modified for other uses.

And the final disk we're adding this month:

Volume 117 PICTURE PACKER

This features the hi-res picture packing programs from CREATIVE COMPUTING which allow you to conserve disk space when saving hi-res screens. Also included, of course, are a number of graphics screens in a slide show format. æ

Please note that if you contribute a disk with public domain programs on it to the WAP Library, we will give you in exchange a WAP Library disk of your choice.

# SIG-NEWS

SIGAMES is the special interest group of computer hobbyists interested in using their APPLEs for entertainment. They meet immediately following the monthly meeting of Washington Apple P1.

PIG, the Pascal Interest Group, meets on the third Thursday of each month at 7:30 PM at the Uniformed Services University of the Health Sciences, Bldg. A, Room 2054 (2nd floor), on the campus of the National Naval Medical Center at 4301 Jones Bridge Road, Bethesda, MD.

EDSIG - the education special interest group - now meets on Tuesdays. Since the last issue of the magazine, EDSIG has met twice, and the next meeting will be on Tuesday, June 8th, at 7:30 PM in Lecture Room A, Building A, USUHS. For details of this and other meetings, see the EDSIG page in this issue.

ASMSIG meets immediately after the regular Washington Apple Pi meeting.

For details of the APPLE /// SIG see their news elsewhere in this issue.

NEWSIG will meet just after the regular Washington Apple Pi meeting. We will answer questions and try to help new owners get their systems up and running. We will also explain how our club operates.

The following members have agreed to answer questions over the phone when someone gets stuck and needs help between meetings:

Bob Chesley	560-0120
Paul Hoffman	831-7433
Sarah Lavilla	926-6355
Boris Levine	22 <b>9-</b> 5730
John H. Smith	439-4388
Steve Sondag	281-5392

đ



# EDSIG NEWS

EDSIG Calendar

Tuesday, June 8th at 7.30 p.m.

An Apple in the Lion's Den

Can an Apple survive in a classroom?

Jim Bruno of RAC has worked with several projects that involved placing Apples in high-risk situations. He will talk about "Battleproofing Apples".

Ros Stern will talk about programs for the classroom, with examples taken from the WAP disks.

Tuesday, July 13th at 7.30 p.m.

Language Arts on the Apple.

Demonstration of a new and exciting language arts package developed by two of our members - Karen Berlin andd Mary Brown. The package is for elementary school pupils, and can be used by students, teachers or parents with no previous experience on a computer.

Meeting Reports

Saturday, April 24th

LOGO is here.

It isn't every day that a new language is introduced for the Apple, so perhaps it was no surprise that Lecture Room A was packed on April 24th for EDSIG's premiere of LOGO. It was not the first time that EDSIG had talked about this exciting new language -Brian McLoughlin gave us an entertaining and most informative briefing as long ago as last summer - but it was the first time that we had a system up and running. Indeed, Nancy Strange had rustled up no fewer than three implementations, and we had a chance to see them and compare them.

Anybody who has tried to teach BASIC knows how the trainee is all too soon producing impenetrable code, with GOTO's everywhere, understandable only to himself, and almost impossible to debug. A working LOGO program looks simple, is simple, and is easy for the outsider to understand.

It is particularly easy to "get started". Booting up produces a blank screen with a small triangle - the "turtle". LOGO was originally designed to control a small robot - the turtle - which would trundle round the floor drawing designs on large pieces of paper. Just as the Apple key marked "BELL" reminds you of when all computers were teletypes, so commands like "PENUP" remind you of LOGO's origins. The command FORWARD 10 will move the screen turtle up the screen, leaving a trail behind it. RIGHT 90 will turn it clockwise 90 degrees, and it always goes in the direction it is facing.

Commands can be put together to make a "procedure"

TO SIDE FORWARD 10 RIGHT 90 END

So to get a square, you just do four sides.

TO SQUARE SIDE SIDE SIDE SIDE END

Type SQUARE and the screen turtle draws a square. How many commands do you need to do that in BASIC?

Procedures can call themselves, and dazz ling patterns are possible based on very simple ideas. Procedures can be saved as files and called upon when required, by themselves or as parts of other procedures, without having to type them in again.

The whole idea is that children work these procedures out for themselves with the minimum of help, learning logic and a lot of mathematics in the process. Perhaps even more important, they learn a problem solving technique - try it out, look for the problems, correct, and try again.

Each of the three implementations - Krell, Terrapin, and Apple were easily initiated and running. The most difficult part of the operation was installing the extra memory cards in the Apples. At least one Apple owner was seen to blanch as a RAM was dug out of its bank to make room for the card connector.

Each of the LOGO's showed the dazzling graphics capabilities of LOGO - the speed with which the turtle dashed about the screen was impressive even to the machine language aficionados.

There was a world of difference in the documentation for the three LOGO's available. The very first thing to strike you on reading Krell's documentation is "this program still contains some bugs". Terrapin's / documentation is also unimpressive. Apple has produced very appealing booklets to what has been their standard format ever since the last Red Book went into retirement.

# **STOP** PLAYING GAMES WITH YOUR RESOURCES!

Was financial management one of your justifications for purchasing an APPLE<sup>°</sup> computer?

Are you really managing your finances or just using an expensive calculator to help balance your checkbook(s)?

It takes a double entry system to do the job right. Why?

Less than half the financial transactions necessary to adequately manage your resources and plan your tax strategy can be accomodated with single entry systems.

How can you use a double entry system without a refresher course in accounting?

You can't, if you use software that simply automates the way people do things by hand, ... but, with The ACCOUNTANT, by Decision Support Software, the power of your computer is harnessed to offer you the advantages of an automated double entry system even if you don't know a debit from a credit!


#### 'BEST PACKAGE EVALUATED'

"For the home user (and perhaps in some less complex small business), the best package we evaluated was the Accountant by Decision Support Software."

- Mind Your Business Dept., Softalk, Jan. 82

Our users are equally impressed:

"The ACCOUNTANT is not only very sophisticated and full of surprising features, such as automatic transactions and linkages to VisiCalc", but is very easy to use".



The ACCOUNTANT includes these user oriented features:

- Menu driven operations
- Comprehensive prompting
- User defined account names
- User defined code names
- Reference to accounts and codes by name or number
- Ability to cancel operations or queries when desired
- Ad hoc queries

# The ACCOUNTANT Finance Data Base System

The ACCOUNTANT is a decision support tool that provides an individual or business with timely, accurate data to plan, monitor and control their finances. The detailed records contained in The ACCOUNTANT's data base will enable you to itemize each and every legitimate tax deduction. DBCALC, a VisiCalc<sup>\*</sup> interface, retrieves data from The ACCOUNTANT's data base and creates a VisiCalc<sup>\*</sup> file of actual and projected financial data which can be used for financial simulations and tax computations.

DBCALC (with 1040 model included) requires VisiCalc<sup>\*</sup>.....\$20

Find out why APPLE<sup>™</sup> owners are switching to The ACCOUNTANT. Order from your APPLE<sup>™</sup> dealer or call DSS at (800) 368-2022 (in VA (703) 241-8316).

#### Decision Support Software 1438 Ironwood Drive McLean, VA 22101

APPLE " is a trademark of APPLE Computer Inc., Cupertino, CA. VisiCalc " is a trademark of Personal Software Inc., Sunnyvale, CA. Use your Visa or Mastercard. Include S3.00 shipping and handling. VA residents add 4%

Programming 6502 Assembly Language is no longer frightening or a monster problem. Because Randy Hyde has written *the* book that's *easy* to understand, *easy* to follow. It turns assembly language into the 'friendly language'. For anyone. For the average Apple II owner and the newest beginner.

Let Mr. Hyde get you started immediately, with string and math operations. See how to convert BASIC programs so they run up to 100 times faster! Discover Sweet-16, the 'hidden' 16-bit pseudo computer inside your Apple. Enjoy using your Apple to the maximum by following the stepby-step, practical examples. . .which turn you into a programmer in the blink of a chapter.

# thanks to Mr. Hyde

\$19.95 per easy-reading copy at computer stores everywhere, or from:

DATAMOST 19273 Kenya St. Northridge, CA 91326 (213) 366-7160

VISA/MASTERCHARGE accepted. \$1.00 shipping/handling charge. (California residents add 6% fax)

There's no Dr. Jekyll in Apple II\* programming...

\*Apple II is a trademark of Apple Computer. Inc.

Krell has an attractive disk called "Alice in Logoland" to introduce LOGO procedures.

Krell and Terrapin use binary files to store procedures. Apple LOGO uses text files for its procedures, so we already have two incompatible LOGO systems for the Apple.

Whisper it ever so quietly, but it just could be that if your main interest is LOGO, then you have the wrong computer. At the moment Texas Instruments' implementation of LOGO looks more capable. It can define "sprites" - little graphic characters that will "keep going until told to stop" - and has many more colors. We are promised lots of developments for Apple Logo, but there are dark rumors that these will need hardware mods - such as a new graphics card for around \$500. Since the limitations of the current Apple graphics appear to be the principle problem, we might expect the Atari Logo, which is being developed, to be even better than the TI version. Will members who change sides please leave their Apples with EDSIG on their way out.

The acid test of LOGO will be - what happens in the home or the classroom? Educational technologists are only too aware of the "Hawthorne Effect" - every educational innovation "works" while it is new and exciting, and while there are lots of experts around to stamp out the bugs. The long term reality can be very different remember the grand hopes for "new math"?. LOGO has emerged into the cold world, and "ordinary" people are buying it and taking it home. The jury will not be out for much longer.

Tuesday, May 11th at 7.30 p.m.

#### Videodiscs and Apples.

Col. Richard Hodder of USUHS demonstrated a professional videodisc player connected to an Apple. Each disc holds 54,000 TV frames. Each of these frames is identified by two hex bytes, and the player can find any one within 2 sec. The player sometimes is in error by one frame, so some users record each frame twice. The computer hardware requirements are not exotic - Col. Hodder uses a standard Apple Communications Card, connected to the videodisc unit by a RS-232 interface. He has written driver programs in Pascal, Pilot, and Basic. The only problem that arose was that the Apple thinks faster than the videodisc, so a delay loop was necessary to avoid the videodisc getting confused by commands arriving less than a second apart.

The simplicity of the connection makes all sorts of applications possible. Multiple choice testing is easy to set up, and the enormous capacity for separate still images makes it a powerful medium for "library" use. Col. Hodder demonstrated the use of a videodisc to hold and access large numbers of radiograms ("54,000 pictures on one disc is a big jump from a Kodak Carousel holding 40 slides"), and showed remarkable picture quality. He is investigating the development of such discs not only for teaching but also for diagnostic work.

Continuing our program of having members demonstrate educational programs they have used, Janet Graeber of Stone Ridge School showed five programs.

#### 

*			*
*	Title:	Moptown	*
	Subject Area:	Distinctions	*
*	Objectives:	Conceptual skills	*
*	Intended Age Group	:3-6 vears	*
*	Intended Age Group Usefulness (1-10)	7	*
*	Produced by:	Advanced Learning	*
*		Technology	*
*	Marketed by:	Apple Special	*
*		Delivery	*
*	Price:	\$50	*
*	Requirements:	Åpplesoft ROM	*
*	1	DOS 3.3	*
*		Color Monitor	*
**	*****************	*********************	**

Demons and treasure chests in education! "Magic Spells" contains eleven lists of commonly misspelled words, with the option to add others. When you work out how to "unscramble" a word, you are "given a chest of gold". Get it wrong, and a demon will take some of the gold away.

*1	*******	******	×
*		3	*
*	Title:	Magic Spells	*
*	Subject Area:	Spelling	*
*	Objectives:	Player attempts to 3	*
*	00 Jeel 1460 .	Player attempts to spell correctly,	*
*		working with	*
*		scrambled version	*
*			*
*	Intended Age Group		*
*	incended age broup	(easier word lists 3	*
*			*
*	Usefulness (1-10)	9 sectored	*
*	Produced by:		*
*	rioudced by:		*
*	Marketed by:	Apple Special	*
*	markeeed by.	Delivery	*
*	Price:	\$50	*
*	Requirements:	Applesoft ROM	*
*		DOS 3.3	*
*			*
*1	******	*******	*
*1	*********************	******************	
*			*
*	Title:	Coulle alle Aue	*
*	Subject Area:	Dasic MITCHMECIC	*
*	Objectives:	number recogniterons	*
*		councing, addictone	*
*	Intended Age Group:	K & lst grade	*
*	Usefulness (1-10)	/	*
*	Made by:	Eausore	* *
*	Price:	320	* *
*	Requirements:	ADDIESOIL KON	★ ★
*		DOS 3.3 ********************	
**	~~~~ <del>~~~~~~~~~~~~~~~~~~~~~~~~~~~~~~~~~</del>		<b>n</b>

contd.

# Combine your apple computer with the new Smith-Corona® TP-1 letter quality electronic text printer for start-to-finish quality. •daisy wheel allows font changes •microprocessor electronics •serial or parallel interface •simple, reliable mechanism •print speed: 12 CPS •character set: 128 ASCII, 88 printable


•character spacing (pitch) 10 CPI or 12 CPI

# Price Breakthrough \$895 = letter quality printing

# SEEING IS BELIEVING



APPLE NATIONAL ACCOUNT DEALER 5700-J Sunnyside Avenue Beltsville, MD 20705 345-1123



7 computer

****	*****
*	*
* Title:	Alphabet/ * Guess the Number *
*	Guess the Number *
* Subject Area:	Basic skills *
* Subject Area: * Objectives:	Number and Letter *
*	Recognition *
* Intended Age Group	:Kindergarten *
* Intended Age Group * Usefulness (1-10)	7 *
* Produced by:	Édusoft *
* Price:	\$20 *
* Requirements:	Applesoft ROM *
*	DOS 3.3 *
*****	*****

Other News:

The EDSIG group purchase of LOGO is well under way, and has eleven buyers already. If you are interested, call Nancy Strange at 691-1619.

Our Workshops and Courses chairman - Dianne Lorenz - presents the following list of upcoming events:

> CLASSES \* SUMMER CAMPS WORKSHOPS \* CONFERENCES

Several Apple Pi members have brought the following listings to the attention of EDSIG. If you become aware of an interesting class, conference, or workshop, please call Dianne Lorenz at 530-7881.

\* Additional Classes and Updates \*

- Electronic Learning Facilitators' classes in Basic and Logo will be held at Town and Country Day School in Bethesda, not at Bethesda Elementary as formerly reported. Call Mrs. Carolyn Adler for information at 530-3299.
- Stone Ridge School A wide range of classes for teachers including programming in Basic and Logo, computer literacy, and administrative planning workshops. Basic programming for elementary, junior and senior high students. Call 258-5150.
- 3. Prodigy Summer MIT Logo for children ages 3 and up. Two hours a day from June 21st to July 16th. \$290. Taught by Prof. Betty Sims, University of Maryland, at Bartholomew's School, 6900 River Road, Bethesda. Call Janine Eisold at 279-0963.
- Landon School for Boys Introduction to computers for grades 9-12. Intermediate programming for grades 7 and 8. 6101 Wilson Lane, Bethesda. Call Kathy Driscoll at 320-3200.

\* More Summer Camps \*

- 1. Mountainside Computer Camp 2 week sessions for children ages 9-18 at Hood College (301) 695-8844 222Thomas Street Frederick, MD 21701
- Duke University Computer Camp 107 Bivens Duke University Durham, NC 27708 (919) 684-6259

- 3. Lawrence W. Menapause Summer Science Program. Two week sessions for children ages 10-17. (914) 471-3240. Marist College Poughkeepsie, NY 12601
- 4. Cedars Camp. Two week sessions for Christian Science families. (314) 821-6622. The Cedars 1009 Dovergate Street St. Louis, Missouri 63122
- 5. MBC Co-Ed Computer Camps. Computers plus recreation and sports - advanced classes available. (703) 885-0811. Mary Baldwin College Staunton, VA 24401

\* Summer/Fall Conferences \*

- National Educational Computing Conference NECC-82 objectives are listed as follows. (1) to present in one forum major work regarding computers in instruction; (2) to promote interaction among individuals at all levels in the various aspects of computer uses in education; (3) to develop and coordinate the various professional groups involved with computer uses in instruction; and (4) to produce a proceedings documenting the status of computers in education.
  - Contact: Michael Staman NECC-82 General Chairman University of Missouri-Columbia Columbia, Missouri 65211 (314) 882-8205

Conference dates: June 27-30, Kansas City, Missouri.

The Computer Extension of the Human Mind

 Current developments and future trends.

Contact: Ms. Jude Ridge College of Eduction University of Oregon Eugene, OR 97403-1215 (503) 686-3405

Conference dates: July 21-23.

- North American Simulation and Gaming Annual Conference - Weekend minicourse on 'Microcomputers in Gaming'.
  - Contact: Frederick L. Goodman University of Michigan 4122 School of Education Bldg. Ann Arbor, Michigan 48109

Conference dates: October 14-17.

If you are still without summer computer plans, see the May-June issue of ELECTRONIC LEARNING for an article entitled "Summer Computing: What You Can Learn - Fifty Camps and Courses to Help Satisfy Your Electronic Yearning".

\*Have a happy summer!\*

¢

# APPLE /// SIG NEWS by Ronald L. Askew

The third meeting of the APPLE /// SIG was held on Thursday, April 15, at the Walter Reed Army Medical Center, Building 40, Room 404 at 7:30 PM. The meeting was hosted by Dr. Richard N. Miller and chaired by its Pro Temp Chairman, Charles N. Dow. Eleven of the twenty members on the rolls were present.

The next meeting was scheduled for Thursday, May 13 at the Universal Computers, 1710 Fern Street, Alexandria, VA at 7:30 PM. The program was arranged by Joe Abate of Universal Computers and featured an APPLE R-2 representative.

The established meeting schedule is the second Thursday of the month at 7:30 PM and will alternate between the Walter Reed Medical Center and Universal Computers until further notices.

Michael Konvalinka, the APPLE /// SIG librarian, has collected virtually every important article, ad and publication referencing the APPLE /// and relevant hardware and software. He promises that as soon as PFS is up and running, a library catalog will be published and distributed to members.

It was recognized that the members of the APPLE /// SIG should accept responsibility for the contribution of articles about the APPLE /// and of interest to APPLE /// owners, as well as informal reports on the APPLE /// SIG meetings. Ronald L. Askew has volunteered to make the APPLE /// contribution to the WAP SIGNEWS column. The future will tell who the article contributors will be.

William Hershey, General Engineer, of Sverdrup & Parcel and Associates, made the program presentation. He shared with the group a unique and creative approach without using any programming language, but using VisiCalc, the APPLE /// Pascal Editor, Script ///, and Access /// to solve a complex, multi-phase engineering problem. The presentation was brilliant, replete with a scale model, briefing charts and tips on the use and peculiarities of the software used. Bill has graciously consented to produce a summary write-up of his work as a contributed article to WAP. The APPLE /// members appreciated and were greatly enriched by the experience. Thank you, Bill.

The presentation was followed by a Q & A session focused on hardware compatible with the APPLE ///, especially printers.

The character and the content of future meetings were discussed. The consensus was that the meetings give an even-handed coverage to languages and programming on the APPLE ///, hands-on use of APPLE /// software, and the open Q & A session that everyone seemed to enjoy so much. The group also approved by consensus that we share information gained by members through publications, and user applications and experiences with all aspect of APPLE /// ownership and use.

After the hard-talk, conversation drifted to general impressions of area computer stores and group purchases. It was agreed that all new software and hardware releases will be evaluated collectively and after an assessment we would determine the interest in a group buy, the mechanics of which are to be determined at a later date.

Members repeatedly claimed to have much to learn about the APPLE /// and its uses. The conduct and character of the group will be focused to that end.

And a final note: Charlie Dow has done such a good job so far in maintaining the focus of the group,, it is quite possible that he will break all records in terms of tenure of pro temp chairmen, in spite of the prospect of the members having to hear the monthly speech emphasizing the 'Pro Temp'.

#### STOCK MARKET AND STOCK OPTION PROGRAMS

#### ★ ★ ★ Stock Market Utility Programs ★ ★ ★

Provides a complete data base management system for creating and modifying individual stock data files and a graphical evaluation of comparative stock performance.

Five programs provide for entry and storage of stock data, data correction, autoscaling Hi-Res graphical display of performance, and building historical data files electronically from downloaded MicroQuote data. \$80.

#### ★ ★ ★ Electronic Stock Package ★ ★ ★

A complete system including a password for accessing, retrieving, storing, and updating individual stock data files electronically using the Dow Jones Stock Quote Reporter. \$120. (An extra option allows the use of the CCS clock card for automatic data access.)

#### ★ ★ ★ Stock Option Analysis Program ★ ★ ★

Uses the Black-Scholes model to calculate the fair price of options and then calculates the expected profit or loss from any trade or spread involving up to three classes (e.g. horizontal spreads, vertical spreads, straddles, butterfly spread, etc.) of options on any one underlying stock for any time until the option expires. Supports user definable commission schedules, printer, hard copy graphics, and one or two disk drives. \$250. Manual (alone) \$25.

# H & H SCIENTIFIC

Specializing in Investment Software 13507 Pendleton Street Fort Washington, MD 20744 Tel. (301) 292-3100



VISA

# THE 1982 BOSTON APPLEFEST by David Morganstein

(or "I Saved So Much Money, I'm Broke...")

When Bernie & Gena Urban invited me to share the nine-hour commute to the Boston Applefest, I was at first hesitant. I had never been to a large show before; my only experience with shows was limited to the D.C. Armory which had very little to offer. But I needed a little vacation, and I thought it would be an interesting adventure.

Can you imagine a football field filled with Apple products and enthusiasts? The rows of exhibitors seemed to go on forever!!! The most overwhelming thing of it all was that it all began in a garage just five short years ago...

Both Steve Jobs and Steve Wozniak were on hand for a talk on Saturday afternoon. S. J. took our breath away when he began a sentence, "I'd like to announce a new computer product. Apple will be selling a new 17-bit micro; we decided to leap-frog the competition..." The laughter at the joke was mixed with sighs of disappointment. Many enthusiasts have been awaiting two new product announcements and had hoped the Boston show would unveil them. (Current rumors are: 1) The Super II, a lowprice, perhaps \$750, replacement for the APPLE II maintaining total compatability but using new lower-power, more compact chips like eight 64 X l bit memory chips to give a full 64K, and 2) The Lisa, a 68000 desk-top machine with built-in 5 megabyte Winchester hard disk.)

The Boston show was the site for the annual IAC meeting and some very exciting news for the WAP was the election of Bernie Urban as the Chairman of the IAC Exec Board. My congratulations go out to him with best wishes for a challenging year ahead...most of us who work with him know how important the IAC has been to him, and see his election as a good sign for the future growth and maturity of the IAC.

I can't say that I found a lot of exciting new products at the fair. Perhaps the most interesting was an Apple clone called the Basis 108. This made-in-Europe machine contains a 6502 and a Z80 chip standard, has a full ASCII keyboard with upper lower case and 15 programmable keys, and comes standard with 64K of memory. A disadvantage is that in order to use color you need a very expensive RGB monitor. The Basis lists for \$1995 (The company did not make the terrible mistake of another company which duplicated the Apple's ROM monitor software thereby leaving itself open to legal action...)

Perhaps what appealed to me most were the people I met at the fair. People I had read about through their articles or whose products I have purchased. People like Val Golding of Call-A.P.P.L.E., Bob Sander-Cederlof author of the S.C.Assembler (the second commercial assembler for the Apple), Roger Keating author of several marvelous war-game simulations, Dave Hayden whose "Legend"ary company is mind-expanding the Apple's memory, and Dave Alpert whose company sells the well-known (perhaps infamous) "Locksmith" as well as several other valuable APPLE products. We have all been bitten by the same bug. The only difference is that they have chosen to hitch their business futures to what most of us use as a hobby.

There is, I think, something very exciting and attractive about the notion of starting your own small business and the possibility of seeing it grow and succeed because of your hard work and creativity. Maybe that's why the entrance of the "other" personal computer from the giant bothers me. Apple was started by a couple of relative youngsters with a good idea and a lot of work. It feels as though they earned their success. It's easy to send well wishes to the dozens of small businesses represented at the fair, businesses that didn't even exist five years ago. They represent a vitality we want to see succeed.

# WAP HOTLINE

Have a problem? The following club members have agreed to help. PLEASE, respect all telephone restrictions, where listed, and no calls after 10:00 PM.

General	Robert Fretwell Dave Harvey Robert Martin	971-2621 527-2704 498-6074
		470 0074
Operating System APPLE DOS	Richard Untied	241-8678
СР/М	(weekends or Robert Fretwell	971-2621
Languages (A=App P=Pag	plesoft, I=Integer scal, M=Machine)	•
A A,I A,I,P,M A,I,M P	Peter Combes Jeff Dillon Mark Pankin Bill Schultheis	871-1455 422-6458 370-9219 538-4575
A,I,M P	(except Tue. Richard Untied Robert Fretwell	241-8678 971-2621
DB Master	Dave Einhorn	593-8420
Printers General MX-80 Silentype IDS 460	Walt Francis Jeff Dillon Bruce Field Jeff Stetekluh	966-5742 422-6458 340-7038 521-4882
Word Processors Apple Writer Letter Perfect Superscribe II Supertext WordStar	Bruce Field Bill Schultheis	966-5742 340-7038 538-4575 871-1455 229-2288 422-8926

contd. on page 21 WASHINGTON APPLE PI

# MINUTES

#### EXECUTIVE BOARD MEETING

Washington Apple Pi Board met on April 12, 1982 at 7:30 PM at the Urbans. President Morganstein presided with 19 people present.

A motion carried that the club purchase from the present SYSOP the APPLE II ABBS system for \$2000. Commercial sales, displays, or ads will not be permitted at our club meetings, but a faire at a different place may be considered. Election plans were discussed and the report of the nominating committee accepted. An amendment to the Bylaws is recommended that adds the Past President, the Editor, and the Librarian to the Board. Jim Burger as our General Counsel suggested that the club incorporate and get our nonprofit status cleared up. Commercial copying of club disks for library distribution will be tested. The May general meeting will be May 29. A forwarding phone has been installed for group purchases. The Board recommends to the club that growth be encouraged and that steps be taken to put us on a more business-like footing. The Editor needs photocopy service.

The meeting was adjourned at 10:15 PM.

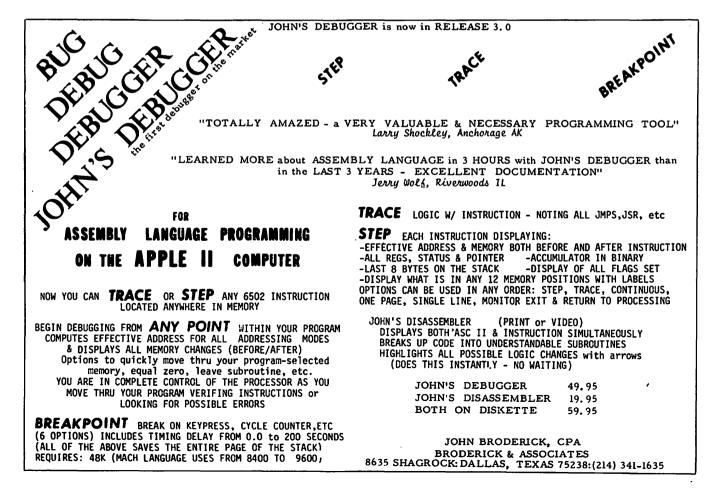
#### SPECIAL MEETING

A special meeting of Washington Apple Pi was held on April 17, 1982 at USUHS at 10 AM. President Morganstein presided with about 60 people present. The purpose was to discuss the future direction of the club and how to manage growth; unless changes are made our volunteer system may collapse. Limiting growth and splitting the club were discussed but the general feeling was that we encourage growth, investigate getting an office and paid help, and raise dues together with a fee for new memberships.

#### GENERAL MONTHLY MEETING

Washington Apple Pi met on April 24, 1982 at USUHS at 10 AM. President Morganstein presided with about 320 people present. Items covered included: next club meeting on May 29; ideas for future presentations and tutorials; microcomputer summer camps; possibility of a faire; amendments to be presented for final vote at May meeting regarding increase in number of Membersat-Large to 6, increase election process to 2 months, change Constitution wording to satisfy IRS concerns, make the Past President, Editor and Librarian voting Board members; nominations were presented and opened to the floor.

A presentation on telecommunications with the APPLE was presented by John Moon and Ben Acton.



# COMMUNICATION WITH THE APPLE I

Receiving and transmitting data with your APPLE II is a very useful function. It is often overlooked or viewed as over complicated by many personal computer owners. This article was inspired by the presentation on Telecommunications at the April meeting of WAP. John Moon discussed the D.C. Hayes Micromodem II and the WAP ABBS (Automatic Bulletin Board System). Ben Acton demonstrated the Novation Apple Cat II modem. Hopefully we can bridge the communication gap between you and your APPLE II.

A very useful aspect of communication is the ability to access large amounts of information on other small and large computers. Several commercial information services such as THE SOURCE, MICRONET, and DOW JONES offer a wide range of online data searching and retrieval. Information is available on almost any topic imaginable. Most services charge an initial startup fee and an hourly rate for connect time. Other facilities such as the WAP ABBS permit private message exchanges between users as well as general announcements.

Communication also gives your APPLE the capability of acting as a standard computer terminal. This can come in really handy on days when you wish to work at home on the office computer. Text and other files can be created using standard APPLE software and later transmitted quickly and easily to other computers without leaving your keyboard.

As with most functions of the computer, there are hardware and software considerations. To communicate with other devices, say another computer, your computer will need a modem, and possibly a serial interface board. A modem (modulator/demodulator) is a device which converts digital signals that your computer understands to analog signals that the telephone system understands. The digital communication done in the computer is done 8 bits (1 character) at a time in parallel fashion. The modem breaks each character into its elementary bits and transmits them one at a time, i.e. in serial fashion. The receiving modem collects the 8 bits and reconstructs them as a character.

Modems like the Micromodem and the Apple Cat II plug directly into a card slot in the APPLE motherboard and require no additional hardware. Other more general purpose modems such as the Bell 103, do not plug directly into the Apple and must be connected through a serial I/O board using standard RS-232 communication protocol.

To connect a modem to the telephone line, there are two categories of devices. Some modems are the direct connect type that use standard modular plugs. Others use an acoustic coupler. These require that the handset of the telephone be placed in a coupler device. The latter kind are usually a little less expensive but can not do auto dialing or auto answer, to be discussed later.

After connecting the modem to the APPLE and the phone line, additional software may be required to properly control the communication link. Some software gives you the ability to store the phone numbers of several computers, select a specific number, dial the number, and configure your system to properly work with that computer.

You may be asking yourself which modem shall I buy. One way to go about selecting one is to find software that fills your needs; then find a modem compatible with that software. For example, if you plan to do a lot of large file transferring from other computers to your Apple (downloading), you must have software which has file transfer protocol. If you're interested in being able to do auto dialing - unattended dialing where your computer dials numbers for you, you need software compatible with your modem. If you are going to use CP/M, Pascal, or APPLE DOS, the communication software must be compatible with that system.

The software you buy should give you the ability to control certain features of the modem such as baud rate, parity, duplex, start and stop bits, and status. These are general terms normally associated with serial communication between most computer devices.

BAUD RATE - describes the speed at which bits are sent and received. These settings are generally 110, 300 or 1200 bits per second. The number of characters per second can be calculated by dividing the baud rate by 10 - considering the 8 bits that make up a character plus one bit for start and one for stop. Most micro-computers are content to run at 300 baud. The greater expense of 1200 baud can be worthwhile if large files must be transferred or applications are highly interactive.

PARITY - describes an error checking procedure. The sender and the receiver agree in advance to always have an even or odd number of 1 bits in each transmitted character, thus, EVEN or ODD parity. The sender sets the 8th bit to comply with the agreed upon format. The receiver confirms that this condition still exists after the 8 bits have been received. In this way the receiver knows if the character is in error and can then request retransmission. Most modems can use odd, even, or no parity. Odd parity is the standard. The software determines if the parity bit will be used for error checking or some other use.

DUPLEX - describes the simultaneous direction of communication. Half duplex is when only one person can send at a time. Full duplex means both modems can send and receive simultaneously. Most modems can

WASHINGTON APPLE PI

run in full duplex mode.

START and STOP BITS - describes extra bits added before and after the regular 8 bits that make up a character. The start bit signals the modem to expect a character. In asynchronous mode, the receiving modem starts its internal clock in time with the sending modem when a start bit is detected. In synchronous mode, the timing bits are not needed. The modems are continuously sending and receiving. Most micromodems work in asynchronous mode.

Modem status are conditions indicated by the modem and used by the software to determine if the communication link is complete. Some of these conditions include carrier detect, ring indicator, and clear to send.

CARRIER DETECT - indicates the modem has properly connected with another modem and is receiving the proper carrier signal.

RING INDICATOR - on a direct connect modem indicates a call is in-coming, i.e. the phone is ringing.

CLEAR TO SEND - indicates to the computer that the modem is ready to send data from the computer to the receiving device.

Other capabilities of a modem include the ability to place a call (originate mode) and the ability to automatically answer a call (answer mode). Auto dial and auto disconnect are features of most direct connect modems, they are not found with the acoustic coupler modems. Dialing mode is another feature to consider. Pulse dialing is fine for most systems, but touch tone is required by some long distance telephone services.

The D.C. Hayes Micromodem II is the most popular modem for the Apple II computer. It plugs directly into a card slot on the motherboard with no serial I/O board required. It connects directly to the telephone system, using a standard modular plug. No acoustic coupler is needed. It can do auto dialing (pulse dialing) and auto answer. It runs at 300 baud, full or half duplex. It has a large amount of APPLE software programs written for it. It is manufactured by D.C. Hayes Co. and sold by many dealers for about \$300.

The Novation Apple Cat II modem is a fairly new product on the market priced slightly higher than the Micromodem. It also plugs directly into the APPLE and needs no additional serial I/O board. It can dial using touch tone or pulse dialing. Full or half duplex along with many other features are user selectable from menu driven software. It can run faster than the Micromodem, at 1200 baud, while using the very popular Bell 212A 1200 baud protocol. The 212 compatibility, however, requires an additional upgrade board which costs as much as the original modem. A very nice feature of the Cat is the built in BSR X-10 controller through which the computer can be made to turn household devices on and off, such as a coffee pot or light. This can be done by means of a phone call from any touch tone phone to the Cat or by a program running in the computer using a real time clock. There is a lot of communication power available through your APPLE. As new ideas, such as on-going conferencing, and services involving data sharing become available, we think you will find that communication can be a very worthwhile tool in your computer workshop. After all, communication is something we humans seem to spend a lot of time doing; the computer is just a new channel.

For further information, refer to MINI-MICRO SYSTEMS, March 1982, or MICHIGAN APPLE-GRAM, June 1981.

\*\*\*\*\*

NOTICE TO WAP AUTHORS (PAST, PRESENT AND FUTURE)

The editors of Washington Apple Pi gladly accept articles in any format. However, since many of you use word processors on your APPLE, machine readable text is a great help to us. We can accept output from any word processor that produces a text file or a binary file. We use Superscribe II (now called Screen Writer) as the official WAP word processor, and with minor modifications it can accept files from Apple Writer, Apple Pie, Super Text, etc. We can also convert Pascal files to DOS files which can be used. Also, listings of computer programs can be processed and formatted through our system.

We will make every effort to return your disk or give you a blank disk in exchange.

Again, let us emphasize that if you do not have your article in machine readable form, we are still willing to accept it in printed or handwritten copy.

#### \*\*\*\*\*

#### \$\$\$ DISCOUNT PRICES \$\$\$

D.C. Bayes Micromodem II	\$280
NX-80G Epson Printer (Graftrax included)	\$450
MX-100 Epson Printer	\$725
NEC 8023 Printer	\$465
Grappler (Cable included - specify printer)	\$150
Axlon Ramdisk 320K	\$1050
Visicalc 3.3	\$155
Expansion Chassis Hountain Hardware	\$600
Nu-Nath (Native Apple - not 160)	\$200
Andek NGB Color Monitor	\$750
Andek 928 DVVDOARD	\$160
MEC 7710 Spinwriter (RS 232)	\$2350
PRISM 80 (Graphics, Sheet feed, Sprint mode)	\$1100
(above plus Color)	\$1400
PRISM 132 (Graph, Sheet feed, Sprint, Color)	\$1550
Stock Option Analysis Program	\$250

#### CALL FOR QUOTES FOR ITEMS NOT LISTED

VISAMC, money order, certified check
 Prices subject to change without notice

No extra charge for VISA/MC
 Shipping and handling 2% (\$5 minimum)

All terms subject to availability

Maryland residents add 5% tax

# RAMADA COMPUTER PRODUCTS

13507 Pendleton Street Fort Washington, Maryland 20744 Telephone: (301) 292-3100



# THE FUTURE OF WASHINGTON APPLE PI by Walton Francis

During the next several meetings club members will be debating and voting on several propositions of great importance to the club. This article is written to provide my suggestions as to the services that Washington Apple Pi should provide in the future.

At present, the club provides over a half dozen major services to us members. First, second, and third, it provides a series of services including lectures, question and answer sessions, and meeting facilities for special interest groups through monthly meetings. Fourth, it arranges for creation of "library" disks of games, utilities, and educational programs for members. Fifth, it arranges for group purchases of selected equipment at substantial discounts. Sixth, it publishes our magazine with its wealth of information on everything under the sun pertaining to the APPLE. Seventh, it is just beginning to provide actual instruction in APPLE related subjects. Lastly, it provides us an informal support network, both practical and friendly, for meeting and talking to each other (I haven't yet heard of any marriages of WAP members, but know of lots of friendships begun through the club).

The club does this through a budget which is rapidly approaching thirty thousand cash dollars in membership dues alone, and has probably passed the six figure mark counting the value of volunteer time. For example, if the average time investment per page of article is three hours, then 30 pages times 12 issues times \$15 per hour means that uncompensated time invested in WAP articles alone is over \$15,000 per year. And editorial, distribution, and management time undoubtedly raise that figure to somewhere near \$25,000, about the cash outlay needed to print the magazine.

All of which is a roundabout way of saying that we get an awful lot of services for a minuscule cash outlay in relation either to value received or our investment in our APPLEs.

But we are not getting nearly enough! What we get now was appropriate to the club of the long ago times in 1980, when there were several hundred members. But sometime soon we will get our two thousandth member. We are no longer a small band of enthusiast pioneers, but a large organization. You know well enough the costs of size, such as the inability to know by name more than a fraction of the 500 or more members who now attend monthly meetings, and the mob scenes at library disk lines. But size brings benefits as well, not least of which are economies of scale and a membership base large enough to support more services. Which brings me to my specific suggestions for future directions.

There are no fewer than a dozen magazines of importance to APPLE owners, and dozens

of books as well. The latest issues of many but not all of these can be found in the racks of almost any computer store (I would bet that most members have never even seen a copy of PEELINGS II, which is by a wide margin the best source of software reviews for the APPLE). This is all very well if everything worth reading is in the latest issue of CREATIVE COMPUTING or NIBBLE--but of course it isn't. Bernie Urban recently reviewed a new book called THE INDEX, which contains references to over 12,000 personal computer articles. I spend hundreds of dollars a year on magazines, and I doubt that I am much more compulsive than average when I see a particular article I want to read. The solution is simple--it's called a library. And all that is needed is for the club to sponsor a facility where members can come and use a serious collection of computer publications (one approach, if we didn't need an office for other reasons, would be to designate one of the local public libraries for this purpose). Not only would a library be of inestimable value to many members in their pursuit of APPLE related information, it would provide a genuine cash saving for all of us who could drop some of our own purchases and rely on using the club subscriptions, and a tax deduction for those of us who have a few hundred back issues we would be willing to donate. Such a facility would be a luxury for a small club, but for WAP the cost per member would be dimes per year for subscriptions and at most a dollar or two per year including a pro rata share of space rental and staff salary.

I have dwelled on the library example at length simply because it illustrates so well the potential benefits of expanded services. Other candidates of mine (I am sure you have your own personal list) include:

• A place to buy library disks. Why should we have to stand in line once a month and lose almost a full hour of meeting time when most disk purchases could be made (and tested!) at a time of our own choosing if the club had an office?

• A way to try software and hardware (much already owned by the club, much more undoubtedly just waiting to be donated by members, and some purchasable at pennies per member) at leisure, without fighting the crowds or enduring the glares of salesmen at local computer stores.

• A place for special interest groups to meet, without having to lug Apples around or do without.

• A regular meeting time and place (every Thursday evening?) for those who can't wait for or simply can't come to Saturday meetings to have a chance to talk to fellow members about their questions and ideas. • A contact person (other than club officers and random volunteers) for those who would like to leave questions or messages for others. Such a person would need to be available at regular hours, at least several days a week, and have some APPLE expertise as well as the ability to call on club members for help--a human ABBS.

This should be enough for the general idea. Most of these ideas have three common threads--they all require a place, a person, and the money to pay for rent and salary. The person is needed not only to run things (answer phones, set up equipment, manage, and the like), but also for simple security--someone has to be there to let members in and keep an eye on things.

Ultimately, it all boils down to paying money to get a clubhouse. Renting an office is easy, provided you have the wherewithal. And money is just what a large organization can provide. Some intensive services, such as tutorials, can and should be paid for by users. But it is not sensible to charge people for services such as spending an hour in the library. At present, members pay in dues about the dollar cost (but not the true cost) of the magazine alone. So my proposition is simple--raise dues by some small but nontrivial amount and use the proceeds to rent an office and pay part time staff (two evenings and two afternoons a week?) to provide new services. Simple arithmetic suggests that an extra \$12 a year times the 2,500 members or so we are likely to have in 1983, together with the modest profits from disk sales, would finance a small but adequate operation. (For example, 16 hours a week at \$20 per hour inclusive of fringe benefits and 200 square feet of space at \$10 a foot would together with supplies, subscriptions, and the like total about \$40,000 a year).

Maybe it would cost a little less (why not count on 3,000 members?), maybe a little more. But anything in that ballpark would be worth far more to me and, I believe, to most members, than a few extra dollars a year. In fact, as suggested above, most members could probably save far more in hard cash than the nominal cost and get improved services to boot. Other members, those who have no need for any extra services, would be free to vote with their feet by dropping out.

I vote for more service from the club. There are other arguments for office space, such as solving the increasingly unwieldy logistical arrangements necessary to provide existing services for an organization which has outgrown the sustainable level of part time volunteer effort (the problem is not getting volunteers, but coordinating them), but these arguments are in my opinion trivial compared to the benefits we should be getting from an organization of our size. Let's take the steps necessary for WAP to grow in service as well as in size, and to put a small club dimension back into our lives.


# **PKASO**



# The master printer interface at a very low cost

For the first time ever a truly affordable Apple interface offers all the most sophisticated text and graphics capabilities on Epson®, Okidata®, Centronics®, and IDS® printers. With the easy to use PKASO Interface, you simply slip it into your Apple Computer,<sup>®</sup> attach the cable to your printer, and enjoy all these features:

• Broadest range of text printing using your software • HiRes graphics with up to 40 creative options • LoRes and HalfTone graphics in 16 levels of gray • SuperRes plotting with up to 2160 x 960 points per page • User created or software defined characters and symbols • Full text and graphics dump of absolutely any screen image.



Gray scale printing

Snapshot screen dump

Apple /// compatibility

At Interactive Structures we've built our reputation on innovation, quality and service, and we're doing it again with the new PKASO series. The PKASO Interface will bring out the best in your Apple Computer, your data printer and your program. It will perform with all popular languages such as BASIC and ASSEMBLER. It will print both text and graphics with PASCAL. And it's the first and only Apple interface to offer all this <u>plus</u> support for the Apple Z-80 CP/M System and for full Apple *III* operation.

Don't settle for less. And don't pay more. Call us now for the name of the PKASO dealer near you.



Interactive Structures. Inc. 112 Bala Avenue P.O. Box A04 Bala Cynwyd, PA 19004 (215) 667-1713

Apple Computer is a registered trade name of Apple Computer in-Lpson is a registered trade name of Lpson America Inc. Okadata is a registered trade name of Okadata Corporation. Centronics is a reciptered trade name of Centronics Data Computer Corporation IDS is a registered trade name of Integral Data Systems. Inc

# Q&A by Bruce F. Field

Well, we seem to be getting some questions for our column. I have to apologize for the delay in answering some of these, but it depends on how they arrive with respect to the newsletter schedule. Keep them coming, folks.

- Q. I recently started to have problems loading files from one of my 2 disk drives. I was told by my local Apple repair shop that the problem might be caused by the fact that the early disk drives were adjusted for DOS 3.2 and that the more stringent requirements for DOS 3.3 required fine tuning of R21 in the drive, and a mod has been recommended by Apple.
- A. True. The read amplifier in early drives may not have enough sensitivity to reliably operate with DOS 3.3. Apple has released a DOS 3.3 Upgrade Kit to dealers which adds a potentiometer to the read amplifier. If you think this is your problem take your drive to your dealer and he will perform the upgrade at no charge to you (Apple picks up the tab).
- Q. What disks for checking the operation of the Apple and DOS are available besides simple memory checks?
- A. WAP Library disk #1 contains a couple of diagnostic tests. DISC SPEED TEST allows you to adjust the speed of your drive and there are a couple of memory tests. Apple dealers have a Dealer diagnostic diskette that checks the Read-Only-Memory and a few of the standard Apple peripherals. Also I have seen advertised a diagnostic package called "The Brain Surgeon" sold by Nikrom Technical Products, 25 Prospect Street, Leominster, MA 01453. This package sells for \$45 and appears to do much the same thing as the Dealer diagnostic diskette. It was recently advertised in NIBBLE.
- Q. How do I know whether it is a disk or disk drive that needs cleaning?
- A. IF anything needs cleaning it is the disk drive. Disks (or more properly diskettes) should NEVER be cleaned, touched, folded, spindled, mutilated... sorry, got carried away! Using Library disk #1 (see question above) you can check to make sure your disk drive speed is within tolerance. In general, if you can read diskettes written with your drive but have trouble reading diskettes written on another system it's a good chance that disk speed is the problem. If you have trouble reading anything it may be time to clean the disk drive head. There are several commercial head cleaning packages available. There has

been some controversy as to whether they are too abrasive and will unecessarily wear the head. I have no information about this, but I feel that if cleaning is done only occasionally there should be no problem. My personal solution is to dismantle my drives about every 6 months and carefully clean the head with a cotton swab and isopropyl alcohol. Keeping your diskettes clean and dust free is probably the best way to eliminate disk I/O errors.

- Q. How do I get a screen echo for my Game I/O printer driver - for example see BIG MAC from Call-A.P.P.L.E.
- A. Actually you already have the answer, but are just a bit confused. The program I think you are referring to is the Game Paddle Printer Driver program that appeared in the February 1982 issue of Call-A.P.P.L.E. This program is written expressly for IDS 440 and IDS 225 printers, but can be used with most any serial input TTL compatible printer. This program allows you to have program listings simultaneously displayed on the screen and printed on the printer without restricting the printer output to 40 columns. To do this follow the instructions with the article to POKE the desired values into the specified locations. For example:

POKE 970,80 POKE 971,255 POKE 972,0 POKE 33,33	for 80 column listing for a Basic-like listing
POKE 972.0	to turn video on
POKE 33.33	to disable linefeed
	generation by BASIC

BIG MAC is an assembler program that was used to assemble the Game Paddle Printer Driver and the Printer Driver can be used to print out listings from BIG MAC.

- Q. How do I fix IMPROVED CATALOG from WAP #1 (DOS 3.2) to run the whole catalog on DOS 3.3 where MUFFINed. It now only returns blanks or the last section of a long catalog.
- A. It's already been done for you and is available on WAP Disk #100. In most cases when converting from DOS 3.2 to DOS 3.3 everything works fine. Exceptions are when the program does not go through the DOS file manager (as it does with LOAD, SAVE, OPEN, READ, WRITE, etc.) but instead reads the disk directly through the Read-Write-Track-Sector (RWTS) subroutine. This is what IM-PROVED CATALOG does. It is not always safe to generalize but in most cases the program can be made to work by changing all references from 13 sectors to 16 sectors.

Q. With Visicalc, is there any way to contd.

obtain a hardcopy of the expressions that make up a particular entry and all the entries? Using "/P" we can print results from evaluations of these expressions but I would like to print the expressions also.

- A. There is a standard command on the 16 sector version of Visicalc to do this, it is "/SS". If you have the earlier 13 sector version there are several utilities available to do this. One is Visilist from Computer Station, 11610 Page Service Dr., St. Louis, MO 63141.
- Q. Last year I bought an EPSON MX-70 for my Apple II+. The dealer also sold me the "standard" EPSON Apple Parallel interface and cable. However, the interface and cable only send 7 bits to the printer, not 8. The graphics mode of the printer uses all 8 bits. Why do they sell an interface kit with the high order bit dropped out? Did I get cheated? Do others have this setup? Must it be replaced before I use a commercial hi-res screen dump routine?
- A. Be assured that you are not alone with this interface. The problem is a slight incompatibility in the ASCII code generated by the Apple and that used by the printer. With 8 bits, 256 "things" can be represented, the EPSON printer is designed with items 0-127 to be the 128 standard ASCII characters and items 128-255 to be chunky block graphics characters. Apple on the other hand outputs its ASCII characters with numbers 128-255 (i.e. the high bit is set). To get around this problem, the EPSON interface card ignores the 8th bit from the Apple and uses a jumper to ground the line to the printer, permanently enabling the ASCII characters. Unless you are a TRS-80 fanatic you will never miss the block graphics characters. There are several hi-res dump routines available that will work with this interface. One that I know of is Grafpak Zoom +.by Smartware, 2281 Cobble Stone Court, Dayton OH 45431. This was advertised in the January WAP newsletter for \$34.95. A friend has told me it was well worth the money.
- Q. Is there a program (assembly language or tricky BASIC) that will allow one to replace/update the data that is stored in the DATA statements of a program with new data that is calculated in the program or read from a disk file? That is, without having to retype the DATA statements.
- A. There are a couple of ways to do this but the easiest is to use a text file and EXEC it into memory. It works like this. You can use any editor that creates Apple DOS compatible text files to make a text file containing the replacement DATA statements. Type them in just as you normally would for the program, i.e. a line number, the word "DATA", and the data separated by commas. You will need to use the exact same line numbers as the DATA statements already in the program to be updated.

Then either from the keyboard or from the program itself "EXEC" the text file into memory. Ta da! Your program now has the updated DATA statements. Now if you want to get fancier the program can generate it's own text file containing the updated DATA statements (see the Apple DOS manual on how to create text files). Also remember that EXEC files can contain anything you can normally type from the keyboard so it is possible to DELete all the DATA statements already in the program before adding the new ones.

Ed. Note. In submitting questions to the Q&A column, we prefer that they be submitted in writing to the P.O. Box. However, in emergencies you may call (301) 340-7038, Bruce Field.) Hotline contd. from pg. 14 VisiCalc Walt Francis 966-5742 Time-Sharing 299-6810 527-2704 Chuck Reinbrecht Dave Harvey Graphics Bill Schultheis 538-4575 (except Tue., Thurs.) Games Jim Eatherly 232-6046 Mem. Expansion Fred Schulz 223-1397 Other Disk Drives Fred Schulz 223-1397 Modems-Telecom. Ben Acton 428-3605 Pers. Fil. Sys. Ben Ryan 469-6457 Paddles Tom Riley 340-9432 (Evenings)





## SO YOU WANT TO SELL YOUR SOFTWARE by Kenneth J. Hautman, Esq. & James M. Burger, Esq. INTRODUCTION III. THE PUBLISHING AGREEMENT I.

All of us dream about developing a new product, licensing someone else to manu-facture and distribute it, then receiving a payment for each copy sold. That dream, however, has become a reality for the crea-tors of the wide range of computer software needed to meet the seemingly insatiable demand of microcomputer purchasers. This software runs the spectrum from business software (e.g. VisiCalc) to entertainment software (e.g. Snack Attack). Unfortu-nately, many who develop such software are ill-equipped to negotiate an agreement with the companies which do the lion's share of distributing and marketing these products. As a result, many a software author has ended up with a less than favorable deal. This article discusses some of the ways to avoid ending up in that position.

#### **II.** PUBLISHERS

Most software authors exploit their initial products through so-called publishers. These publishers generally market and promote software products on their own. Some-times they make a deal with a particular microcomputer manufacturer. In the latter arrangement, the manufacturer promotes and sells the software in conjunction with promotion and sale of its microcomputer. A publisher generally requires the software author to give it exclusive world-wide rights to the software product in exchange for payments to the author based on sales. The publisher generally retains those rights, at a minimum, for the life of the copyright in the software product (i.e. life of the author plus fifty years). This in effect places the future of the author's product, as well as the author's future income from that product, exclusively in the hands of another. Becoming contract-ually involved with a publisher is much like a marriage. Accordingly, an author should evaluate and choose a publisher, if possible, with the same degree of caution (if not more) as choosing a prospective spouse. mote software products on their own. Somespouse.

Spouse. Several points should be considered: (1) What software is the publisher presently marketing; (2) Does this software compete with or complement the author's software; (3) How is the publisher marketing its present software; (4) How successful has it been with that software; (5) How experienced is the publisher in the com-puter software field; (6) What resources does the publisher have to commit to market software products generally; (7) What is the publisher's level of interest in the author's software; and (8) How long has it generally taken the publisher to get a software product on the market after it has been received by the publisher in a form suitable for reproduction. Finding a willing and able publisher, though, is only the first step. The next step is negotia-ting a publishing agreement.

A publishing agreement (sometimes referred to as a "licensing agreement") is the key document establishing the rights and oblidocument establishing the rights and obli-gations of the software author as well as the publisher. Before you sign such an agreement, it is important that the docu-ment be reviewed and analyzed very care-fully. Such agreements are generally replete with traps for the unwary. In fact, it is likely that the better the answers posed to the eight questions above about the capability of the publisher, the more likely the publishing agreement handed the author will strongly favor the publish-er. If you, as an author, believe that your product has a good potential market it your product has a good potential market it may well be worth an upfront investment in may well be worth an upfront investment in professional advice both before and during negotiations. If the software is a suc-cess, that money could be returned many, many times. One thing you can be sure of, the software publisher will have hired legal counsel to ensure that all of its interests are protected. The major provi-sions that are generally present, or should be present, in a publishing agreement are discussed below. This article, however, is intended as a primer and not a substitute for professional advice governing the specific agreement that may confront the software author. software author.

Given the exclusivity feature of most publishing agreements, a software author must have some assurances that the publisher will make a certain amount of effort to promote the product; and, if the publisher does not make such an effort, the author can cancel the agreement and take the can cancel the agreement and take the product elsewhere. If the agreement is silent on this issue, most courts will imply a provision obligating the publisher to use "best efforts" to market and promote the product. Unfortunately, this "best efforts" requirement is generally satisfied if the publisher makes only minimal "good faith" efforts. Obviously, a software author wants a stronger obligation. author wants a stronger obligation.

One way to do this is to establish minimum sales amounts in the agreement; if the publisher fails to sell those amounts it loses the exclusive right to sell the software and/or the agreement terminates. Obtaining minimum sales amounts is diffi-cult. The next best provision would be a stronger "best efforts" clause holding the publisher to a bigher standard of performpublisher to a higher standard of perform-ance than the ordinarily implied "best efforts" requirement. Finally, the soft-ware author could seek to have some kind of noncompetition clause inserted in the agreement prohibiting the publisher from marketing competing software. Without such a provision, however, the publisher has no obligation to refrain from doing so.

Another crucial provision of any publishing agreement is the one dealing with payments. The payments provision should basically

address four points. First, the amount which the software author will receive for each unit of the product sold by the publisher. If units are "sold" by the publisher to a hardware manufacturer that will be actually marketing and promoting the product for its particular machine, the payment per unit to the author should be higher since the publisher will be doing less work. Second, the agreement should specify the timing of the payments. Third, on signing the agreement, the software author should receive an advance against future payments. This is standard in the industry. Fourth, the provision should address whether there are any sales of the product to which the payments provision does not apply.

Ownership of the copyright in the software product is also an important issue. If at all possible, the software author should avoid transferring the copyright in the software to the publisher. In this regard, the agreement should also require the publisher to ensure that the proper copyright notice is affixed to each copy of the product showing the software author as the owner of the copyright. (See "Coyyright and "Computer Programs" in the May 1982 issue of WAP".) Many software authors also seek to require the publisher to include a statement on the product and all promotional materials acknowledging the author's role in creating the product.

Another provision which appears universally in publishing agreements deals with the publisher's rights to versions of the software product for different kinds of hardware ("new versions") and revisions or updates to the software product ("revisions"). Obviously, a publisher who is investing time and money developing a market for a software product wants to ensure that the author cannot create and distribute a revision or new version of the software product or use another publisher for distribution. On the other hand, the software author wants to have the ability to develop new products which may use some of the coding from the original software product and have the option of negotiating a better deal with the original publisher or a different publisher. Thus, a situation arises where publishers desire a broad definition of "new versions" and "revisions" while authors struggle to limit the definition. The language ultimately used in any agreement is generally the result of creative draftsmanship and negotiation.

The name for your software product and the rights of the respective parties in that name should also be covered by the agreement. Thus, the agreement should address: (a) who owns the name, (b) what rights the non-owner has to utilize the name, and (c) what happens to ownership of the name in the event there is a breach and termination of the agreement. For example, if you are the software author and do not own the name, you may want to have the ability to utilize the name as much as possible to promote yourself during the term of the agreement.

Finally, publishing agreements usually address what the publisher will receive from the author in the way of software

code. The software author should seek to restrict the publiher, giving him access only to the software in machine readable object code suitable for mass production. Publishers, however, prefer to have possession of the source code so that they have guaranteed access to the "heart" of the software in the event the author disappears or goes out of business. Allowing the publisher such access, however, not only potentially diminishes the author's proprietary rights in the source code, but also diminishes the author's limited bargaining power over the publisher in the event of a dispute. Thus, the author should seek to retain control of the source code, while being sensitive to the publisher's concerns. There are mechanisms available to accomplish this which have proven satsifactory to both parties.

IV. CONCLUSION

From this very summary overview, one can see that the path to selling your software through a publisher is fraught with pitfalls. Moreover, an author's ability to obtain concessions from a publisher is somewhat limited because, at least initially, authors are too anxious to obtain an agreement and get on with the marketing of their product. Thus, they have little leverage to use against the publisher. Nonetheless, some concessions can be obtained through skillful negotiations. This is especially true if an author knows what to try to get in an agreement, what to try to keep out, and how this particular publisher has compromised in the past.

FREE ??? : ----> <-----No, but as cheap as you'll find anywhere. Compare these prices: MICROSOFT PREMIUM SYSTEM (Z-80 Soft- : card w/ CP/M, Videx 80-column card & softswitch & inverse character ROM, 16K RAM card, and CP/M User Guide) All of the above .....\$555 D.C. Hayes Smartmodem (RS-232) ..\$225 D.C. Hayes Micromodem II .....\$280 Novation Apple Cat II .....\$330 NEC 8023 printer .....\$499 Grappler parallel interface .....\$145 Amdek 300G 12" green screen .....\$190 : Videx Enhancer II .....\$125 WordStar word processor .....\$205 LJK Letter Perfect .....\$115 Phone for similar low prices on : most other hard/software. UPS shipping is \$4, or you may pick up your order locally. \*\*\*\* Turris Ebora Computer \*\*\*\* : \* (301) 454-6101 or 422-6458 \* : \* Ask for Jeff \*\*\*\*\*

# PRINTING THE TEXT SCREEN by Thomas S. Warrick

One of the corollaries to Murphy's Law must be that the more something is desired and the simpler it seems, the more difficult it is to achieve. One indication to the universal validity of this principle to the APPLE is printing out on paper the very characters currently appearing on the screen. The short program at the end of this article solves this problem.

Most printers for the APPLE cannot print whatever is currently on the text screen, although some can print whatever is currently on the high-resolution screen. (The author is not aware of any printer that can print low-resolution graphics appearing on the screen.) On the other hand, this problem seems simple because, unlike on some computer systems, the APPLE's entire text screen resides in memory. As you might suspect, however, the problem is more difficult: the order of the lines in memory does not correspond exactly to the order of their presentation on the screen. While the top line on the screen is in fact the first line in memory, the second line on the screen is actually line four in memory. Further complicating the picture, every third line in memory is followed by an additional eight bytes used by peripheral devices such as printers and modems.

The program that follows prints the contents of the text screen to your printer. Although relocatable, it is shown as starting at 900 (decimal) or \$384 (hexadecimal). After entering the monitor (CALL -151), enter the lines following the program listing. After re-entering Basic (3D0G), save the program on disk if you desire (BSAVE PRINT TEXT SCREEN, A900, 170).

To use the program, make sure that either (1) your printer is in slot 1, or (2) you change location 901 (decimal) or \$385 (hexadecimal) to correspond to the slot your printer is in. Then enter CALL 900. This should print the screen including the "CALL 900". To avoid this, if your application permits, put the CALL 900 in your program, or set up the "&" vector at \$3F8-\$3FA to read \$4C \$84 \$03. (The decimal equivalent in Basic is POKE 1013,76: POKE 1014,132; POKE 1015,3.) You may activate the routine by entering an ampersand and return following the Basic prompt "]". Another alternative, if you are using the monitor, is to set up the Control-Y vector at \$3FB-\$3FD in a similar manner.

The program itself is, for an assembly language program, simple and straightforward. The program uses the monitor's own mnemonics. See APPLE ][ Reference Manual, pages 136-137, 146, 149-150 or the corresponding (similar but better-annotated) pages for the monitor ROM listing. Lines 17-22 verify that the user has put a valid slot number in location \$385 (901 decimal). Lines 24-27 save the current CSW locations, which point the APPLE to the correct program it should be using for output. If DOS were not running, this would usually be \$F0 and \$FD for CSWL and CSWH, since the routine at \$FDF0, called COUT1, is the standard text screen output routine. When DOS is in charge of the computer, these locations contain \$BD and \$9E, making your APPLE use the DOS output routine, which in turn usually refers the computer to \$FDF0 anyway. Lines 29-35 set up the printer 's CSW locations. This is, incidentally, what a "PR#slot" command does, where "slot" is not zero. The current cursor position is also saved, which will make Basic put the cursor where it would have been after you typed the "CALL 900".

The main routine starts at the top line and uses BASCALC to calculate the point in memory where the screen line starts. Each line is printed out using the Y register as an index. When a line is finished, the program increments CV and goes back to LOOP1 (line 37). When all 40 lines are printed, the program restores the beginning cursor position and CSW settings.

To enter the program, go into the monitor ("CALL -151") and type:

384:	A2	01	FO	47	30	45	EO	80	
38C:	10	41	<b>A</b> 0	00	A5	37	48	A5	
394:	36	48	8A	09	C0	85	37	84	
39C:	36	Α5	25	48	84	25	A5	25	
3A4:	C9	18	FO	1 E	20	C1	FB	<b>A</b> 0	
3AC:	00	B1	28	09	80	C9	A0	BO	
3B4:	02	09	40	20	ED	FD	C8	<b>C</b> 0	
3BC:	28	DO	EE	20	8E	FD	E6	25	
3C4:						68	85	36	
3CC:	68	85	37	60					

Program Notes:

- 1. Inverse and flashing characters are printed as normal characters. If numerals and most non-alphabetic characters (including spaces) are flashing, they will be converted into lowercase characters or other symbols.
- 2. Make sure that the printer will not echo characters back to the screen. After all, you want to print the screen as it is, without additional characters. (Control-T turns the screen echo on and off on the Silentype.)
- 3. If you BRUN this program directly off of the disk, the first line of the printout will print correctly, but it will start over to the right of the left margin.
- 4. Note that some word processors such as Apple Writer use a non-standard character set, and some of its characters especially spaces - will not be printed correctly. (If the readers of this article are interested, there is a simple program that converts Apple Writer characters into standard ASCII characters, which can be covered in a

WASHINGTON APPLE PI

	futuro	icene S	and a chart	note to the							
			note on the	ARRC )	3AB:A0 00	41	L	LDY	#\$00	START AT	LEFT OF LINE
	5. Many st	imilar tex	t screen du	np routines	3AD:B1 28	42	LOOP2:	LDA	(BASL),Y	LOAD CHA SCREEN	RACTER FROM
	have al	lready be	en written l	oy others - 0	)3AF:09 80	43	3	ORA	\$\$80		INVERSE & FLASH
	lished	a (much	longer and	more com-	3B1:C9 A0	44			#\$A0	SPACE	
	nlev) 1	tort erro	en dump rout	'ine in its'	1363:60 02	45	5	BCS	SKIP1 '	TAKEN IF CTRL-CHA	CHARACTER IS A
	received	y 1982 1: 1 after	ssue, wnich this program	the author of was writ-	385:09 40	46	<b>i</b>	ORA	#\$40	MAKE CON	TROL CHARACTERS
	ten.	The routing	e that follo	ows in this o			SKIP1:		COUT	PRINT IT	MAL CHARACTERS
		differs .E. progr		che Call-o nost othero	3BA:C8 3BB:C0 28	48 49		INY CPY	#\$28	IS COLUM	N NOW SET TO
	screen o	dump progr	ams in that	it does not		50	•		LOOP2	40?	PRINT NEXT
	affect	a Basic p nd does no	rogram or da t write over	ata in mem-0 the first	1360:00 EE					CHARACTE	R
	half of	f page \$	03, which i	the first nay contain	)3BF:20 8E 1 )3C2:E6 25	FD 51 52		JSR INC	C ROUT CV	PRINT A NEXT LIN	CARRIAGE RETURN
	Snort I	nachine-ia	nguage prog	rams. vir-o irbed othero	13C4+D0 DC	53	I * RESTO	BNE	LOOP1		LWAYS TAKEN
	than th	he 76 byte		aken up by o	3C6:68	55	5 RESTORE	: PLA			
	the prop	gram.			)3C7:85 25 )3C9:68	56 57		STA Pla	CV		
	6. Machine	language	programmer	s will note	3CA:85 36	58 59		STA Pla	CSWL		
	that th	ne routin	e returns	with the sually \$9E	1200-95 27	60	)	STA	CSWH		
	if DOS	is acti	ve, \$FD of	therwise; X	)3CF:60	61	L RETURN:	RTS			
	holding	the slot	number loa	therwise; X led in line the	FRC1 BASCA	FUL ASS LC	SEMBLY: N 28 BAS	O ERF	ORS FDED	COUT	FD8E CROUT
	form 1:	xllxx01,	where x is		SI CSWI		36 CSW	L	25	cv	03A2 LOOP1
	value	before ent	ering the re	outine; and	03AD LOOP2		03C6 RES	TORE	03CF	RETURN	03B7 SKIP1
	S uncha	nged.			25 CV 03A2 LOOP1		28 BAS 03AD LOO			CSWL Skipi	37 CSWH 03C6 Restore
	7. Finally	, the pr		y sometimes			FBC1 BAS			8E CROUT	FDED COUT
	appear	temperame	ntal. If a red BRUN of	it fails to r BLOAD the							¢\$
	program	again.	As with a	ny program.							
	the real	sponsibili	ty for fai	lure - and							
•	success	- is your	3•								
•											
	0000: 0000:	1 ******* 2 *	***********	***********	****						
	0000:		T TEXT SCREEN								
	0000:	5 ******	**********	***********	****						
	0384:	7	ORG \$384	=900 DECIMAL	Ī						
	0025:	9 CV	EQU \$25	CURSOR-VERTICA	L					-	
	0028:	10 BASL	EQU \$28	POSITION BASE LOCATION	FOR LINE	AMEN MEET	DMENT -	- PR(	DPOSED A BE Vote	AT THE AL ED ON AT	PRIL THE
				IN SCREEN BUFF	ER	MAY	MEETING	;			
	0036:	11 CSWL	EQU \$36	CHARACTER OUTP	UT SWITCH-	1.	Purpose	. т	nrovid	la for a	ontinuity
	0037:	12 CSWH	EQU \$37	CHARACTER OUTP HIGH	UT SWITCH-	of	the Ex	cecu	tive Boa	ird and	add the
	FBC1:		EQU \$FBC1	COMPUTE BASL U		Edit	or and	Lib	rarian t	the Bo	oard.
	FDED:	14 COUT	EQU \$FDED	PRINT VALUE OF USING CSW	ACC	Arti	cle II.	, Se	tion 1	of the	Constitu-
	FD8E:	15 CROUT	EQU \$FD8E	PRINT A CARRIA	GE RETURN	tion	shall	be a	amended	to read	:
	0384:A2 01	17	LDX #\$01	LOAD PRINTER'S		Arti	cle II	L. 01	ficers	Duties	of Offi-
	0386:F0 47 0388:30 45	18 19	BEQ RETURN BMI RETURN	WILL RETURN IF NOT 1-7 INCL		cers					
	038A:E0 08 038C:10 41	20 21	CPX #\$08			Soat	for 1	Th		re of W	achinatan
	038E:A0 00	22	BPL RETURN LDY <b>#</b> \$00			Ann1		shal'	be the	Procid	ashington ent, Vice
	0390:		CURRENT CHARAC	TER OUTPUT SWITC	н	Pres	ident,	See	cretary,	and T	reasurer.
	0390:A5 37 0392:48	24 25	LDA CSWH Pha			They	shal]	be.	elected	l as spe	cified in
	0393:A5 36	26	LDA CSWL		1	the	Bylaws	3 <b>.</b>	The Exe	cutive	Board of
	0395:48 0396:	27 28 * CONVI	PHA ERT SLOT N INTO	SCN FORM & SET	UP CSW	the	Office	ers.	the	shall con immedia	nsist of ate Past
	0396:8A	29	TXA			Pres	ident,	S:	Lx (6) M	lembers-a	at-Large.
	0397:09 CO 0399:85 37	30 31	ORA #\$C0 Sta cswh			who	shall	be	elected	as spec:	ified in
	039B:84 36	32	STY CSWL		1	tne Lihr	byLaws arian	who	and t shall	be appoint	itor and inted by
	039D:A5 25	33 34	LDA CV	SAVE CV & SET	тоо	the	Preside	ent.	Suart	re appo.	
<u>ل</u> ا.	039F:48 03A0:84 25	35	PHA Sty CV			-		-			đ
	03A2:	36 * MAIN	ROUTINE								
	03A2:A5 25 03A4:C9 18	37 LOOP1: 38	CMP #\$18	IS LINE NOW SE	т то 24?						
	03A6:F0 1E	39	BEQ RESTORE	IF SO, EXIT							
	03A8:20 C1 FB	40	JSR BASCALC	COMPUTE ADDRES START OF LINE	5 Ur						
					-						

-

1

# B.J.S. Instant Information Information Information Information Information Information Information Information

# Instant Posting-Immediate Reporting

POWER to make fast, efficient management decisions. POWER to adjust to fluctuations in sales. POWER to increase productivity and profits.

B.I.S is more than just a general ledger ... it's business information system that can produce selected business activity reports immediately.

#### **B.I.S IS FAST**

 Machine language saves time ... accepts 3000 entries a day as fast as you can type. Every entry is saved for selective analysis.

Instantaneous posting – 40 split entries can be completely posted in less than 20 seconds.
Immediate reporting – within four minutes of any entry, a complete BALANCE SHEET, P&L, or DETAILED SELECTIVE ANALYSIS REPORT reflecting that entry can be printed and reviewed.

#### B.I.S IS FLEXIBLE

• Define your own Journal Names, Account Prompts, Activity Codes, Custom Report Generators, Account Ranges and Descriptions.

 A single B.I.S General Ledger handles THREE completely separate sets of books with consolidating capabilities.

B.I.S IS EASY TO USE
 Menus are simple.

- Accounts and Journals are already set up.
  - Hand-holding Tutorial Manual outlines every key stroke.

Put the power of B.I.S to work for you.

B.I.S is available from your local Apple dealer for \$295. If he's out of stock, have him give us a call at (214) 341-1635 or write:

### John Broderick, CPA Broderick & Associates

8635 Shagrock Dallas, Texas 75238

# TUTORIALS

\* 1. Introduction to the Apple : Microcomputer Fundamentals and

\* 2. Applesoft Basic Programming

L. Morganstein Consultants is offering these tutorials beginning in July. Both tutorials will be taught by David Morganstein.

The Introduction to the Apple tutorial with be held Saturday, July 31 & Aug. 7 from 9° to 12:15 Pm and will include:

· Binary, Hex and ASCII

· Bits, Bytes, Rams and Roms

· Memory Map and the Monitor

. The CATALOG, VTOC and Dos

The Applesoft Basic tutorial will be held Saturday, July 31 & Aug. 7 from 1:15 pm to 4:30 pm and will include:

- · Variables
- · Input and Print
- · Changing Program Control
- · Reading and Writing Data

Both tutorials will be at the Washingtonian Motel on Shady Grove Road in South Graithersburg. There will be a limit of 24 participants at each tutorial.

If you wish to attend one or both tutorials, please fill out form below. Enclose check or money order for the appropriate fee. you will receive confirmation of registration and a list of suggested readings within 2 weeks. Mail form to:

L. Morganstein Consultants

13329 Woodruff Court

Germantown, Md. 20874 (phone # 972-4263)

Name	Home phone				
Address	WAP #				
	(if applicable)				
I will/will not bring and be responsible and Monitor.	for an Apple, Disk Drive				
(Pls. ck.) Intro. to the Apple	Applesoft Basic				

Each	tutorial	-	with	computer	-	WAP	member	fee	\$45.	nonmember	fee	\$60

without computer - "\$60. "\$80.

# HARDWARE HIRES RELOCATION by Terry Phillips

Have you ever written a relatively large Applesoft program that uses Hires graph-ics, and found that the HGR/HGR2 command erases part of your program or variable storage area. It's not an uncommon prob-lem and, depending on the particulars, there are a few techniques to get around it, such as using Page 2 instead of Page 1, setting LOMEM: to somewhere above the Hires page. or even splitting the Applesoft propage, or even splitting the Applesoft pro-gram (see "Space War or How to Live with the Hires Page" by David Morganstein, WAP December, 1981, page 17).

Sometimes though, these solutions aren't always that satisfactory; you can lose more than you gain. I've often wondered, as I'm sure you have, why it was necessary to position the Hires pages in such an ungain-ly location. There surely are better places where they could have been located. Though, in defense of the APPLE ][ design-er, one should be aware of the fact that when the Apple ][ was brought out in 1976-77, 16K of RAM cost \$600. With 48K of RAM costing more than the basic machine 77, 16K of RAM cost \$600. With 48K of RAM costing more than the basic machine, the positioning of the Hires pages in the lower region of memory address space is much more understandable. Until a short time ago, I thought that this Hires memory area was permanently fixed in the APPLE hardware, i.e. written in stone; that if you ran into a memory conflict, you had no choice but to program around it. Well, that's not neces-sarlly true. There is another way to deal with this problem, and that is an actual hardware relocation of the Hires memory areas. It is the intent of this article to describe 8 different Hires hardware based relocations you can make with very little effort. effort.

Now before you start cringing uncontrol-lably at the thought of performing major surgery on your helpless APPLE, anesthe-tized or not, let me reassure you that the modifications presented here involve abso-lutely no trace cutting; they take about 10 to 30 minutes to perform; and they are completely reversible (assuming no mis-takes are made). In Table 1 you will find listed 8 different mods, the resulting Hires relocation, and somewhat cryptic takes are made). In lable 1 you will lind listed 8 different mods, the resulting Hires relocation, and somewhat cryptic instructions for making these modifica-tions. Please be aware that you can make only one modification at a time, except for Mod #8 which can be made in combination with any one of the others. They are pre-sented approximately in descending order of utility and ease of implementation. There is no obvious pattern in the different relocated Hires memory areas presented. I arrived at these combinations by searching the hardware for the simplest modifications I could find. There are other modifica-tions possible, but I've listed only those that I felt were of interest. As a word of warning, please remember that if you attempt any modification of your APPLE, you will be voiding the conditions of your warranty. If you've never inserted an IC in a socket, used a soldering iron, of if

you can't find pin 14 of IC Jl, then you had better postpone this project for awhile.

Mod #1 is the simplest one to make. It will relocate Page 1, which normally resides at \$2000-\$3FFF, to \$6000-\$7FFF. If you don't use Page 2, which, by the way, remains unchanged, this Mod will give you an additional 16K of contiguous memory space for your Applesoft program/varia-bles. Mod #2 is a little more difficult to make, but it is probably the most useful. This Mod will relocate Hires Page 1 and Page 2 to \$A000-\$BFFF and \$8000-\$9FFF, respectively. If you have a Ramcard and relocate DOS into the card (see "Loading DOS 3.3 on the Language Card" by Cornelius Bongers, Call-A.P.P.L.E., July/August 1981), this Mod will give you >38K of con-tiguous memory with one Hires page, or >30K with two Hires pages. You can't do much better than that. better than that.

For those of you who have 48K and DOS, which is probably most of us, you may also want to use this Hires relocation and relo-cate your DOS beneath the Hires page(s) which you are using. This will protect your Hires page(s) and eliminate most mem-ory conflicts. It's relatively easy to relocate DOS downward, but that's a whole other story. other story.

Mods #3 - #7 are other less useful variants and are included in the event that ants and are included in the event that they might be interesting to someone. Mod #4 is somewhat interesting in that the relocation of Page 2 to \$000-\$1FFF will give you a neat Hires representation of page Zero, the stack area, keyboard buffer and text page...neat, but not that useful. The last Mod in Table 1, Mod #8, isn't really a Hires memory relocation, but it does allow you to display TEXT Page 1 while using Hires Page 2 in the mixed-graphics mode. Trying to do this with a normal APPLE would result in four lines of garbage at the bottom of the Hires screen. I've included it because there really aren't any easy software tricks to overcome that particular problem. And as I mentioned earlier, this Mod can be made independently of the other modifications.

Now, how do you make the Mods? PLEASE READ THIS SECTION CAREFULLY! The only addition-al hardware you'll need, other than wire and solder, is a solder-tail IC socket and a wire-wrap IC socket for each IC to be changed. There are a total of 3 different IC's involved in these Mods. They are Cl2, H1, and J1. The identification codes are those used by Apple in their schematics. Both Cl2 and J1 are a 16-pin 74LS257 and H1 is a 14-pin 74LS08. Any one Mod involves a maximum of only 2 IC's and 2 wiring changes, so to demonstrate how it's done, let'd do Mod #2 as an example.

TURN THE POWER OFF! Referring First, TURN THE POWER OFF: Referring to Table 1, you will see in the wiring contd.



instructions that pins 14 and 11 of IC J1 are to be disconnected from the APPLE board and reconnected to pin 10 of IC H1 and pin 8 of IC J1, respectively. This is accompplished as follows:

CAREFULLY remove IC J1 from its socket on the APPLE board (be sure you remember the orientation) and reinsert it in a 16-pin wire-wrap socket. Before inserting the wire-wrap socket, containing IC J1, into the solder-tail socket, bend wire-wrap leg #14 and #11 outward just a bit. Now insert the wire-wrap socket into the solder-tail socket. Legs #14 and #11 should be dangling on the outside of the solder-tail socket. The modified socket should look like Figure 1. Do the same to IC H1, except no wire-wrap legs are to be bent. Solder a wire (approx. 3") from the disconnected J1-14 wire-wrap leg, to the H1-10 wire-wrap leg, and another wire (approx. 1") from the disconnected J1-11 wire-wrap leg to the J1-9 wire-wrap leg. That's it. Now carefully reinsert the modified sockets back into the APPLE. Triple check your work. At this point, all a mistake will cost you is some time.

Now that you've made your chosen Mod, there are a few things you must do to use it. As you can no longer use the HGR or HGR2 commands, because they expect the Hires pages to start at \$2000 and \$4000 respectively, you will have to set up the machine so that Applesoft can handle the modifed Hires pages. The first step is to set the Zero-page pointer used by Applesoft to point to the Hires page boundary you have chosen. To do this, POKE 230, (with the high byte of the Hires page boundary address). For example, if the Hires page of interest starts at \$A000, the high byte is \$A0, which equals 160 (decimal). Therefore a POKE 230,160 will prepare Applesoft properly for all future HPLOT's etc. To get into the Hires mode you must use the software switches to turn the Hires on (see page 13 of the Apple Reference Manual). For example, if you wanted to activate Page 1 which you have relocated to start at \$A000 (Mod #2 or #5), you would follow this procedure:

1) POKE 230,160: REM SET APPLESOFT HIRES POINTER

4)	FUKE	-10297,0	: KEM	SEI H	LIKES	o MC	DE	
3)	POKE	-16300,0	REM	DISPL	AY	AGE	5 1	
4)	POKE	:16304,0	: REM	TURN	ON 7	CHE	GRAPHICS	į.
5)	CALL	-16300,0 :16304,0 -3086: RI	EM CLI	EAR SE	LECT	CED	HIRES	
			CREEN					

These 5 steps are what HGR would have done for you on a normal APPLE. If you want Page 2, change the value POKE'd in step 1 to your relocated Page 2 address and change step 3 to POKE -16299,0. And if you're using Applesoft in a Ramcard, you can simplify matters by modifying Applesoft so that the HGR and HGR2 commands still work. Write Enable your Ramcard, and POKE -3101, (high byte of your relocated Page 1) and POKE -3105, (high byte of relocated Page 2). Now Write Protect your card. That's all there is to it.

In closing, there are two more points I'd like to discuss. The first is in anticipation of the question, "How about using the memory in a Ramcard as the Hires pages?" It's a reasonable question, but as far as I can see at present, it would be a nontrivial task. The Hires pages are, for all practical purposes, restricted to the lower 48K address space. The final point I'd like to discuss is really a plug for an extension of this article. You'll note that all of the relocated Hires addresses start on even 4K boundaries, such as \$6000, \$8000, and \$A000, when in fact a Hires relocation to \$5000-\$6FFF and \$7000-\$8FFF might be more desirable. The reason you don't see any odd address boundaries lies in the hardware. The only way I've found to yield odd boundary addresses requires the addition of at least one IC. This in itself is not a major problem, but it goes beyond the theme of this current article. Let me end by saying that in a future article I hope to demonstrate a somewhat more complex modification requiring only 2 additional IC's that allow you to software select your Hires pages to start at any one of the 10 4K boundary edges from \$1000 to \$A000, using your game connector annunciator outputs. This will give you a maximum of 5 software/hardware selectable Hires pages at one time.

Although all the modifications described have been tested and are believed to perform properly as presented, the author disclaims any responsibility for any damage or liability that may be incurred as a result of these modifications.

contd.

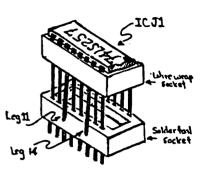


1710 Fern Street

379-0367 Alexandria. VA 22302

MOD #	Page 1 (Start-End	d Address) Hex)	socket	and then	CONNECT it to "yy-y"
1		(unchanged)	H1-9	>	(leave)
		-		1	(unconnected)
2	A000-BFFF	8000-9FFF	J1-14 J1-11	> >	
3	(unchanged)	6000-7FFF	C12-10	>	C12-1
4	6000-7FFF	0000-1FFF	J1-11	>	J1-2
5	A000-BFFF	(unchanged)	J1-14	>	J1-2
6	6000-7FFF	8000-9FFF	J1-14 J1-11	> >	
7	(unchanged)	8000-9FFF	J1-14 J1-11	> >	
8	(see f	text)	C12-2	>	(leave) (unconnected)
			C12-5	>	
2221					

TABLE 1





æ

#### WHAT, ANOTHER IMPROVEMENT ?

Yes! DISASM The Intelligent Disassembler For The APPLE Has Been Enhanced With More Features Making It One Df The Most Powerful Utilities Of Its Kind. DISASM Converts 6502 Machine Code Into Meaningful, Symbolic Source. The Resultant Text File Can Be Used With Any Of The Most Popular Assemblers. DISASM Is An Invaluable Aid For Understanding And Modifying Machine Language Programs. Here Are The Specs:

#### DISASM (VERSION 2.2)

\* Selectable output formats are directly compatable with DOS ToolKit, LISA and S-C (4.0) Assemblers. \* 100% machine language for fast operation. \* Auto-prompting for easy use. \* Operates on either the APPLE II or APPLE II Plus. \* Labels automatically assigned as Pg Zero, External or Internal. \* Labels and addresses are sorted for user convenience. \* ORIGIN and EQUATE pseudo-ops provided. \* Source segmentation after JMP and RTS allows for easier reading and understanding. # No restriction on disassembled block length (other than \* Correctly disassembles displaced object code (The program being RAM or Assembler limitations). disassembled doesn't have to reside in the memory space in which it executes). 4 User defined Label Name Table replaces arbitrary label assignments (External, Pg Zero and even Internal labels become more JSR COUT, LDA WADTOP. The use of the Name Table is optional. \* Monitor ROM Label Name peaningful, e.g. Table is included with over 1000 of the most commonly used subroutine labels. Label table SOURCE is also provided so you can extend and customize it to your own needs. \* Multiple data tables with user defined format may be intermixed with instructions. \* NEW ! A FULL Cross-Reference provides a complete table (to screen or printer) grouped by referenced address type. \* NEW ! A SINGLE Cross-Reference feature searches through the object code for a single user-specified address.

#### R A K - W A R E 41 Ralph Road West Orange NJ 07052

JUNE 1982

# YOUR DISKETTES COST TOO MUCH by Tom Van Flandern

Is the price of blank diskettes a constant drain on your Apple budget? Read on! You'll be glad you did.

Discussions of the subject of diskettes usually result in the propogation of "disk myths", or statements about diskettes which have three attributes: 1) They originate from diskette manufacturers or dealers, not users; 2) they are all reasons why you should pay more for your diskettes; and 3) they are untrue. Let us consider the most common of these myths.

THE ONE-SIDED MYTH. You have probably been exposed to the controversy over using one or both sides of your "single-sided" diskettes. I have often heard repeated the disk myth that the manufacturers put their label on whichever side of a diskette which first passes their surface quality tests. By implication, the other side may have failed such a test, and therefore may be expected to be of inferior quality. Sounds plausible, doesn't it? Cuts manufacturing costs, and why certify both sides when only one is usable as the disk is sold? There is just one problem with the theory - the box of diskettes doesn't know what type of computer or drive it is headed for use on. Did you know that Apple disk drives always write on the bottom side of your diskettes? In fact there is no standard among computers. Some have single-sided disk drives which write on one side, some use the other side. Manufacturers are therefore obliged to certify both sides of diskettes with equal care.

THE TWO-SIDED MYTH. What keeps you from turning your diskettes over and using the magnetic surface on the other side? There is a small rectangular notch along one edge, centered at 1-5/16 inches from the top edge of your 5-1/4 inch floppy diskettes. This notch permits your disk drive to sense that it is okay to write on the disk. If you cover this notch, the disk is write-protected. To make the other side usable, just punch a similar hole along the opposite edge at the same distance from the top, turn the diskette over, insert it into the drive, and use in the normal way. The shape of the notch is not important circular or rectangular are equally good but it must be at the correct location, about 1/4 inch wide, and not quite as deep. Use an ordinary hole puncher for good results. To get the location correct, just turn over another diskette and line it up with the one to be punched. For mass production, make a mask 5-1/4 inches long which can be placed quickly over the disk and show you where to punch. Don't be concerned if you get the hole slightly too large. Your chances of damaging the diskette are small with ordinary care, and are less from making too large a hole than they are from using too crude a cutting instrument, causing the diskette to be pinched inside its cardboard jacket. The disk myth in this connection is that you risk losing data on the original side of the disk if you write on the other side in a one-sided disk drive. The reason cited is that magnetic particles will accumulate on the pressure pad which presses against the side opposite the read/ write head, and these can destroy information on the side they come in contact with. The principal argument against this theory is empirical - it just doesn't happen, at least not over a period as short as a few years in ordinary usage. (See caution below under "The Cleaning Kit Myth", however.) The failure rate for diskettes used one-sided and two-sided is statistically indistinguishable, resulting in an interesting correlation. The probability of a micro-computer owner using his diskettes two-sided is directly proportional to his experience. Almost all users eventually try this, and the best proof of its effectiveness is that they stay with it. The most experienced Apple owners with the largest files almost all use all their diskettes two-sided, and smile knowingly at the novices who are reticent because "if it were that simple, the manufacturers would tell you so"!

THE DOUBLE-DENSITY MYTH. This disk myth is insidious, because the manufacturers allow the consumers to fool themselves, and simply fail to provide them with information needed to correct the myth. Double-density diskettes cost more because they have a thicker magnetic coating. So they must surely be better, right? Why not keep your really important files on double-density diskettes? Woe to you, naive and trusting user. The purpose of the double-density diskettes is to support disk drives capable of generating a stronger magnetic signal than Apple drives. This is usually needed if more bits are to be written per inch, but is quite unnecessary for the information density at which Apple disk drives operate. More importantly, though, since the signal generated by Apple drives is not strong enough for double-density diskettes, you actually have a slightly higher risk of losing those valuable files if you wrote them on a double-density diskette!

THE HUB RING MYTH. Some diskettes come with hub rings, and this too is supposed to be worth paying extra for. Hub rings are circular metallic bands on the inner edge of your diskette which provide extra strength to that edge. Their main function is to keep the inner edge from getting crunched if the diskette is off-center when the lid and pressure pad are lowered after the diskette is inserted into the drive. With just a minimum of care, however, the lid can be closed slowly, and lifted and closed again if it meets resistance, so as not to damage the diskette. Another recommended practice is to boot your disk ("PR#6") and start it spinning before lowering the door lid. This not only aids self-centering, but also prevents the read/ contd.

# Together, Locksmith<sup>™</sup>, The Inspector<sup>™</sup> and Watson<sup>™</sup> give you TOTAL control of your Apple and its disks.

Our new 4.1 version is by far the most reliable nibble-copy program for the Apple. There simply *is* no competition. Allows you to backup just about *any* diskette. Includes read/write Nibble Editor, Quickscan Analysis, Media Surface Check, Degauss and Erase, Inspector Interface and Disk-drive Speed Calibration utilities. All for just \$99.95 at your local dealer or direct.



Puts all your disk and memory utilities together where

they belong — *inside* your Apple. Eprom or disk version is always at your fingertips. Search memory and disks forward and backwards, read nibbles, map disk space, locate strings, the uses are endless. At your local dealer or direct— THE INSPECTOR, \$59.95.

Wottspin Includes such goodies as scrolling screen dump, disassembler that shows ASCII, file follower of file, track/sector list-finder by *name*, disk-sector lockout, disk comparer, much more. At your local dealer or direct— WATSON,\* \$49.95.

f you're at all serious about programming or about business use of your Apple, you must

have these interactive utilities. MasterCard and Visa holders order toll-free, 1-800-835-2246.

OMEGA MICROWARE, INC. T.M. 222 SO. RIVERSIDE PLAZA • CHICAGO, IL 60606 • 312-648-4844

\* Requires The Inspector Apple is a registered trademark of Apple Computer. Inc.

# **3 PRODUCTS TO ADD A 4<sup>th</sup> DIMENSION OF POWER TO YOUR APPLE.**

|+1+1=

**RAMEK-16**<sup>TM</sup> The one 16-K memory (Look Ma. no straps!) The one 16-K memory expansion card for your Apple that *requires no unnecessary surgery*. This board just plugs in with no strap or additional connections. In spite of its quality, the Ramex-16<sup>TM</sup> costs just \$139.95, complete with a one year limited warranty.



A complete turnkey memory management system on a disk using either one or two loads DOS onto one RAM

16K cards. HIDOS<sup>™</sup> loads DOS onto one RAM card and with the second card loads an alternate language onto another. SOLIDOS<sup>™</sup> turns a 16K card into a fast, 45-sector disk-drive emulator. At your local dealer or direct for just \$34.95.

## CONSOLIDATOR



If you use VisiCalc<sup>™</sup>, then you must have THE CONSOLIDATOR. It

will save you hours of keyboard time, by allowing you to manipulate totals of separate files *without reentering them*. Easy to use, invaluable to own. Just \$49.95 at your dealer or direct.

All three of these together help make your Apple a more complete business system — giving you expanded memory, extra convenience,

sure control. MasterCard and Visa holders order toll-free, 1-800-835-2246.



222 SO. RIVERSIDE PLAZA CHICAGO, IL 60606 312-648-4844

Apple is a registered trademark of Apple Computer, Inc. VisiCalc is a registered trademark of Personal Software, Inc. write head from pressing against the disk surface as its retracts for recalibration (the clacketty noise you hear). In other words ordinary good disk-handling practice (which even children can be expected to follow) will allow the diskette a chance to self-center and prevent damage. The problem caused by the hub rings is that, if the diskette has any tendency to bind in its jacket, preventing it from gaining full rotation speed, it is easier for it to slip with hub rings than without. If you ever tried a disk-speed test and occasionally see some measures go off scale, this is usually from binding up, and may be exacerbated by hub rings.

NAME BRAND MYTH. Occasionally a brand THE of diskettes in its entirety, or a particu-lar batch of diskettes from some well known manufacturer, will be flawed and produce much user grief. However there is a lot of incentive for manufacturers who want to stay in business to prevent this from happening, and most are successful. Once the diskettes pass the surface certification tests, if they are properly shipped and handled, they are all essentially equally good, regardless of name brand or claims to the contrary. Almost all diskette failure is due to handling problems (see below). Failure rates of factory-shipped diskettes are about 12 per 1000, on average, with little variation between brands and no correlation with price. The myth here is that paying more for a name brand buys a tangible benefit. In fact, many generic brand diskettes are available, often made by the same big-name manufacturers but without the name-brand label, for much less cost than the identical diskette with the label pasted on it. Is the label really worth that much extra cost to you? There is also the question of whether a manu-facturer will stand behind its guarantee. Apple Avocation Alliance recently reported that Verbatim refused to honor its diskette guarantee, and criticized the Apple organi-zation for selling Verbatim's product "too zation for selling Verbatim's product cheaply".

THE CLEANING KIT MYTH. "Buy a cleaning kit for your disk drive. Clean the read/write heads at least once a week." Before I knew any better I bought just such a head cleaning kit. At the time I wondered at the "Important notice to purchaser" in small print on the box, which I quote in part: "Neither seller nor manufacturer shall be liable for any injury, loss or damage arising out of the use of the product. Before using, user shall determine the suitability of the product for his intended use, and user assumes all risk and liability whatsoever in connection therewith." I assumed, as most people must, that this was just legal mumbo-jumbo to protect the manufacturer from frivolous lawsuits by incompetent users. After all, the product was being widely sold for the purpose of cleaning disk drive heads, and that was surely a desireable end. Wrong again! I began to have one diskette failure after another, and it was several months before I realized the correlation with use of the head cleaner.

The sad truth is that the cleaning fluid used with the kit is a strong solvent. The recommended method of application results in the pressure pad getting soaked with solvent. If you then use a diskette in the drive, the magnetic surface on the other side of the diskette is scoured by the solvent and actually dissolved in the process! The damage can be so extensive that it may no longer be possible to initialize the damaged surface. Of course if I had not been using my diskettes twosided, I might not have discovered the problem. But I now know that, in truth, head cleaning usually needs to be done at intervals of one to four years, not weeks, and is easily done with isopropyl alcohol applied directly to the head, without damage to either pressure pad or diskettes.

PROPER CARE AND HANDLING. Most diskette failure is caused by improper care handling, rather than anything under control of the manufacturer. Of cou and the Of course, diskettes must be kept away from magnetic fields, such as emitted by some TV's and certain other electronic devices. They must be kept clean and dry. And the importance of never writing on a diskette label with an object which can apply pressure to the magnetic surface below But there cannot be over-emphasized. are subtle problems which can be as tating as spilling hot coffee over a more devastating as spilling not correct, and diskette. If you have a shag carpet, and when walking on it, pick up a static charge when walking on it, you must not be touching a diskette at the time if you expect it to retain its information. Such static charges can also be lethal to your Apple's integrated circuits as well.

Perhaps the single most common cause of random diskette failure not caused by disk drives is binding in the cardboard jackets. This is why you are advised to store diskettes vertically, and avoid the temptation to stack them horizontally. Anything which applies pressure to the jackets (including crowded storage of diskettes, horizontally or vertically) can cause binding, which prevents the diskette from spinning at full speed continuously while in use, which causes intermittent failures.

I hope the preceding information proves useful to you, and saves you money, as well as headaches, with your diskettes.

NOTE: The opinions expressed above are those of the author and not necessarily those of Washington Apple Pi. One Board member who has owned his APPLE for more than four years recommends against the use of the back sides of diskettes, because the magnetic flux can possibly pass through to the opposite side, thereby ruining data.

# CLASSIFIEDS

FOR SALE: Amdek Color-I monitor. Guaranteed perfect condition. Asking \$325, or trade for disk drive, b/w monitor, etc. Call Jeff Dillon anytime (422-6458 or 454-6101).

# IAC CORNER - by Bernie Urban

With this issue, I am initiating a column on matters dealing with the International Apple Core. Hopefully, it will provide you with timely information on the organization and inspire you to help me in in my role as Regional Director to make it more useful to you.

Some news about the IAC Annual Meeting (Saturday, May 15, Boston, MA).

After some introductory comments by Ken Silverman, President, and Jerry Vitt, Chairman of the Board; Ken, with assistance from Joe Budge, Secretary, conducted the business meeting which lasted all of five minutes. Ken then announced the results of the annual elections which were as follows:

West	- Steve Lloyd	19 votes
	Michael Develle	9 votes
North	- Barry Bayer	uncontested
South	- Robert Mills	6 votes
	Bob Sander-Cederlof	10 votes
East	- Robert Ramsdell	13 votes
	John McMullen	9 votes
	Don Lehmbeck	9 votes
Canada	- Auby Mandell	uncontested
Austral	- Auby Mandell ia-Roger Keating	uncontested

Wolfgang Dederichs remains acting Director until a to-be-scheduled nomination and election procedure is properly conducted in Europe. Jim Simpson (West), Jim Hassler (North), Jerry Vitt (South) and Bernie Urban (East) begin the second year of their terms. This completes the roster of IAC Directors for 1982-1983.

Subsequent to a few reports from Committee and SIG Chairmen in attendance, Ken opened the session to questions and comments from the floor.

Folks seemed to be concerned about the usual problem of communications...in particular they complained about inadequate information about the nomination and election procedure for Regional Directors. (Evidence of this is amply provided by the figures above, where only 75 out of a total of 215 paid-up clubs actually participated in the election.) This must and will be improved! They also complained about Apple's policy of restraining purchase of their products by mail. Most present seemed to want IAC to take a stand on this.

Others were impressed with a report by Librarian Major Terry Taylor who indicated that he had over 300 diskettes of software and a huge store of member club newsletters. They asked the Board to find ways to make the material available to members in a timely fashion. In respone to a complaint concerning insufficient services from IAC to its members, Ken hinted that several items were in the works. One would be a technical publication series which would replace the ApNotes. Formal announcement will be given once negotiaSoftware City's INCREDIBLE SPECIAL Horizon V - only \$20.95 (retail \$34.95)

OR

Ulysess & the Golden Fleece Hi-Res #4 - only \$20.95 (retail \$34.95)

with any other purchase

Of course we're just as proud of our regular prices. And if you don't see what you want here, please call us and ask for it, or write for our free catalog.

APPLE.			APPLE.	
2	ətail	Now	Retail	Now
Screenwriter II			Kabul Spy	27.95
(Superscribe II) 12	29.95	99.95	Swashbuckler 34.95	27.95
Wizardry 4	19.95	39.95	Minotaur	27.95
Knight's of			Dueling Digits 29.95	23.95
Diamonds 3	34.95	27.95	Home Accountant 74.95	59.95
MasterType	39.95	31.95	Wordstar (softcard) 375.00	299.95
	34.95	27.95	General Manager	
Time Zone Hi-Res			(impr) 149.95	119.95
#5 9	99.95	79.95	D.B. Master	179.95
	9.95	23.95	VisiCalc 3.3	199.95
Beer Run	34.95	27.95	VisiFile	199.95
	9.95	23.95	VisiSchedule 300.00	239.95
	9.95	23.95	Time Manager 150.00	119.95
Borg 2	9.95	23.95	100's more	
Cranston Manor Hi-Res				
	34.95	27.95	ATARI"	
	9.95	31.95	Raster Blaster 29.95	23.95
	9.95	23.95	Star Trek 3.5	19.95
	31.95	25.55	Ghost Hunter	27.95
	24.95	19.95	Lots more	
	39.95	31.95		
	54.95	43.95	TRS-80 Model I/I	<b>I</b> *
	10.00	31.95	Maxi Manager 99.95	79.95
	49.95	39.95	Adventure 10,11, 12 39.95	31.95
	29.95	23.95	Earthquake 20.95	16.95
	39.95	71.95	Galactic Trilogy 39.95	31.95
	34.95	27.95	Scartman 19.95	15.95
	29.95	23.95	Olympic Decathlon 29.95	23.95
	19.95	15.95	Many more	20.30
	0.00	10.00	many more	

To order, call us, toll free, at: **1-800-845-5147** Hours: Mon. thru Sat., 9-6 all time zones. Our Guarantee: if it doesn't boot, we will replace it free...

We accept VISA WasterCard MasterCard Add \$2.00 for shipping & handling and \$3.00 extra if C.O.D. SC residents add 4% sales tax "Apple is a trademark of Apple Computer Co "TES40 is a trademark of Radio Shack 'Atati is a trademark of Radio Shack 'Atati is a trademark of Adar Prices subject to change and Subject to and a subject to change and Subject to and a subject to a subj

CP/M. IBM software available

contd. on page 39

## SOME SUGGESTED PROGRAMMING STANDARDS FOR THE APPLE **I** AND /// by Ronald L. Askew

When a member of a micro users group sits down to write an article for the club newsletter, he/she does it for one of a number of reasons. Some do it to establish themselves as experts on a particular subject. Some will perform the chore out of loyalty to the group and to insure the quality of the club's information function. Others are content to invest their creative writing talents in the hope that someone else might learn something useful from it. I am writing for none of those reasons. My motivation springs from a groundswell of one of the most important and most highly advertised benefits of user club membership, i.e., access to the club program library.

Whether you are a novice programmer or have been at it for years, I am sure that you have had occasion to dig out one of your old programs hoping to update it with a few embellishments for some particular and important applications. Or perhaps you spent hours copying a listing of some promising contributed program from a micro magazine. It doesn't matter if the program was a game, a print utility or a super file management application, you probably spent too much time trying to figure out how the old program worked before you could modify it at all.

And how about the programs on your club's program disks! Of course, you got the programs for slightly more than the cost of the diskettes, but how often should you be expected to have to shell out your hard earned cash for a disk-full of frustration. And if you think you can take many of those nifty little programs and modify them for some special purpose, you might as well resign yourself and settle in for the near certainty of having to invest hours and hours of work just figuring out how the code works.

This article is written as a plea to Basic programmers to change their evil ways. I am offering, herewith, some general programming principles to help make your code in the Basic language easier to read, write, debug, and easier for the author or anyone else to maintain and modify. It is common knowledge that, generally, those who learn to program in Basic are infamous for their poor coding habits and even poorer documentation techniques, and this includes yours truly. Consider for a moment that the software you spent \$150.00 for might have been written by some one-time hobbylst who, though he/she might be a genius, chose to set the price of the software based on the amount of code and time spent in writing and debugging it. Now consider how unreliable and bug-infested this software might be. This is a serious problem for the whole micro industry. If the problem is not addressed by the hobbyist/user, we might find what some suspect to be already the case, that although micros are convenient and useful tools for home and business, the majority of software available is unreliable and unnecessarily overpriced.

The principles that follow are borrowed from a number of sources and do not pretend to be an exhaustive approach to structured programming. The general approach is an abbreviated and simplified hybrid of the 'Top Down' and 'Step Wise Refinement' methods of software development.

Examples are written in APPLE /// Business Basic because of obviously superior built-in software devices that contribute and encourage structured programming. Most of the principles can be generalized and applied to any extended Basic (including APPLE ][ Integer and Applesoft) and all apply, ultimately, to most languages that are not self-documenting and do not demand structure.

### STRUCTURE

### 1. OUTLINE

When you sit down to write, the first thing you should do is to outline the major functional parts of the program and identify a range of line numbers for the code and mark them with REM statements. Make sure you have allowed room for short utility routines that might be called often by the other modules. Principles that should be kept in mind are as follows:

• Short subroutines that are accessed often should be placed at or near the beginning of the program. This enchances execution speed because GOSUBs and GOTOs, in interpretrive Basics, tend to search from the beginning of the code for the destination line number. Speed is also enhanced because the program is shorter due to the non-redundance of frequently executed code. Each subroutine should list the parameters it must receive. The major advantage of this approach, even in cases where speed and brevity are not considered important, is that your subroutines are all labeled and in one place so that they can be easily found when you want to debug or modify them.

• Try to anticipate what subroutines you might require. Certain common routines should be in a library somewhere so that you can renumber them and EXEC them into the project at hand. Common routines might be for text centering, numeric input routines with string to numeric conversion, generalizing menus, graphics initialization, 'hit any key to continue', output formatting, etc.

• Longer routines, especially if not accessed very often, should be positioned at the end of the program.

• Modules should be generalized, that is if you have one routine that accepts contd.

# There's only one place to buy apples.

## AT FREDERICK COMPUTER PRODUCTS !!!

As an Authorized Apple Dealer we offer a full selection of both Apple Hardware and Software at <u>low</u>, <u>low prices</u>.

Also, as an Authorized Service Center we provide fast and efficient service on all Apple products.



## FREDERICK COMPUTER PRODUCTS, INC.

Microcomputer Systems And Peripherals 5726 INDUSTRY LANE-FREDERICK, MD.- (301)694-8884



numeric input and another that has a numeric entry routine incorporated in it, you have been redundant. It would be better to write one generalized routine than to have several versions of it.

• The initialization section is usually executed only once and should be located at the very end of the program. This includes all DATA, DIM and IMAGE statements, and control character and other variable constant initializations. Should your program involve chaining to other programs that require only the sharing of constants, divide your initialization module into two or more submodules. By doing this, you can CLEAR unneeded overhead and only the necessary variable baggage is available to the chained program.

Figure 1. is an example of a skeleton structure.

## 2. CONTROL LOGIC

Now you can actually write the code for your main control logic. If the program is complex then you might want to perform step 1 (of Figure 1) to subdivide and outline the major modules of your main control logic section. The main control logic may be organized by menu options and their branches and/or internally controlled options and branches dictated by calculations, the value of key variables, or any other program branching criteria.

Figure 2 is an example of a simple main control logic module. Note how the program fills in as you determine what constant, variable, and subroutines are needed. The dummy PRINT statement for the 'add' routine demonstrates how the menu module can be tested even though the subroutine it calls is not yet written.

## 3. SUBROUTINES

You should incorporate subroutines into the program on an 'as needed' basis, testing each from IMMEDIATE execution mode with GOSUBs to insure the operating integrity of your software.

• The special and temporary variables should be given names that will not conflict with the other program variables and that can be used by other subroutines that it neither CALLs or that CALL it. Suggested variable names are:

TMP]%,\$,&(TMP.INDEX)[,
STRG\$](TMP.INDEX)[,
TMP.STRG\$](TMP,INDEX)[, etc.

• Always qualify FOR...NEXT loops in subroutines that may be called from within another FOR...NEXT loop. A qualified FOR ...NEXT loop has the control variable identified in the NEXT part of the construct. For example:

100 NEXT Jis qualified100 NEXTis not qualified.

## 4. WRITE CODE

Now you can write and hook each major functional module using Steps 1 to 3, in turn, until the program is complete. First outlining, then writing the code and adding subroutines. The subsequent examples provide sequenced snapshot views of the development of the program following these principles.

• Each module should be tested before moving on to the next one. If the module has been designed as has been suggested, this can be done from the keyboard in immediate mode by typing 'GOSUB <line number>'. This approach reduces the complexity of debugging a large hunk of code at one time and it serves to isolate the type of logic errors that are most difficult to find. Often you will have to initialize, from the keyboard, some dummy data that the module needs before GOSUBing.

• As the coding progresses and new ideas impose on the structure and/or the scope of the project, it is often necessary to reevaluate the existing structure. This activity is much simplified when the above principles have been adopted.

## READABILITY

Your programs will be fairly readable just through the application of the structuring techniques described above. Here are some additional tricks to make it even more readable.

• Offset your REM statement from the other program lines by embedding control characters. There are exotic ways of doing this but here is the simplest technique (the character in brackets is a control character):

100 REM[J]\*\*\*turn on thermostat\*\*\*[J]

This will cause the line to be separated from the lines above and below it and might look like this:

90 IF temperature (= freezing) THEN 200 95 RETURN

100 REM

\*\*\*turn on thermostat\*\*\*

105 GOSUB 60000: GOSUB 61000 110 ON ERR GOTO 62000

• Variable names should give the reader a good idea what the value of a variable is. To this end, it is a good idea to adopt certain naming conventions. Temporary variables should be names as we discussed above. Control characters should be given names like A\$, B\$ or Ctrl.A\$, Ctrl.B\$, and these should be declared in an initialization section. Other variable names should be descriptive as follows:

63000 freezing = 32: boiling = 212: screen length% = 24: first.name\$ = "Sam": lastname\$ = "Jones": int.max% = 32767

If, for the sake of speed, it is necessary to shorten variable names or to eliminate REM statements, it is best to publish the contd. slow documented version with the advice to users that they should use appropriate REM removal and text editor utility programs for that purpose.

## FLOW OF CONTROL CONSTRUCTS

I have also included a listing of skeleton routines that may be of assistance to Basic programmers adapting routines from an algorithmic language or from other languages that incorporate some of the more common 'flow of control' constructs. They may be used to help in direct translations from such a language or by the ambitious Basic programmer who wishes to simplify program logic and branching techniques. It is assumed that readers need not be briefed on the use of the FOR..NEXT, GOTO, GOSUB... RETURN, and IF..THEN..ELSE constructs.

#### 1. WHILE

This construct will evaluate a logical expression prior to the execution of the following block of code. This means that it will only execute the block that follows if the logical expression is true or, since Basic does not have Boolean data types, if the numerical value of the expression is not zero the code will be executed. If the expression evaluates as false (or zero), the block of code will be ignored.

Applications of this construct are common to many programming problems. Suppose you want to continue to allow user input and processing only if the user responds with alphanumeric characters, as in an input routine. Or suppose you want to continue processing all values but you only want to print results while they are non-negative. Finally, suppose you want to read from a file 'while' the file still has data in it.

## 2. REPEAT

This construct is the functional opposite of WHILE. The block of code will execute at least once and repeat only if a condition evaluates as true or non-zero. If the expression is always false (or zero), an infinite loop results.

Applications include the reading of a random file that is known to exist and has as its first record data describing the number of or pointers to subsequent records (linked lists). If the condition tested was whether or not the next record in the list has a null pointer, execution will continue until a record is read that has such a pointer, but it will read at least one record (the header record) before the loop terminates.

3. CASE

The CASE construct is most useful as an alternative to a long list of IF statements testing for some specific condition. An expression is compared to a list of selectors of the same data type. Each selector is associated with a statement or block of statements to be executed. The first matching selector determines the code to be executed. If none of the selectors matches the expression, no statements are selected or executed.

One special application may provide the best example. Suppose you have a menu where the legal options are selected by the entry of a letter from "A" to "G" (in upper or lowercase) or the control character produced by pressing the <RETURN> and the <ESCAPE> keys.

## IN CONCLUSION

It would be encouraging if user groups imposed some standards upon the software they accept into their libraries. I am sure that most, if not all, disk librarians and newsletter editors are down-inthe-mouth about the problems of having to respond to members who have, in turn, responded negatively to the quality of important organizational software materials. If a computer club is not willing to impose standards, it becomes the responsibility of the contributors to make the best contribution they can, or we're all in trouble.

contd.

IAC Corner contd. from pg. 35

tions are completed with Apple Computer, Inc.

The special meeting of the Board was held on Saturday afternnon and Sunday morning, during which the Board appointed the following Officers:

• Ken Silverman continues as President and General Manager of the IAC for the remainder of his three-year contract.


• Harlan Felt is Vice President for faires, Applefests and special meetings, and is next in line to succeed Ken Silverman.

• Lou Millard of Toronto, Canada, is Vice President for Special Interest Groups.

• Dave Alpert is reappointed Treasurer of the IAC.

• Joe Budge is reappointed Secretary of the IAC.

• Bernie Urban is the new Chairman of the Board.



1 GOSUB 62600: GOSUB 62700 9 REM short subroutines 38 REM setup protected field 39 REM fld\_len% := length of field, horz%,vert% := coordinates 58 REM input integer 59 REM parameters not yet determined 2998 REM add 2 numbers 2999 REM oprand1% := ist operand, oprand2% := 2d operand 3998 REM subtract 2 numbers ' 3999 REM oprand1% := 1st operand, oprand2% := 2d operand 59999 REM menu - control module 62599 REM constant initialization 62699 REM variable initialization 63899 REM 63910 REM \* Program to perform calculations \* 63910 REM \* on pairs of integers \* Copyright (C) 1982 by Ronald L. Askew 63930 REM \* \* 63940 REM \* Figure 1. 1 GOSUB 62600: GOSUB 62700 9 REM short subroutines 38 REM setup protected field 39 REM fld.len% := length of field, horz%,vert% := coordinates 58 REM input integer 59 REM parameter not determined 2998 REM add 2 numbers 2999 REM oprand1% := 1st operand, oprand2% := 2d operand 3998 REM subtract 2 numbers 3999 REM oprand1% := 1st operand, oprand2% := 2d operand 59999 REM menu - control module 60000 TEXT: HOME: VPOS=4: PRINT USING 63600; titles 60001 REM 60002 REM 1. Addition 60003 REM 60004 REM 2. Subraction 60005 REM 60006 REM 60007 REM Enter Selection: 60010 WINDOW 20,8 to 24,80: REM set viewport for options 60020 PRINT screenoff; : INDENT = 0: LIST 60001 TO 60009 60030 WINDOW 1,8 TO 29,24: HOME: PRINT screen.on\$;: REM erase linenumbers 60040 GET responds: if NOT INSTR(menu.opts\$, respond\$) THEN 60040 60050 ON INSTR(menu.opts%, respond%) GOSUB 3000, 4000: GOTO 60000 62599 REM constant initialization 63600 IMAGE 78c 63610 titles="Program to perform calculations": screenoffs=chr\$(14): screen.ons=chr\$ (15)62699 REM variable initialization 63000 menu.opts\$="12" 63899 REM 63910 REM \* Program to perform calculations \* 63910 REM \* on pairs of integers \* 63930 REM \* Copyright (C) 1982 

```
Figure 2.
```

#### **COLUMBIA** STEMS PU Ξ

Games, Educational & Utility Software

DESCRIPTION NEW PRODUCTS & SPECIA	LIST S	BALE S	DESCRIPTION
GAMES			DAKIN 5 Dragon Fire
DVENTURE INTERNATIONAL	24.95	13.85	Keves of Karkhan
Eliminator Morton's Fork	29 95	22.85	Rings of Saturn
Morton's Fork Graphic Adventure 1, 2 & 3 (each) ALON HILL	29 95	22.55	Neutron DATAMOST
Selexy	CALL	CALL	DATAMOST The
Drieper River Line	CALL	CALL	Snack-Atlack
Close Assault-Computer Squad Leader	CALL	CALL	County Fair
Star Blazer	31 95	23.95	The Prisoner
tungry Boy	24.95	20.95	Terrorist Windfall
VALIER COMPUTER	CALL	CALL	Network The Empire Series – Wo
KIN S			GEBELLI SOFTWARE
Norm Hole	29 95	22.95	Horizon V
iTANOST Missing Ring Weshbuchler Casino	29 95	22.55	Russki Duck
washbuckler	34 95 39 95	28.95	HAYDEN SOFTWARE
U-WARE	79.92		Sargon II Reversal
he Empire Series— Interstetlar Sharks	29 95	22.85	INFOCOM Zork
Armageddon	29 95	22.55	Zork U
ND SYSTEM Ar-Sim I	40.00	21.5	INNOVATIVE DESIGN
-LINE			Shuffleboard
JLTIMA ()— Available Soon Aouskattack	54.95 34.95	42.95	Trick Shot
NGUIN SOFTWARE			Crossword Magic
The Graphics Magician	59 00	44.85	LIGHTNING SOFTWARE
Varp Destroyer	29 95	22.85	Master Type MICRO LAB
Varp Destroyer itar Blaster libbit	29 95 29 95	22.95	Dog Fight
US SOFTWARE			Roach Hotel The Crown of Arthain
Inotaur-Arcade Adventure	34 95 CALL	26.35 CALL	Madventure
industry - Adventure Computer Foosbull I Wars ellytish	29 95	22.35	Palace In Thunderland MICROSOFT
	29 95 29 95	22.95	Classic Adventure
	29 95	22.35	Dobot War
YCIOD	29 95	22.95	Castle Wolfenstein Best of Muse
Asterdry III-Night of Dismonds	34.95	29.45	Three Mile (sland
ATEGIC SIMULATIONS	59 95	47.85	ABM ON-LINE SYSTEMS
iratspee	59 95	47.95	Hi Res #0 Mission Aste Hi Res #1 Mystery Hou
BLOGIC Inbell (A2-PB1)	29 95	22.85	Hi Res #1 Myslety Hou Hi Res #2 Wizard & Pri
NERGISTIC SOFTWARE			Hi Res #2 Wizard & Pri Hi Res #3 Cranston Ma
dienture to Atlantis	40 00 40 00	29.86	Hi Res M Ulysses
Ilantis RNKEY SOFTWARE he Gauntiet	34 95	21.55	Hi Res Cribbage
	34 95		Jawbresker
CUIN SOFTWARF			Hi Res Soccer
Complete Graphics (TABLET) pecial Effects (TABLET VER)	119 95	45.95 52.85	Sabolage Softporn Adventure
	03 95		Pegasus II
CENT SOFTWARE			Threshold Time Zone
00p-Hole	29 95	22.95	Crossfire PHOENIX SOFTWARE
ANCED OPERATING			The Birth of the Phoen
ide of the Valkyrie	39 95	33.95	Adventure in Time Zoom Gratia
TOMATED SIMULATIONS	24 95	18.95	PICADILLY SOFTWARE
Irush Crumble & Chomp	29 95	22.95	Falcona
orcerer of Sive	19 95 29 95	14. <b>95</b> 22.95	Suicide RAINBOW COMPUTING
orcerer of Swe abbertalay ALON HILL GAME COMPANY	29 95	22.85	Super Stellar Tres
ALON HILL GAME COMPANY mpire of the Overmind	35.00	26.85	International Gran Pris
lajor League Basebali	30 00	22 55	BENTIENT SOFTWARE Op-TOPOS
ANT-GARDE CREATIONS	29 00	22.95	Oo-TOPOS Cyborg SIERRA SOFTWARE
ace to Midnight	29 95	21.95	SIERRA SOFTWARE
DERBUND	24 95	20.95	Alien Lander
Dace Warnor	29.95	22,95	SIRIUS SOFTWARE
pple Panic	29 95 29 95	22.95	Borg Both Barrets
ppe Panic pace Quarks endic Drift ed Alert	29 95	22.95	Star Cruiser
rach Attach	29 95 29 95	22.35	Cyber Strike Phantoms Five
and & Michard Manic	34 95	24.95	Space Eggs
Ne Arcade Machine	44 95 24 95	31.95	Orberon
elactic Trader	24 95	18.25	Autobenn
alactic Revolution awala's Last Redoubt	24 95 29 95	19.95 22.95	Gamma Gobiina
lien Rain	24 95	20.95	Sneakers
len Typhoon	24 95 32 95	20.95	Epoch Copts and Robbers
elexy Wer	24 95	20.25	Outpost
DGECO	29.95	22.85	Dark Forest
SOFTWARE			Hadron
	24.95	19.25	
All Street	29.95	22.95	Wizardry Galactic Attack
an Street		22.95	
word Thrust #1 word Thrust #2 3 4 5 (ee )	29 95		Microleanue Baseball
ran Street word Thrust #1 word Thrust #2 3 4 5 (ee ) LIFORNIA PACIFIC Illuma	29 95 39 95	32.85	Comput
ran Street word Thrust #1 word Thrust #2 3 4 5 (ee ) LIFORNIA PACIFIC Illuma	29 95 39 95 29 95	22.95	Tranquinty Base Microlesgue Baseball Compu-Cube STRATEGIC SIMULATIO
All Street word Thrust #1 4 5 (ce) LifeRANIA PACIFIC Titume Dolle Octs Nallabeth Woges 3D Graphics	29 95 39 95 29 95 34 95 39 95	22.95 23.95 33.95	STRATEGIC SIMULATIO Computer Ambush
ran Street word Thrust #2 3 4 5 (ce) IFORMA PACIFIC Thome Active The Street Malbert Word & Shace Album	29 95 39 95 29 95 34 95 39 95 39 95	22,95 23,95 33,95 33,95	STRATEGIC SIMULATIO Computer Ambush Computer Quarterback Computer Bismarcs
Vero Street word Thrust #2 3 4 5 (se ) INFORMA #24CITIC DOIN OCS Nalabern woge s 3D Graphics woge s Space Atbum woge s Trilog, of Games Mither Tat & Software	29 95 39 95 29 95 34 95 39 95 39 95 29 95	225 235 335 335 335 225	STRATEGIC SIMULATIO Computer Ambush Computer Dustlerback Computer Bismarck Computer Napoleonics
word Thrus = 1 word Thrus = 2 3 4 5 (ee) LHORMLA PACIFIC Under State Jalabeth Judge 5 Date Atbum Under 5 State Atbum Under 5 Athum Mittert at, SOFTWARE Infrestrate SofTWARE Uperspace Was A Land Monopoly	29 95 39 95 29 95 34 95 39 95 39 95 29 95 29 95 29 95	22,85 23,85 33,95 33,95 22,95 78,95 38,85	STRATEGIC SIMULATIO Computer Ambush Computer Ouerterback Computer Bismarch Computer Napoleonics Computer Air Combst Computer Conflict
Vero Street word Thrust #2 3 4 5 (se ) INFORMA #24CITIC DOIN OCS Nalabern woge s 3D Graphics woge s Space Atbum woge s Trilog, of Games Mither Tat & Software	29 95 39 95 29 95 34 95 39 95 39 95 29 95 29 95	22.85 23.95 33.95 33.95 22.95 24.95	STRATEGIC SIMULATIO Computer Ambush Computer Querterback Computer Bismarck Computer Napoleonics Computer Air Combst

DESCRIPTION	LIST S	SALE S	DESCRIPTION
		20.05	Operation Apoca Carters & Cutthr
Diegon Fire Keves of Karkhen Rings of Saturn Alkhemstone	49 95 49 95	39,35	The Shattered Al
Rings of Saturn	39 95	31.95	Computer Baseb
Althemstone Neutron	39 95 29 95	31.95	President Elect Battle of Shiloh
			Tigers in the Sho
ITAMOST Fhief Snack-Affack County Fair Humane	29 95 29 95	22.85 22.85	Southern Commi Napoleon s Cami SYNERGISTIC SO
County Fair	9 95	22.85	SYNERGISTIC SO
U-WARE	29 95	24.95	Odyssey Dungeon Campa
errorist	29 95	24.35	Wilderness Camp Wilderness & Du
Wingtail	19 95	15.95	Wilderness & Du
Network	19 95 32 95	15.95	Escape From Are THE LOGICAL CH
U-WARE ferrorist Mindfatt Metwork Metwork SELL SOFTWARE Outcon V Usast Duck work SOFTWARE SofTWARE SofTWARE SofTWARE SofTWARE SofTWARE			Casties of Darkin
foriton V	35 95 34 95	28.35 28.35	UNITED SOFTWAI Space Raiders
wabird	29 95	21,95	Star Dance
YDEN SOFTWARE	34 95	28.35	Survis Adventu
insbird YDEN SOFTWARE airgon II Avversal FOCOM (ork	34 95	26,25	Space Raiders
OCOM			
FOCOM Cork Cork (1)	39 95 39 95	31,95 31,95	EDU-WARE Algebra I
Cork Cork II NOVATIVE DESIGN Pool 1 5			Compu-Math Ar
ool 1 5	34 95 29 95	29.95 22.95	Compu-Math Fr. Compu-Math De
Shufflebaard Irick Shol	39 95	30.85	Spelling Bae
			Comp. Soalt S.
S COMPUTERWARE Crossword Magic IMTNING SOFTWARE Asster Type	49 95	39.95	Compu-Spell Le Compu-Spell Ac
Aaster Type	39 95	31.95	Compu-Read (3)
CRO LAB	29.95	22.85	Statistics (3.0) Uni-Solve
loech Hotel	34 95	28.35	MetreVert
he Crown of Arthain	35 00	26.95 18.95	Perspective (3.0)
he Crown of Arthain	24 95 24 95	18,35	Counting Bee MICRO LAB
CROSOFT			The Learning Sy
Stassic Adventure	29 95	25.55	English SAT #1 U.S. Constitution
Robot War	39 95	31.95	MUSE
Castle Wolfenstein	29 95 39 95	22.05 31.05	Elementary Math
ISE Obot War Saste Wolfenstein Sest of Muse Infree Mile Island IBM I-INF SYSTEMS	39 95	31.95	
ILINE SYSTEMS	24 95	18.95	ADVENTURE INTE Apple Spice
ti Res #0 Mission Asteroid	19 95	15.05	DAKIN 5
I Res #1 Mystery House	24 95	18.95	Programming Al
Ir Res #2 Wizerd & Princess	32 95 34 95	25.95	Graphtrix
ti Res et Ulysses	34 95 39 95	27.95	MICO LAB
fi Res Footbell	39 95 24 95	31.95 18.95	Painter Power Language Plus (
Ansele Defense	29 94	22.95	Language Plus ( Language Plus (
lawbresker	29 95	22.95	MUSE Data Plot
ti Res Soccer	29 95 24 95	22.35 18.35	Data Plot The Voice
LEM IL-INE SYSTEME IL-INE SY	29 95	22,95	U-Draw II ON-LINE SYSTEM
Pegasus II	29 95 39 95	22.95 31.95	Expeditor II
Time Zone	99 95	70.95	L:88
Crossfire	29 95	22.95	Memory Manage Lisa Educational
OENIX SOFTWARE	14 95	11.95	Speed-ASM
The Birth of the Phoenix Adventure in Time foom Grafiz	29 95	22.95	PENGUIN SOFTW Complete Graph
	39 95	29.95	3D Drawing Syst 100 Color Drawi
alcona	29 95	22.35	
INBOW COMPUTING	29 95	22.35	The Graphics Mi Additional Fonts
SUDER STENER TIMA VERBANK SOFTWARE	39 95	32.95	Additional Fonts
PERBANX SOFTWARE	30.00	23.85	Magic Paintorus SIRIUS SOFTWAR
	30.00	43 33	E-Z Draw (3.3) Pascal Graphics
Do-TOPOS	32 95	24.95	Pascal Graphics SOUTHWESTERN
NTIENT SOFTWARE Do-TOPOS Syborg TRRA SOFTWARE Nien Lander	32 95	24.95	Apple Doc
	29 95	22.95	The Correspond
letro-Ball	29 95	22.95	Apple II Utility P ASC II Express
IUS SOFTWARE	29 95	21.95	
oth Barrets	24 95	18.05	On-Line Dial Up Z Term
ILUS BOFTWARE Song Joh Berrets La Cluster Syser Strise hancons Pre Dece Eggs Distion Latopsen Lat	24 95 39 95	18.95	Z Term Z Term (Profess
hantoms Five	29 95	22.95	Speed Star STONEWARE
ipace Eggs	29 95 29 95	22.35	The Illustrator
)rberon	29 95	22.96 22.95	Micro Memo Graphic Pack
utobehn	29 95 29 95	22.95	Statistic Pack
Semme Gobins Sorgon	39 95	31.95	Bar Code Reade
neakers	29 95	22.85	Query Pack SYNERGISTIC SO
poch	34 95 34 95	26.85	Higher Graphics Higher Text 11
sama sooina Ineasers poch Opts and Robbers Unipost Jark Forest Beer Run Facton T-ECH	29 95	22.95	Higher Text 11 Geme Animation
Dark Forest	29 95 29 95	22.95	Linguist
fadron	29 95 34 95	21 35	Program Line Ed Higher Text
	40.04		Higher Fonts
Vizardry Balactic Attack	49 95 29 95	39.35 22.35	P L E on ROM
ONTWARF.			Soft Seventy UNITED SOFTWA
ranguility Base Accoleague Baseball Compu-Cube	24 95 24 95	18,95	3D Supergraphic
Compu-Cube	29 95	21.05	Supercram
RATEGIC SIMULATIONS	59 95	AL 84	ATARI COMPUTE
Computer Ambush Computer Quarterback Computer Bismarcs Computer Napoleoncs	59 95 39 95	45.95 31.95	ATARI 800 (16K ATARI 810 Disk
Computer Bismarcs	59 95	49.95	ATARI 810 Disk
Computer Napoleonics	59 95 59 95	43.25	ATARI 400 (16K) ATARI 410 Tape
Computer Conflict	39 95	31.95	ATARI ACTIVISIO
Varp Factor	39 95 59 95	31.95 49.95	ATARI Home Vi Ali ATARI gar
Cornedo Fire			All ATAR: gan

eration Apocalypse		
rters & Cutthroets	39.95	49.95 31.95
rters & Cutthroets e Shattered Atliance mputer Baseball	59 95 39 95	49.95 31.95
sudent Elect	39 95 39 95	31.95
thern Command	39 95	31.95
RGISTIC SOFTWARE	59 95	49.95
yssey ngeon Campaign derness Campaign derness & Dungeon rape From Arcturus L GGLCAL CHOICE	30 00 17 95 20 00	21.95 13.95
derness Campaign derness & Dungeon tape From Arcturus	20 00 32 50	15.95 24.95
		21.95
ED SOFTWARE OF AMERICA	34 95	24.95
sce Raiders	29 95 24 95	22.95 13.95
ED SOFTWARE OF AMERICA	24 95	13.95
ice Raiders	29 95	22.95
WARE		
ebra I npu-Math Arithmetic	39 95 49 95	31.95 39.95
npu-Main Fractions	39 95	21.95 21.95
lling Bee npu-Spell: System Disk	39 95 29 95	21.95
nguing Bee ngui Spell: System Disk ngui Spell: Level 4 thru 8 (es ) ngui Spell: Adult Sec	19 95	15.95
mpu-Read (3.0) Inst-cs (3.0)	29 95 29 95	22.95
-Solve	24 95 15 95	18.95
spective (3.0)	24 95	18.25
DLAR	29 95 150 00	109.95
Learning System	150 00 24 95 30 00	18.95
Constitution		22.95
UTILITIES	39 95	31.95
NTURE INTERNATIONAL le Spice	29 95	22.95
	90.00	79.95
TRANSFORMS		49.95
	65 00	
LAB ler Power guage Plus (Vol. 1) guage Plus (Vol. 2)	29 95 75 00	22.95 50.95
		\$9.95
e Piot Voice raw II NE SYSTEMS	59 95 39 95	44.95 31.95
raw II NE SYSTEMS	39 95	31.95
editer (1	99 95 79 95	79.95 89.95
nory Management System	99 95 79 95 49 95 119 95	30.35 89.35
editer II nory Management System Educational ed-ASM IIIW CORTWARD	39 95	29.35
npiete Graphica	59 95 34 95	44.35 26.35
Color Drawing System	34 95	26.35
Cial Emetts Graphics Magician	39 95 59 95	31.95 44.95
ed ASM UNIX BOFTWARE Optiet Graphics Oraming System Color Drawing System Color Drawing System Cole Flocts Graphics Magician Craphics Magician Craphics Magician Stort WARE	19 95 29 95	15.95 22.95
S SOFTWARE Draw (3 3)	49 95	30.95
Draw (3 3) cal Graphics Editor HWESTERN DATA Ne Doc	99 95	79.95
HWESTERN DATA en Boc Correspondent El Ultity Pach El Appreso Command Edit Line Dal Up am Professionat) Tro Van	49 95 59 95	29.95 44.95
le II Utility Pack	59 95 16 95 79 95	13.85
E Applesoft Command Edit	79 95 39 95 99 95	\$9.95 31.95 79.95
irm (Professionell	99 95 149 95	79.95 109.95
ed Star EWARE	134 95	99.35
		108.95
Illustrator o Memo shic Pack	39 95 99 00	31.95 78.95 78.95
Code Beader	99 00	79.95
ry Pack RGISTIC SOFTWARE	99.00	78.35
AL Cranburgh II	35 00 40 00	25.95 31.95
Ner Graphics () ner Teal 11 ne Animation Package juist gram Line Editor	50 00	29.95 31.95
ram Line Editor	40 00 40 00 35 00	31.95 25.95
er Fonts	15 00 60 00	11.85
E on ROM Seventy D SOFTWARE OF AMERICA	50 00	45 J5 39 J5
Supergraphics	39 95 175 00	31.95
ercram	175 00	139.95
	899 00	01.0 <b>69</b>
Al 810 Disk Drive	599 95 399 00	499.00
I COMPUTERS REI 800 (16K) REI 800 (16K) REI 410 Tabe Recorder I ACTIVISION CARTRIDGES	99 95	11.00
RI Home Videc System—		17.95
II ATARI games listed at	22 95 31 95	23.95

Mail your orders to: P.O. Box 40813, Washington, DC 20016 or call (202) 364-0273 any time, day or night

100 REM \*\* \* \* 103 Structured Business Basic -\* \* 105 REM \*\* \* \* REM \*\* A set of Subroutine Skeletons 110 \*\* 115 REM \*\* bv \* \* 120 REM \*\* \* \* 125 REM \*\* Ronald L. Askew REM \*\* \* \* 130 140 200 205 REM \*\* \* \* REM \*\* Emulation of the While Statement \* \* 206 207 REM \*\* \*\* 208 IF condition%=testvalue% THEN operation1=executed::ELSE GOTO 250 210 220 operation2=executed operation3=executed 230 240 etc...=executed 245 GOTO 210 250 REM continue sequential processing 300 305 REM \*\* \* \* 306 REM \*\* Emulation of the Repeat Statement \* \* 307 REM \*\* \* \* 308 309 true=1:false=0 310 FOR test=false TO true 315 operation1=executed 320 operation2=executed 330 operation3=executed 340 etc...=executed 345 test=(condition%=testvalue%) 350 NEXT test 360 REM continue sequential processing 400 405 REM \*\* \* \* 406 REM \*\* Emulation of the Case Statement ×× 407 REM \*\* \*\* 408 409 escapekey\$=CHR\$(27):returnkey\$=CHR\$(13) 410 accep'table.chars\$="ABCDEFGabcdefg"+esckey\$+returnkey\$ 420 GET respond.char\$: IF NOT INSTR(acceptable.char\$\$, respond.char\$) THEN 420 430 ON INSTR(acceptable.chars\$, respond.char\$) GOSUB 500,510,520,530,540,550, 560,500,510,520,530,540,550,560,600,610 450 REM continue sequential processing

đ

A DEBUGGING PROBLEM AND SOLUTION

by Robert V. Rusk Legend has it that in the vacuum-tube days of digital computers insect infestation caused failures henceforth known as "bugs". Because of this, when termites colonized the tree stump in my front yard I hired a pest control company to keep them from entering the house. Stump today, floorboard tomorrow, and motherboard next week, I figured.

When they came to termite-proof the house they made a mistake. The pest control operator squirted Chlordane solution into the basement with a high-pressure injector. You know what it hit, don't you...all over the APPLE, from across the room!

After decanting, blotting, and fan drying, the APPLE ran, but it was clear that it needed still more help. Following a few days in various solvent tanks and careful testing, it appears that damage was limited to the keyboard area and 10-key pad, where pesticide flowed into the works. I lost three diskettes (backed-up, thankfully) to pesticide solution; yet the programs on the disk in drive 1 were not debugged. Damaged items are, of course, being replaced by the exterminator's insurance company.

Perhaps the moral of this story is that improper debugging techniques cause more grief than they cure. At least, it is now clear why Chlordane spray is not recommended for APPLES.

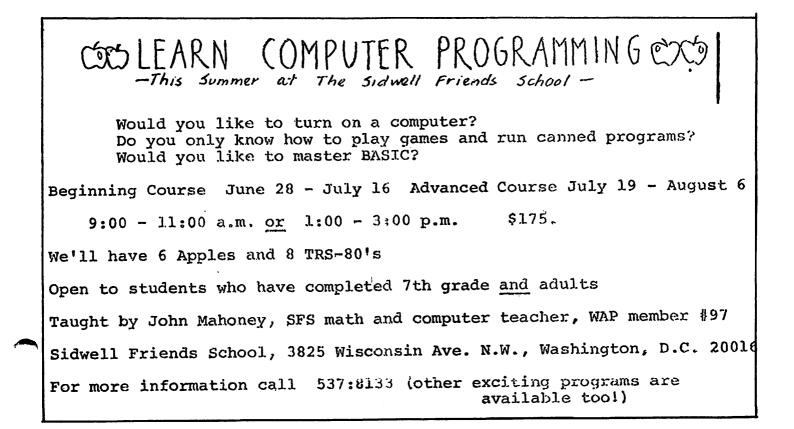
## PASCAL TEXT SCREEN UNIT UPDATE

## by Ed Knepley

The May newsletter article describing a Pascal UNIT to dump the text screen buffer to a printer was written for a system without an 80 column upper/lowercase board. This is an update to describe the differences encountered using the Videx Videoterm board with the Videx softswitch.

There are two areas that change when using the Videoterm board. First, the character codes are standard ASCII as opposed to APPLE's own unique character code - this change was to be expected and simplifies the program. The second area of change was a surprise - the screen buffer is not in APPLE RAM but in RAM contained on the Videoterm board. Thanks to decent documentation this change was easy to accomodate. The owner's manual has a small sample program related to screen buffer mapping that illustrates the steps required. Without the documentation things would have been difficult since the board pages through four 512 byte blocks of RAM to provide a 2K buffer.

The program that was included with the article requires minimal change to work with the Videoterm board. Replace the long IF...IF ELSE section in TEXTDUMP with a one-liner that performs straight ASCII conversion. Also, replace the text buffer address computation with a procedure analogous to the one described in the user's manual. This is maybe a 10 percent or less change in the code of the overall program.



## DIASCRIPTIVE READING: a review by Bernie Urban

I was intrigued by an ad in the April, 1982 isue of Creative Computing, which described a new series of educational programs for the APPLE ][, TRS-80 and the Pet. The programs, marketed by Educational Activities, Inc., cover reading, math and computer programming in Basic for elementary (and higher) students. The series, entitled "Diascriptive Reading", was developed by Carol Buchter, M.S., Reading Specialist, and by Ron Buchter, M.A., Computer Specialist. The ad states that "The programs diagnose the reading skills of each student, prescribe what is needed for improvement and evaluate performance at each level before directing the student to the next program. If the student did poorly, he/she will be directed to a lower level program for remediation. If he/she did well, the student will be directed to a higher level program for further developmental activities".

I thought that perhaps my son who has a learning handicap might benefit from this package. I called EAI and asked whether this package could be used for this purpose. Not knowing whether it could or not, they kindly offered to mail a preview set to me to try out for 30 days.

The package was shipped UPS and arrived in excellent condition. In it were seven diskettes and one 10-page program guide. A quick reading of the guide left many questions in my mind. The set of programs are meant to be used in a classroom situation. You are instructed to load the Diagnostic Disk and to subject each student to the entire set of six diagnostic tests. Two items are tested at any one time, e.g. vocabulary and sequence, main idea and fact/opinion, details and inference. Not all of the tests need be taken by the student at one sitting. The disk-based series records the results automatically on the master diskette, filing them by the student's first and last name.

The teacher is able to review the results of the testing, by student or by the entire class. When prompted by the computer to respond with a first name (of the next child to be tested) the teacher may type DUMP, and the program will then request whether the information is to be for a particular student or for the entire file (class). If the file option is chosen the teacher is given a choice of a screen presentation or a printout on a printer.

Once tests are completed, the student is then allowed to begin one of the 36 development reading programs, levels 3 to 8 for each skill area. If the student is newly assigned to one of these lessons, the computer instructs the student to call the teacher to the keyboard. Upon striking Ctrl-A, the teacher is requested to specify the appropriate level (3-8) for the "new" student. One keystroke later, the student begins. In my sampling of the diskette lessons, I found them to be comprised of reading paragraphs with or without numbered sentences followed by multiple choice questions. The text appears slowly on the screen apparently as an attempt to retain the interest of the reader. The student is requested typically to respond by typing a, b, c or d. By experimenting with the system I found that the student is given two or three chances to choose a correct answer. He/she is also prompted to hit the ESC key to review the paragraph being studied. A return to the question is effected by hitting any key. A correct answer typically elicits a welldone arcade game type graphic animation, and, if appropriate, a textual "You have done very well" at the end of the test. The teacher has the opportunity to review progress as before by using the DUMP (student, file) to (screen, printer) options.

### MY REACTIONS

The system is very well prepared for use by a non-computerist. The APPLE ][ Autostart and the explicit prompting by the program, together with the availability to the teacher of only a few simple commands makes it quite simple to use. However, there appears to be no way to break off a session in mid-stream without turning the computer / off. The tests which I took were limited to multiple choice, which in my opinion, is not sufficient for proper learning. While the starting level is set at the discretion of the teacher, the length and complexity of the introductory passages do not seem to vary with the level. A third grader might easily be overwhelmed by a complete screenfull of text unless he/she is already reading at say a 5th grade level. The animations were the same throughout any one lesson (except for a count of successes) and could become boring to the child. To my knowledge, there is no way available to the teacher for modifying either the questions or the method of testing. It would be nice to intermingle the animations in some random way so as to surprise and thereby maintain the child's interest. There should also be a provision for allowing the teacher to return the SPEED of presentation to normal.

This teaching technique seems to offer little improvement over that of reading materials in a text and responding. The system would in my opinion become far more useful if the teacher could introduce material considered to be more appropriate for the student and solicit "fill-in" or "yesno" responses to questions as well as multiple choice responses.

(I have concluded that this package would not be appropriate for my son.)

"Diascriptive Reading" is available from Educational Activities, Inc., P.O. Box 87, Baldwin, NY 11510, for \$245.

## READ FORTHDOC by Stephen E. Bach

I am grateful to William D. Wurzel who did the work for WAP's FORTH Disk (Volume 105). But the machine language program on that disk, READ FORTH DOCUMENTATION, does not work for those of us who still feed their IDS printers through the game I/O port. So I wrote the enclosed program to print I wrote the enclosed program to print FORTHDOC, the file on Volume 105 of Forth documentation. It might be helpful to some others. It can be used with appropriate modifications as noted by people with any kind of printer arrangement.

- 10 REM
- **READ FORTHDOC FROM WAP DISK 105** 11 REM (FORTHDOC IS A TEXTFILE ON WAP DISK 105)
- 20 D\$ = CHR\$ (4): DIM T\$ (330) 30 FOR I = 0 TO 70: READ BYTE: POKE 768 + I, BYTE: NEXT : REM STORE INPUT ROUTINE WHICH WILL ACCEPT PUNCTUATION, BEGINNING
- AT \$300. 31 REM FROM PAGE 8, JUNE 1981 WAP 40 ONERR GOTO 90: REM TO DEAL WITH THE END OF DATA ERROR WHEN WE REACH THE END OF
- THE TEXT FILE. 50 GOSUB 110: PRINT CHR\$ (28): PRINT D\$"PR#0": REM HERE WE SET PRINTER (IDS 440) FOR 8.3 CHARACTERS/INCH. IF YOU THE A CLOCK CARD YOU COULD INSERT A HAVÉ A CLOCK CARD YOU COULD INSERT A CALL HERE TO PRINT THE TIME AND DATE. 60 PRINT D\$"OPEN FORTHDOC": PRINT D\$
- POSITION FORTHDOC, R"COUNT: PRINT DS "READ FORTHDOC"
- 70 FOR I = 0 TO 330: CALL 768, T\$(I): COUNT = COUNT + 1: NEXT: PRINT D\$ CLOSE"

- \*CLOSE"
  80 GOSUB 110: FOR I = 0 TO 330: PRINT T\$(I): NEXT : PRINT D\$"PR#0": GOTO 60
  90 A = PEEK (222): IF A = 5 THEN N = I-1: POKE 216,0: PRINT D\$"CLOSE": GOSUB 110
  : FOR I = 0 TO N: PRINT T\$(I): NEXT: PRINT CHR\$ (30): PRINT D\$"PR#0": END
  100 PRINT D\$"CLOSE": PRINT D\$"PR#0": END
  100 PRINT D\$"CLOSE": PRINT D\$"PR#0": PRINT "ERROR CODE IS "A: PRINT "ERROR IS IN LINE " PEEK (218) + PEEK (219) \* 256: PRINT "PROGRAM ABORTED.": POKE 216,0: END END
- 110 CALL 49408: REM MY PRINTER TURN-ON SUB ROUTINE. FOR REGULAR PRINTERS IN SLOT 1 SUBSTITUTE PRINT D\$"PR#1" HERE. 120 RETURN
- 130
- 130 : 140 DATA 32,190,222,32,227,223,166,17,48,5, 162,163,76,18,212,133,133,132,134,165, 184,164,185,133,135,132,136,32,44,213, 173,0,2,201,3,208,3,76,99,216,169,0, 133,13,133,14,169,0,160,2,32,237,227, 32,61,231,32,123,218,165,135,164,136, 133,184,132 150 DATA 185,32,183,0,96

## \* \*

We must reduce our inventory. Only Below are the savings you can help. available to you during June only. this, its back to our regular After So low prices. hurry and take of advantage our inventory clearance.

## DESCRIPTION

\$SALE\$

ہو کہ تند کر کو کی کہ سے جو اور سے میں نند کا سے جو کو نن اند سے کر نیے سے دور نے اور سے دور پور پی سے دور پور
Apple-oids 21.00
Ultima 29.00
Raster Blaster 20.00
Hyperspace Wars 20.00
L.A. Land Monopoly 20.00
The Home Money Minder 23.00
The Mailroom 23.00
3-D Skiing 16.00
Torpedo Terror 16.00
The Home Accountant 52.00
CPA Module #1-Gen. Ledger 165.00
CPA Module #2-Acc. Rec 165.00
CPA Module #3-Acc. Pay 165.00
CPA Module #4-Payroll 165.00
Zork II 28.00
M.I.T. LOGO 130.00
Robot War 28.00
Castle Wolfenstein 20.00
Bill Budge's Space Album 28.00
Image Printer (Epson) 29.00
Gorgon 29.00
Sneakers 21.00
Epoch 23.00
Wizardry 34.00
T.G. Selectaport 42.00
T.G. Joystick 42.00
Adam & Eve game Paddles 30.00
Dysan diskettes 37.00/10 pack
Grappler (Epson) 124.00
As always Verbatim diskettes
Soft box25.00/10 pack
Plastic case27.00/10 pack
Verbatim 8" disksCall for orices

Verbatim 8" disks ...Call for prices Library cases ..... 2.00

#### н ASSOCIATES D 82 11716 KEMP MILL ROAD SILVER SPRING, MARYLAND 20902 301-649-6868

Sunday-Thursday, 9 A.M. - 9 P.M.

Free delivery to Crystal City

## \* \*

## GRAPHICS FUNCTIONS INCLUDING WINDOWING, CLIPPING, AND ROTATION by Ed Knepley

In order to do a job easily the right tools are necessary. This is true in computers just as it is in plumbing, cabinet making or auto repairs. Most often the computer "tool" is software which performs certain basic functions. Graphics applications are usually greatly simplified if the right tools are available. This article describes several of the most fundamental graphics functions - windowing, clipping and rotation. An additional function known as a viewport, a logical offshoot from the windowing/clipping functions, is also described. Through the use of these functions the majority of graphics tasks and applications can be accomplished easily.

Rather than attempt a long winded tutorial that would interest only a small number of readers, let's examine each of these functions by means of sample graphic outputs. Several "before & after" series of drawings will be shown based on the logo (Washington Apple Pi) shown in Figure 1 to illustrate what each of our graphics functions does. Figure 1 and each of the subsequent figures is a HIRES screen dump where the frame around the picture depicts the limits of the APPLE's 280 x 192 screen. Keep in mind that although our picture looks like three letters to us, to the computer it is just another drawing made up of a number of line segments. To the computer it could just as easily be a graph, a bar chart, or any drawing, and the functions of this article apply to any line drawings. We use the logo rather than a graph only because it's easier to follow the series of figures from beginning to end and see what's going on.

WINDOWING & CLIPPING

In the simplest sense, windowing is the function which allows us to define what part of a drawing is to be displayed. It also is the function which allows AUTOMATIC scaling of coordinates, i.e. it allows us to convert from the coordinates of the data to be plotted into the 280 x 192 world of the APPLE's HIRES screen. Figures 2a, 3a & 4a graphically depict windows. For example, in Figure 2a the window surrounds the letters "WA" in WAP (Washington Apple Pi). WAP is the "entire world" in this case and our "window" on the world is focused only on the first two letters - recall that the function of the window is to define what part of a drawing will be displayed. In Figure 3a, the window is selecting a piece out of the display; in Figure 4a the window is around the hole in the letter "P". If the drawing were a graph of monthly sales volume for the past 60 months, the window could be used to focus on the data for one particular time segment, e.g. only 1980. Also, though it is not apparent in these examples, the windowing feature automatically scales our drawing to fit within the viewing area that we choose. For example, the sales volumes could range from a monthly low of 25 units to a high of 2500, and extend over a period of 60 months, i.e. 1-60. The APPLE's screen, unfortunately, has coordinates of 0-279 and 0-191 and our data isn't going to fit in this space without some effort on our part (scaling). Not to worry, implement a windowing feature and this is all done automatically without any effort on your part at all.

Each of the above figures was generated interactively thus providing what is essentially a graphics editing capability. The picture that we're interested in is displayed on the screen, and then by changing the dimensions and positions of the "window" we can selectively pick and choose what we want to display in our final drawing.

In order to display only the "windowed" portion of the drawing, we have to get rid of unwanted material. A special procedure is required to do this since, in general, a line may be partly in and partly out of the window. Look at Figure 3a, for example, where the "A" is specified by the end points of eleven separate straight line segments (count 'em). The task to be performed is to determine which portions of evry line segment in the "world" of the drawing falls inside the window. This function is known as clipping, i.e. clip off the portion of lines that fall outside the window. The trick in implementing a clipping function is computational efficiency. Since every line in the drawing must be evaluated to determine which portion of the line segment falls inside the specified window, potentially large amounts of time can be chewed up here. This becomes a more significant problem if we're doing this interactively.

THE VIEWPORT

Another useful function in the development of a graphics tool kit is the notion of a "viewport". Whereas the window defines what part of the picture we are going to see, the viewport defines where in our viewing area we will see it. Our viewing area is typically the HIRES screen and/or a printer or plotter. The need for the viewport arises because it isn't likely that we want the portion of the drawing selected for display by windowing to be displayed at its original location or original size enter the viewport. The portion of the picture in the window will be "viewed" where the viewport is placed. The windowed picture will relocate its position to the position of the viewport, and the windowed picture will contract and or expand as necessary to fit within the entire viewport all automatically. Figures 2b, 3b & 4b depict three different viewport selections. The viewport has many uses. An example, not shown, goes back to our sales volume graph. We use the viewport to define three separate screen areas for graphs - one being a tall, skinny area on the left for

# **COLUMBIA COMPUTER SYSTEMS**

## Hardware and Business Software

DESCRIPTION	LIST S	SALE S
NEW PRODUCTS & SPECIA	SALES-	
ADVANCED LOGIC SYSTEMS		
Z-CARD Smart-Term-80 col board	209 00	221 35
	379.00	298.85
300G-12" Hi-Res Green Monitor	249 00	130.05
18K RAM Board	195.00	119.95
U-280 Card-New 280 Processor EPSON- NEW LOW PRICES	195.00	160.05
	645 00	475.00
Graftras-80 - For MX-80 F/T	95.00	74.95
Easy Writer (PRO) Easy Mailer (PRO)	175 00	139.95
Easy Mailer (PRO)	175.00	130.95
Format II	375.00	243.05
with sort and form letter capability		
-without CP/M card MICROSOFT		
Softcard-edd 280 to Apple	399.00 195.00	283.35 154.35
ORANGE MICRO		
Grappier-Specify your printer PROFESIONAL SOFTWARE	165 00139.	<b>9</b> 5
Executive Briefing System	199.00	149.85
Enhancer II	149 00	CALL
BRODERBUND		
General Ledger	495 00	343.00
	395 00	<b>589</b> D0
Property Manager	495 00	370.35
The Mailroom DATA TRANSFORMS	34 95	28.95
	CALL	CALL
Creative Financing Real Estate Analyzer	195 00	149.00
KENSINGTON	195 00	149.00
System Saver-New- Line Surge Supression, Outet Cooling Fan.	<b>89.9</b> 5	74.95
Dual Auxiliary Outlets Front Power Switch		
LKJ ENTERPRISES Odla Parlact	99 95	79.85
MICRO LAB Data Factory	300.00	229.85
MICRUSOFT		
TASC-Applesoft Compiler SENSIBLE SOFTWARE	175 00	139.95
Apple Speler	75 00	\$9.35
PES-REVISED EDITION	125 00	99.35
STORFWARS	95 00	09.05
DB Master DB Master - Hard Disk DB Master - Stat Pac	229 95 499.00	189.35 309.35
DB Master - Stat Pec	99 00	79.95
DB Master - Stat Pec DB Master - Utility PAC 1 DB Master - Utility PAC 2 Electrone Price Bland	99 00 99 00	79.95 79.95
Electronic Price Sheet	100.00	79.35
Request	225 00	180.95
Thinker VISICORP - FORMERLY PERSONAL SOFTWARE	495.00	379.95
VisiSchedule APPLE III SOFTWAR	300.00	239.35
DATAMOST		
Write-On III KEYBOARD COMPANY	249 95	178.95
	49.95	30.35
Investment Decisions	100 00	79.95
BOFTWARE PUBLISHING, INC. PFS	145.00	109.85
PFS Report	125 00	99.35
VISICORP - FORMERLY PERSONAL SOFTWARE Desktop Plan III	300.00	238.95

DESCRIPTION	LIST \$	SALE S
Computers & Peripherals Available at Di	acount Price	
AMDEK MONITORS	449.00	343.95
Color I, 13" CAT RGB Color, 13" CAT	899.00	799.85
Dymboard, RGB input for Apple	199 00	163.95
Dymboard, RGB input for Apple 100G, 12" Green Phosphor CRT 100, 12" B&W CRT	199 00 169 00	149.95
AXLON		
320-MEM. Apple 320K memory CPS CABLES - MOUNTAIN COMP.	1,395.00	1,195.95
CPS to Centronics or EPSON Printer	24 95	21.85
CPS to IDS Printer EPSON - SEE SPECIAL SALES ABOVE-	24 95	21.95
MX-80 F/T	745 00	\$79.00
MX-100, 132 Column Printer Apple Paratiel Interface & Cables	995 00 120 00	755.00
Other interfaces Available	CALL	CALL
HAVES MICROCOMPUTER	379 00	239.35
Micromodern MMII), for Apple	279 00	235.00
Smartmodem, for RS 232 Datacomm, Pascal Comm, Software	50 00	40.00
KAR DATA WORXS Under-Stand	65 95	64.85
Apple-Under-Glass Data-Stand	24 95	19.95
Deta-Stand	18 95	18.85
System Saver- Men-	89 95	74.95
Line Surge Supression-Quiet		
Cooling Fan-Dual Auxiliary Outlets Front Power Switch		
KEYBOARD COMPANY		
Numeric Keypad Joystick II. Apple II	149 95 49 95	129.35
Hand Controller - Paddles	29 95	22.95
LEGEND INDUSTRIES 64K RAM Card	349 00	299.95
64K RAM Card Add'i Cards & System Avail	CALL	CALL
MICRO WARE		
Double DOS Plus MOUNTAIN COMPUTER, INC.	39 00	28.95
The Clock, MMP-X003	280 00	250.00
Expension Chassis MHP-X024 CPS Multi-Function Card MHP-X031	750 00 239 00	649.95 179.95
NEC PRINTERS		
7710 Spinwriter, 55 cps RS232	3.295 00	2,595.00
3510 Spinwriter 33 cps RS232	2,295 00	1,995.00
7730 Spinwriter 35 cps. Cent 3510 Spinwriter 33 cps. R5232 3530 Spinwriter 33 cps. Cent PC-6023 Doi Matria. 100 cps	2.295 00	1,995.00
NEC MONITORS	795.00	675.00
JC-1201M 12" Color CRT	399 00	329.95
JC-1201M 12" Color CRT JC-1202DH, RGB, 12" Color CRT JB-1201M 12" Green Phosphor CRT	1,095.00	940.00
BANYO MONITORS		
AGB Color, 13" CRT	1,195 00	899.35
Green Phosphor H=Res 12" CRT	360.00	478.35
AGB Color. 13" CAT Color. Hu-Res. 13" CAT Green Phosphor. Hu-Res. 12" CAT B&W, Hu-Res. 9" CAT B&W, Hu-Res. 9" CAT	235 00	179.95
Saturo 32K BAM Board	220.00	189.95
VC-Expansion (for VisiCalc) 18X	100 00	78.95
to 50% 2/1 Seturn 32% Board to 82% w/2 Saturn 32% Boards	339 95 479 00	289.95
Multiple Apple Operating System Starter - Central Card. 2 Remotes J Remotes Add 13 Remote Cards 1 Remote Single Remote Card Central Card & Master Disk	640 00	549.35
-3 Remotes- Add I 3 Remote Cards	567 00	463.95
-1 Remote- Single Remote Card	189 00	159.95
	309 00	200 35
Joystick	59 95	49.95
Select-a-port Paddles	59 95 39 95	49.95
TRENDCOM PRINTERS		
100 40 columns w graphics 200, 80 columns w graphics	295 00	249.95 239.95
root on roshunda m.B.shunes	383.00	*** **

DESCRIPTION	LIST S	BALE S
VIDEX Videoterm - 80 column	345 00	299.35
BLANK DISKETTES	50 00	
Oysan Package of 10 Maxeti Package of 10	55 00 45 50	24.96 24.96
3M, Package of 10	45 50	32.95
ART-SCI		
Besuc Marian	69 95	59.95
Magic Speller Magic Window	69 95 99 95	50.35 70.85
ASHTON-TATE		
CONTINENTAL SOFTWARE	700 00	589.95
	250 00	189_00
Accounts Payabe Accounts Receivable General Ledger Home Accountant Home Money Minder	250 00	189.00
Home Accountant	74 95	59.35 29.35
Payroll	34 95 250 00	189,00
DAKIN S		
Budget Planner Business Bookkeeping Sys Depreciation Planner	150 00 395 00	109.95
Depreciation Planner	395 00	289.00
DATA MOST Tai Beater DATA TRANSFORMS	129 95	77.85
Gratina HOWARD SOFTWARE	55 00	42.95
Tas Properer	150 00	119.95
Letter Perfect	149 95	119.95
MESA Investment Decision	100 00	79.95
Investment Decasion BICRO LAS Tas Preserer Asset Management Invoice Factory Man Factory	150 00	109.85
Asset Management	200 00	149.85
Invoice Factory	200 00 50 00	149.95
Merger Mini Factory	75 00	59.85
Visiblend Visitactory	50 00	20.35
CelcStar DataStar	200 00	143 95 209 95
Mail Merge	125 00	89.95
SpellStar SuperFort t	200 00 200 00	149.95
BICRO PRO CekSise DataSise Mari Merge SpellSise SuperSort 1 WordSise "Programs require add I cards	375 00	229 35
*Programs require add'l cards	CALL	CALL
Address Book Marling List	49 95	30.95 109.95
Super-Text II Form Letter Module	150 00	109.95
ON-LINE		
Dic-tio-nary General Manager 1 5	99 95 149 95	78.95
Super Scribe	129 95	99.35
Super Scribe    PERSONAL BUSINESS BYSTEMS Executive Secretary	250 00	189.05
EXECUTIVE SDENEY	75 00	50.35
SILICON VALLEY Word Handler	250 00	129.95
	69 95	59.95
Appointment Handler SOUTHEASTERN DATA SYSTEMS	40 00	31.95
Data Capture 4 0 - 40 col	65 00	43.95 78.95
Data Capture 4 0 - 80 col *	90.00	70,05
Specify your 80 col card SYNERGISTIC SOFTWARE		
Data Reporter Mailing List Data Base	220 00 50 00	150.05 30.05
Directory Manager	50 00 30 00	21.95
VIDICURP - FORMERLY PERSONAL SOFTWARE DestTop Pien II	250 00	139.95
VaiCalc 33	250 00 250 00 250 00	189.95
VisiOex VisiFile	250.00	189.95
ValCar 2 Onient / Pendina Sofiwane Destop Jan II ValCar 33 ValCar 33 ValFie ValFie ValFie ValFie ValFierm	200 00	154.95
VisiTend.VisiPlot	100 00 300 00	78.95 239.35

VISA. MC add 3% (include card no. expiration date, and MC, InterBank no.)
 Allow 3 weeks for personal check to clear
 COD's require 10% deposit—all COD charges to be paid by customer
 Prices subject to charge without notice—all items subject to availability

- Money order, certilied check, cashier's check or bank wire deposit accepted
   Include full telephone number on all mail orders
   Include \$2.50 for postage and handing per software shipment (UPS).
   DC residents add 6% tax (if tax exempt, include number )

Mail your orders to: P.O. Box 40813, Washington, DC 20016

or call (202) 364-0273 any time, day or night

We deliver to the Washington Apple Pi meetings; call for details.

Cond

the Y-axis and associated labels; a similar wide, short area along the bottom for the X-axis; and finally, everything that's left for the graph proper, i.e. when drawing this graph we actually compose three separate pictures into a single output unit.

THE BIG PICTURE


Let's put the window and viewport together and look at the result. In Figure 2b, the viewport is just inside the frame that shows the limits of the HIRES screen, i.e. the viewport is the entire screen (almost). We selected "WA" for display in the window of 2a and therefore "WA" will be displayed within the viewport - and we get Figure 2c. Notice that a viewport larger than the windown, as we have here in Figure 2, enlarges the original drawing. Depending on whether or not we enlarge (or shrink) equally in the vertical and horizontal directions, the shape of the drawing can be modified. Through this enlargement feature, we can examine details of drawings. If we make the viewport smaller than the window, the windowed portion of the drawing is reduced in size. This would allow us, for example, to display several drawings (or parts of drawings) on a single display. In Figure 3b, we chose a viewport which moves the location of the drawing while simultaneously shrinking it in the horizontal direction and expanding it vertically. Figure 3c is the result. Figure 4b sets a large viewport for the hole in the "P". One additional function was used in going to the resultant output of Figure 4c. A rotation of 135 degrees clockwise about the center of the window was specified. The highly magnified, rotated "hole" is shown in Figure 4c.

These tools allow the accomplishment of the majority of graphics jobs that most of us want to do with the APPLE. A program to automatically scale, label and draw graphs can be implemented with a small amount of code plus these functions as CALLable procedures. Graphs that "go forever" in the X-axis directions are easy to accommodate on your printer (assuming you can dump the HIRES screen) - window in on the time frame from left to right a chunk at a time; leave the whole screen as the viewport; rotate 90 degrees; print this chunk and repeat the process for the next X-axis segment. There's no need for those expensive boards to manipulate your graphics and tie up another slot when you can do it in software. Interactive graphics for your game programs? Draw one picture of the alien ship to any scale that's convenient and move him through your hyperspace using nothing more than the viewport - simple. Use the window and viewport in combination to bring the alien gradually into view as you turn your ship toward him to begin your attack - simple again so long as we have the right tools. Imagine trying to do this without some comparable capability! One other thought - recall a roadmap of a highly congested area. That section is usually enlarged and shown elsewhere on the map. The analogous feature is available by windowing in (zooming in) on the congested part of the drawing and selecting a large viewport. The key feature and advantage in all of this is that you draw (more correctly, you define) your drawing in the coordinates of its world once and only once. Having done this you are free from the burden of redrawing, rescaling, etc. every time a change is required. Isn't this what tools are all about - to free us from burdensome, error prone details? Otherwise, we may as well use pencil and paper - it's certainly easier.

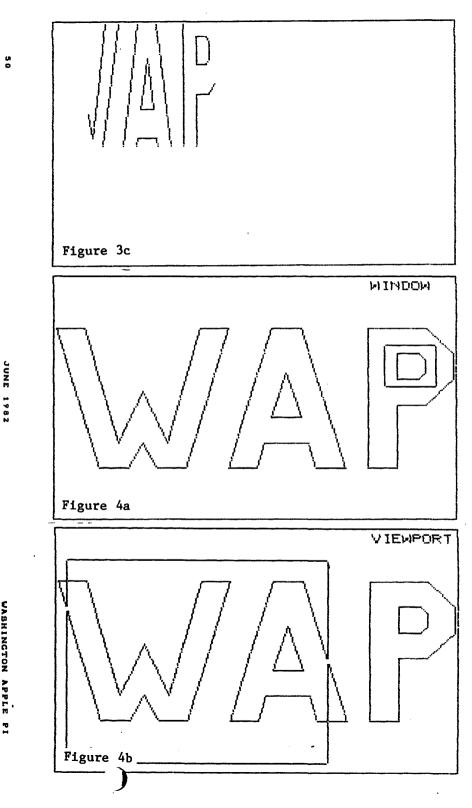
Shape tables available in Basic provide some of the capabilities discussed, but not all. There is no way to window and clip; each shape is in effect an entire picture and there is no way to extract just a portion of it for display. The shapes can be scaled and rotated; however, the resolution available is very limited.

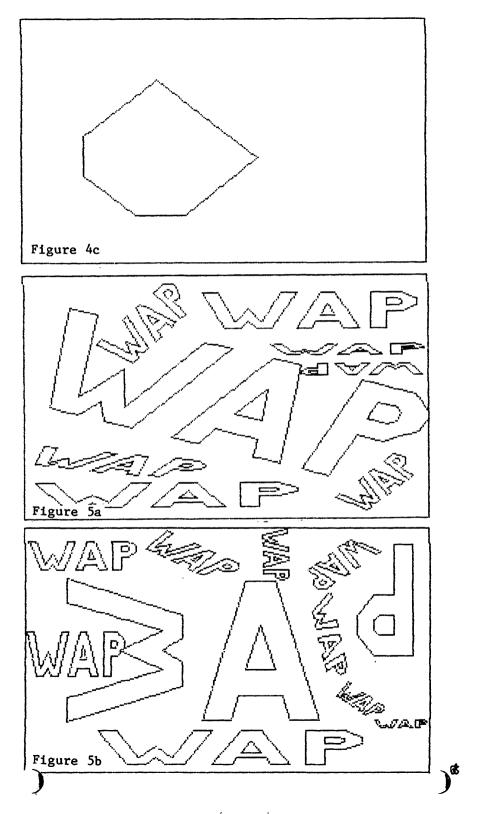
Figure 5 shows the flexibility available with the right set of tools (although why anyone would want to write WAP all over his screen is still a mystery to my wife who is convinced that I've flipped out). This was done interactively in several minutes (the drawing, that is - flipping out took longer). The programs which implement these functions are written in Pascal as UNITS which can be linked into any program that requires graphics. An excellent reference for anyone who would like more information is Newman and Sproul, Principles of Interactive Graphics, 2nd Edition, McGraw-Hill. contd.

INDEX TO ADVERTISERS



•





by George H. Levine The May 1982 Washington Apple Pi had an article by Boris Levine which showed how owners of the APPLE II + with Applesoft Basic in ROM could make use of the Large library of Integer Basic programs which are livrary of Integer Basic programs which are it would, perhaps, be even simpler to use if a diskette were set aside for the Integer Basic program, As a minimum, the fol- lowing Applesoft program could be used on a newly initialized diskette or could replace the "HELLO" program on an existing disk- ette. 10 TEXT : PRINT : HOME 20 PRINT "DISKETTE IDENTIFICATION INFOR MATION" 30 PRINT CHRS(4); "BRUN INTEGER BASIC- USK" 40 END With this arrangement there need be no con- cern about whether the program was in Applesoft or Integer Basic; the only com- mand needed is: RUN Aprogram name) MEN Strict BASIC-DISK program available on the precial diskette, with a BSAVE, address AV48, and length L5305.	MORE ON HANDY ACCE	SS TO INTEGER BASIC
	The May 1982 Washington Apple Pi had an article by Boris Levine which showed how owners of the APPLE II + with Applesoft Basic in ROM could make use of the large library of Integer Basic programs which are available. It would, perhaps, be even simpler to use if a diskette were set aside for the Integer Basic programs, with a "HELLO" pro- gram that automatically ran the INTEGER BASIC-DISK program. As a minimum, the fol- lowing Applesoft program could be used on a newly initialized diskette or could replace the "HELLO" program on an existing disk- ette. 10 TEXT : PRINT : HOME 20 PRINT "DISKETTE IDENTIFICATION INFOR MATION" 30 PRINT CHRS(4); "BRUN INTEGER BASIC- DISK" 40 END With this arrangement there need be no con- cern about whether the program was in Applesoft or Integer Basic; the only com- mand needed is: RUN (program name) One still has to remember to have the INTEGER BASIC-DISK program available on the special diskette, with a BSAVE, address	Thanks to Boris Levine for the timely article on using Integer Basic. An additional note might be in order regarding the fact that Library Disk 14 is in DOS 3.2. Some additional maneuvers are needed to run DOS 3.3 Integer programs (e.g. those on Volume 10.9). The following is one of several possible approaches that can be used. 1) Boot WAP Library Disk 101 2) RUN SWITCH 3.2.1/3.3.1 3) Use '&' command to switch to DOS 3.2 4) Boot WAP Disk 14 5) BLOAD INTEGER BASIC-DISK (do not run!) 6) Use '&' command to switch to DOS 3.3 7) Boot the 3.3 disk of interest 8) BSAVE INTEGER BASIC-DISK, A2048, L5305 or BRUN INTEGER BASIC-DISK, A2048, L5305 or BRUN INTEGER BASIC-DISK 1 suggest that the club librarian add the Integer interpreter program to all disks that need it (and have the space), e.g. Volumes 18, 102, etc., since the majority of APPLEs sold these days are the Plus models.

# INTRODUCING THE THIRD GENERATION OF INVESTORS' SOFTWARE FOR THE APPLE. **THE INVESTOR'S TOOLKIT<sup>™</sup>**

More complete than any other. Easier to use than any other. And you pay only for the systems you need. You can later "upgrade" any program package for just the price difference.

## PROGRAM PACKAGES

(consisting of the programs as numbered below)	
Chart Trader (contains #1, 4)\$149.00	
Market Analyst (contains #1, 4, 15, 16) 249.00	
Financial Trader (contains #1, 5, 6, 9, 15, 16, 17, 18) 499.00 Professional Trader (contains #1, 3, 5, 6, 8,	1 . A.
9, 12, 14, 16, 17, 18) 699.00 Chart Trader and Market Analyst also available with Graphic Charting with	1
Analysis II (#5) for \$50.00 additional. Packages listed above may be upgraded	1
for price difference only.	1

1

DATA	MANIP	ULAT	ION

1.	Data File Management .\$ 99.95
	V-Comm 99.95
T	ECHNICAL ANALYSIS TOOLS
	Advanced Graphics One \$199.95
4.	Graphic Charting
	with Analysis 99.95
5.	Graphic Charting
	with Analysis II 149.95
	Gann Square of Nine 49.95
7.	Swing Wave Day Counter 49.95
8.	Fibonacci Projection 59.95
	TRADING SYSTEMS
_	WITH OPTIMIZATION
9.	Moving Average
	Crossover\$149.95
0.	Engineers System 199.95
1.	Parabolic System 99.95
2.	Directional Movement
	System 99.95
3.	Swing Index System 99.95
4.	
	Index System 99.95

15.	Wilders 6 Systems\$	129.95
16.	Relative Strength Index	
	Trading System	49.95
17.		69.95
18.		39.95
19.	Trend Master	99.95
20.	<b>CSR 1: Moving Average</b>	
	with % Price Band	79.95
21.	CSR 2: Directional	
	Indicator	79.95
22.	CSR 3: L-S-O Price	
	Channel	79.95
23.	CSR 4: Range Quotient	
	System	79.95
24.	CSR 5: M-II Price	
	Channel	79.95
25.	CSR 6: Dual Moving	
~ /	Average	79.95
26.	CSR 7: The Outside	
	Price Channel	79.95
27.	CSR 8: Reference	
20	Deviation System	79.95
28.	CSR 9: Trend-	-
20	Countertrend Hybrid	79.95
49.	CSR 10: High-Low Moving Average Breakout	79.95

Send \$5 (credited to your first purchase) for a demonstration disk (if you don't have an Apple, any dealer will run it for you). Mastercard and Visa holders order toll-free, 1-800-835-2246. (Demo not available through 800 number.)



222 SO. RIVERSIDE PLAZA CHICAGO, IL 60606 312-648-4844

> Software by Orion Management, Inc.

Apple is a registered trademark of Apple Computer, Inc.

#### WASHINGTON APPLE PI

Washington Apple Pi has a program library, and disks are available for purchase by anyone. The price to members is \$5.00 per disk and \$8.00 to non-members. You may pick them up at the monthly meeting or have them mailed for \$2.00 per disk additional. (If you order five or more the additional charge will be \$10.00 total.) If you plan to pick them them at the meeting, the order must be received by the lst of the month, and must be paid in advance. PROGRAM DISKETTES \$5.00 picked up at meeting \$7.00 mailed to you (for the first five, remainder at \$5.00) Members: \$8.00 per disk picked up at meeting \$10.00 mailed to you (for the first five, remainder at \$8.00) Non-members: DOS 3.2 Volume 180 Dungeon Designer Volume 181 Beginners Cave \*Volume 182 Lair of Minotaur Volume Utilities I Utilities II Volume  $\overline{2}$ \*Volume 183 Cave of the Mind \*Volume 184 Zyphur Riverventure \*Volume 185 Castle of Doom \*Volume 186 Death Star Volume 3 Games I Games II Games III Games IV 4 Volume Volume 5 Volume 6 \*Volume 187 Devil's Tomb Games V Volume \*Volume 188 Caves of Treas. Island \*Volume 189 Furioso 8 Volume Utilities III Educational I Math/Science ۵ Volume \*Volume 190 The Magic Kingdom Volume 10 \*Volume 191 The Tomb of Molinar () \*Volume 192 Lost Island of Apple () \*Volume 181 required with these disks. Graphics I Games VI Volume 11 12 13 Volume Volume Games IAC Utilities IV DOS 3.3 Volume 14 Volume 100 Utilities A Volume 101 Utilities B Games VII Utilities Volume 15 16 Volume Graphics II Volume 17 Volume 102 Games A Volume 103 Merry Christmas Volume 18 Educational II Volume 104 Business A Volume 105 FIG-FORTH/Utilities Volume 19 Communications Volume 20 Music Volume 21 Apple Orchard Volume 106 Science/Engineering Volume 107 Games B Volume 108 IAC 10 (Graphics) Volume 109 IAC 11 (Applesoft Tut.) Volume 110 Personal/Education Volume 22 Utilities VI Games VIII Games IX Volume 23 Volume 24 Utilities VII Stocks/Investments Volume 25 Volume 26 Volume 111 Games C Volume 27 Volume 28 Volume 112 Utilities C Volume 113 Business B Math Planetfinder Volume 29 Utilities VIII Volume 114A Adventure - INIT Volume 114B Adventure Volume 115 IAC 12/13 Miscellaneous Volume 116 IAC 14 Micromodem II Volume 30 Games X Plot Utilities Games XI Volume 31 32 Volume Volume 117 Picture Packer Volume 33 Accounting 34 35 Solar Tutor Garden Management Games XII Volume 301 PIG1: Volume 302 PIG2: Volume (Pascal) Volume Volume 36 Volume 303 PIG3: Volume 37 Volume 38 Volume 304 PIG4: Volume 305 PIG5: Utilities IX Games XIII IAC VII Volume 39 Volume 306 PIG6: Volume 307 PIG7: Volume 40 IAC VIII TOTAL ORDER =\$ Check here if you want these shipped (NOTE: ALLOW 6 to 8 WEEKS FOR MAILING.) NAME ADDRESS CITY, STATE, ZIP WAP MEMBERSHIP NO. TELEPHONE Make checks payable to "Washington Apple Pi" Washington Apple Pi- ATTN: Librarian PO Box 34511 Send order to:

WASHINGTON APPLE PI MAIL ORDER FORM

Bethesda, MD 20817

