Washington Apple Pi



The Journal of Washington Apple Pi, Ltd.

Volume 6

May 1984

Number 5

Highlights

LOGO VIRUS LogoSIG News

MAC ↔ APPLE JE FILE TRANSFER

PROGRAM LISTING FORMATTER

USING WPL TO CUSTOMIZE

APPLEWRITER //ø

In This Issue

Officence & Chaff Editoria		
Officers & Staff, Editorial	3	Hardware Helpers
President's Corner David Morganstein		I Am What I Am John A. Love III 34
Event Queue, General Information		Softviews David Morganstein 46
Minutes, Congratulations, SIGNews		Anchor Mark 12 Review Update George V. Kinal 47
WAP Hotline	6	Auto-Repeat Dialing George V. Kinal 48
Apple Teas	7	Print Master Deluxe: A Review Bob Oringel 48
Q & A Bruce F. Field	8	Guide to General Disk Utilities Bob Trexler 49
Educational Software Raymond H. Hartjen		Turbo Pascal: JRT's Promise Fulfilled Bill Seeley 51
EDSIG News Peter Combes	12	The Forth Column Kevin Nealon 52
DisabledSIG News Jay Thal	13	Stuffing Com-Ware][J. T. DeMay Jr 53
A Meeting With Laura Meyers Jay Thal		The Hotline Calls Back - Apple Writer // 54
LOGOSIG News Nancy C. Strange	16	Using WPL to Customize AW //e Dianne Lorenz 55
Classifieds, Job Mart	19	Magic Window II & AW // Anne F. Moeller 56
A Page from the Stack Robert C. Platt	20	What is a Program Review? Bob Oringel 57
SIG Mac News Ellen L. Bouwkamp	22	A Letter to the Pres/Ed Fulton Armstrong 58
Macintosh <-> Apple][Transfer.Donald C. Schmitt	24	Transferring Binary Files C. Swift, Prop. 60
Macintosh Speed ComparisonsRichard D. Norling	26	Author Guidelines 60
Speed of Macintosh Basic		Converting CP/M Files to DOS George V. Kinal 61
David Morganstein & Dave Weikert	28	WAP Tutorial Registration 62
International SIG	28	Disketeria and Magazine Order Forms 62,64
Modula 2: Input/Output Robert C. Platt		Index to Advertisers 64



Computer Productivity Sale!
Apple Computer
Memory Expansion!







WINTERGREEN PLAZA

UPPER LEVEL 833H ROCKVILLE PIKE 301—424-3024

SPRINGFIELD PLAZA III

7020 COMMERCE ST. SPRINGFIELD, VA 22150 703—455-3202



This ad was composed and Apple plc and on an Apple into type converted into type will modem.

PUT YOUR



APPLE AND MERCURY PRESS TO WORK ON YOUR PUBLICATION NEEDS

◆TELECOMMUNICATIONS ◆ COMPUTER SERVICE ◆ EDITING ◆
 DESIGN ◆ LAYOUT ◆ ADVERTISING TRAFFIC/PRODUCTION ◆
 COMPOSITION ◆ PRINTING ◆ MAILING ◆ PROMOTION
 ◆ MEMBERSHIP DEVELOPMENT ◆ AD SALES/MARKET
 CONSULTATION ◆ MAIL/MEMBERSHIP LIST MAINTENANCE

MERCURY PRESS

PUBLISHING SERVICES

● Books ● Brochures ● Magazines ● Tabloids ● Directories

Please Call: Suzanne Walters/Michael Stephens

301 770-6177

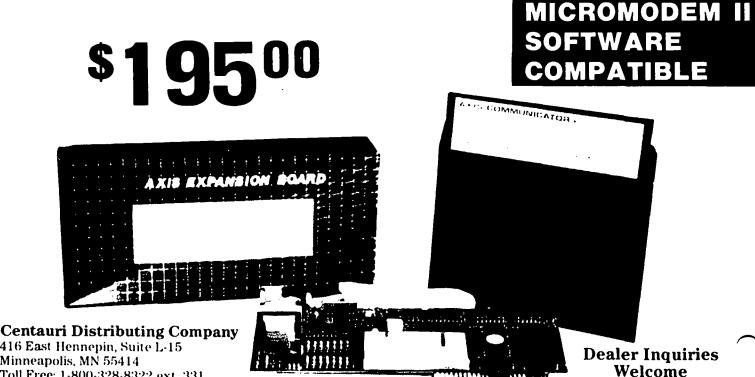
A Camplate Comaunications Sy/tem??

Many modem manufactures have offered you complete communications systems for the Apple computer. Hayes offers you the Micromodem II. A complete communications system without the software. Zoom telephonics offers you the networker. A complete communications system without the auto-dialing.

We offer you the Axis APS modem, our interpretation of what a complete communications system should be. Built with our dedication to quality, the Axis modem features:

- Micromodem II Software Compatability
- Auto-Dial
- 3. **Auto-Answer**
- 4. 1.5K Firmware Program (for stand-alone operation)
- * 5. The Axis Communicator Software
 - Stand-Alone Operation (no need for a serial interface)
 - 7. Full/Half Duplex Operation
 - 8. Serial Asynchronous Binary Data with options of 7 or 8 Data Bits, 1 or 2 Stop Bits, Odd, Even or No Parity
 - 9. 300 BPS
 - 10. Bell System 103 Compatability
 - 11. 1.2W Power Consumption
 - 12. Documentation with Programming examples
 - 13. User Friendliness (installation & use in less than 5 minutes)
 - 14. A One (1) Year Warranty

The Axis Communicator includes: Auto-call, Answer and Pickup, Basic File Transfer, Binary File Transfer and Text File Transfer.



416 East Hennepin, Suite L-15

Minneapolis, MN 55414

Toll Free: 1-800-328-8322 ext. 331

In Minnesota: (612) 379-5312

Telex: 820800

Micromodem II is a Trademark of Hayes Microcomputer Products, Inc. Apple is a registered Trademark of Apple Computers, Inc. Networker is a Trademark of Zoom Telephonics, Inc. Axis, Axis Communicator are Trademarks of Centauri Distributing Co., Inc.

DEFICERS & STAFF

	President	•	David Morganstein	(301)	972-4263	Membership	-	Dana Schwartz	(301)	654-8060
	Vice President	-	Dana Schwartz	(301)	725-6281	Program	-	Cara Cira	(301)	468-6118
	Treasurer	-	Edward Myerson	(703)	759-5479	Publicity Chairman	n-	Hunter Alexander	(703)	820-8304
,	Secretary		Sara Lavilla	(301)	926-6355	Public Relations				460-0754
	Directors		Bernie Benson	• •	951-5294	Rules & Elections				223-1588
			Peter Combes		445-6188	School Coordinato			(202)	
			Bruce Field		340-7038	Virginia		Barbara Larson	(703)	451-9373
			Nancy Philipp		924-2354	, g		Nancy Strange	1 1	691-1619
			Gordon Stubbs		750-0224	Mont. Co. MD		Margie Stearns		657-2353
			Rich Wasserstrom		893-9147	Pr. Geo. Co. MD		Conrad Fleck		699-8200
	Editor		Bernie Urban	(301)		Special Publictus.				363-5963
	Associate Editors				363-5963	SYSOP				
	Washington Entrols		Genevie Urban		229-3458	Tutorials		Tom Warrick Steve Stern		656-4389
	Journal Staff:		denevie urban	(301)	229-3400	Tutoriais				881-2543
		_	Dan Habba	(201)	400 7404	Valuation Count		Leon Raesly		460-0754
	Store Distrbtn.	-	Ray Hobbs	(301)	490-7484	Volunteer Coord.		Boris Levine		229-5730
	Columnists:		lamas T Oallas Is	(201)	770 4620	SIG Coordinator	-	Bob Platt	(202)	223-1588
	Applesoft		James T DeMay Jr.		779-4632	SIG Chairmen:		6. 14.64	(201)	
	DisabledSIG		Jay Thal		244-3649	Appleseeds		David Stern		881-2543
	EDSIG		Peter Combes		445-6188	Apple ///		Jerry Chandler &		790-1651
	LOGOSIG		Nancy Strange		691-1619			Bill Hershey		588-1992
	Q & A		Bruce Field		340-7038	ASMSIG		Ray Hobbs		490-7484
	Telecomm		Dave Harvey		527-2704	CESIG		John Kapke/		694-5968
	VisiCalc		Walt Francis		966-5742			Roy Rosfeld		340-7962
	Group Purchases				654-8060	CP/M		Charles Franklin		997-9138
			*(Call Kevin at offic	e on l	M,W,Th,F)	DISABLEDSIG		Curt Robbins		WAP428 or
	Disketeria Staff:	-	John Malcolm	(301)	384-1070	write 6114 (ebec Place, Berwyn		
		-	Dave Weikert, Joy As	so, Bol	b Hicks,	(or phone)	-	John Molineaux		341-7391
		-	Ed Lang, Jim & Nancy	/ Litt	le,	EDSIG	-	Peter Combes		871-1455
		-	Terry Prudden, Bruce	Redd	ing,	FORTH SIG	-	Kevin Nealon		280-1136
		-	Gordon Stubbs			Games SIG	-	Jim Eatherly	(202)	667-2287
	New Disks	-	Bob Platt	(202)	223-1588	LAWSIG	-	Charles Field	(202)	265-4040
	Pascal Lib.	-	Mike Hartman	(301)	445-1583	LISASIG	-	Gordon Stubbs	(703)	750-0224
	CP/M Lib.	-	Kit Leithiser	(703)	569-8037	LOGOSIG	-	Nancy Strange	(703)	691-1619
	Head Reading Lib.	-	Walt Francis	(202)	966-5742	SIG Mac	-	Tom Warrick	(301)	656-4389
	Apple Tea Coord.		Paula Benson		546-0076	NEWSIG	-	Bernie Benson	(301)	951-5294
	Arrangements		Jim Taylor		926-7869	Pascal (PIG)	-	Harry Bishop/	(703)	931-4937
	Demonstrations		Signe Larson		524-4541	•		Jim Harvison		593-2993
	General Counsel		Jim Burger (Shaw. Pi			STOCKSIG		Robert Wood	1 1	893-9591
	20				822-1093	Telecomm. SIG		George Kinal	* * * * * *	546-7270
								y	/	

Washington Apple Pi, Ltd. 8227 Woodmont Avenue, Suite 201 Bethesda, MD 20814 Office (301) 654-8060

ABBS (301) 986-8085

Copyright 1984, Washington Apple Pi, Ltd.

EDITORIAL

The end of an era is upon us. A.P.P.L.E. member 0001 is stepping down from his position as editor of the illustrious Call-A.P.P.L.E. journal, which has been published for some 6+ years. He also is stepping down from his position on the A.P.P.L.E. hotline which he has manned over the same years and to which he has devoted long hours and many weekends. He has provided many solutions to problems posed by Apple neophyte and professional alike. A patient man, filled with good humor and possessed with a gnomish grin, Val Golding is pulling up stakes, leaving old friends and relations behind in Seattle, Washington and starting anew in San Diego. He has joined forces with Roger Wayner (formerly of Southwestern Data Systems and now Roger Wagner Publishing, Inc.), and has taken on responsibility for editing a new "Apple magazine for kids 8 to 80" entitled Apple's Apprentice. We have had many fun filled occasions to work with him in the past, and we look forward to other opportunities to do so again. All the best, Val, in your endeavors and in your new life.

An early report on the outcome of our special April 21, Future of the Pi meeting. While the turnout was somewhat disappointing (approximately 30 folks), those who were there certainly made up for it by entering into the spirit of the meeting. Time was too short. We could have spent ten hours on the subject but cut it off after two. I speak only for myself in what follows. There were some surprises but in my opinion we left with a very positive feeling about the results. I came away with a dozen new ideas. More about that from others later. ...Ed &

PRESIDENT'S CORNER by David Morganstein

ELECTIONS. Bob Kosciesza spent quite a bit of time contacting people to find candidates for WAP offices. Thanks, Bob, for your contribution. The election will be held at the end of June. At the April Board meeting the topic of expanding the Exec. Board was raised. The need for two vice-presidents with clearly defined responsibilities and for an additional board member was discussed and the expansion approved. The ballot will, as in years past, contain a number of issues relevant to our future budget and activities. You will read more about this in the June issue of the Journal.

WAP Number 9998. No, we're not there yet, at least not in total members. This special number was allocated to a member from Great Britain to enable our bulletin board to go International. If you want to leave a message for England, contact WP9998 on the ABBS.

HOT-LINE VOLUNTEERS. The phone just rang with a request for help with Quickfile. We don't have a hot-liner for it. Anybody out there who can handle questions? A few other recently requested items include: Supercalc, the Apple Imagewriter printer, the C language and the Word Juggler word processor.

CALL-A.P.P.L.E. UPDATE. Dick Hubert, President of Call-A.P.P.L.E., called our attention to the letter of agreement he had sent us after we had verbally established the membership special last spring. The letter did state that the agreement was to last only until December 1983. Our mistake and apologies to Call-A.P.P.L.E. for failing to note this. They added the cut-off date in their letter because they expected to increase their membership fee, as they did, at the beginning of the year. Dick indicated that a repeat offer of some kind will be made again shortly.

MANY THANKS. We want to thank Cara Cira for all her efforts in arranging our monthly programs. She has put together some very educational, interesting and entertaining sessions. We note with mostly sadness (but some excitement) the formation of a Connecticut Hotline. Lofty Becker is returning to a law teaching position in Hartford and has (jokingly) offered to start a local hotline for our members in that area to cut down on phone expenses. While we will miss his personal contribution at meetings, we hope to continue to receive his excellent and much appreciated input on our printed pages. Best of luck, to you, Lofty.

MOST RECENT VERSION. Look in this issue for a listing of the most recent version numbers of well known commercial products. It occurred to us that many people who have sent in the registration card accompanying their commercial software do not receive notice from the company of updates. (I thought of this regarding my Microsoft Multiplan for the Mac, reputed to have a few "quirks", having read somewhere that there is already an update out there. True or False? Read Mac Notes to find out.) If you find that you have a more recent version number than we show, please call or write us with the number. We will revise the list and republish it next month. We will repeat this every several months and see if you find it a useful way to keep in touch with the "evolution" of that commercial program you bought.

MACINTOSH. Tom Warrick has accepted the leadership of our exciting SIG MAC. We hope to be a source of news

and help for those members trying to overcome the information shortage in which they find themselves. Keep your eye on these pages for news, tips and opportunities. Our application form is being changed to recognize what we think will be a large group of soon-to-be owners. Rich Wasserstrom has indicated that interest in a group buy is rapidly reaching the one hundred mark. Our ability to obtain a good price will depend almost entirely on quantity once the Mac becomes readily available. If you can hold out a bit, we may be able to get substantial savings.

SECRETARY RECEPTIONIST. We have received three applicants for the secretary-receptionist position. If you are interested in applying for this half-time job to answer phones and assist in other office activities, please send us a brief resume and your salary requirements. Our budget allows for compensation in the five to seven dollar range but can be adjusted somewhat to meet the applicants experience.

EVENT QUEUE

Washington Apple Pi meets on the 4th Saturday (usually) of each month at the Uniformed Services University of the Health Sciences (USUHS), Building B, 4301 Jones Bridge Road, Bethesda, MD, on the campus of the National Naval Medical Center. Library transactions, journal pickup, memberships, etc. are from 8:45 - 10:00 AM. From 9:00 to 10:00 AM there is an informal "Help" session in the auditorium. The main meeting starts promptly at 10:00, at which time all sales and services close so that volunteers can attend the meeting. A sign interpreter and reserved seating are provided for the hearing impaired.

Following are dates and topics for upcoming months:

May 26 - DOS, David Morganstein June 23 - Garage Sale

The Executive Board of Washington Apple Pi meets on the second Wednesday of each month at 7:30 PM at the office. All members are welcome to attend. Call the office for any changes.

GENERAL INFORMATION

Apple user groups may reprint without prior permission any portion of the contents herein, provided proper author, title and publication credits are given.

Membership dues for Washington Apple Pi are \$25.00 for the first year and 18.00 per year thereafter, beginning in the month joined. If you would like to join, please call the club office or write to the office address. A membership application will be mailed to you. Subscriptions to the Washington Apple Pi Journal are not available. The Journal is distributed as a benefit of membership.

Current Office hours are:

Mon, Wed, Fri - 10 AM to 2:30 PM
Tue - 12:30 to 2:30 PM & 7 to 9:30 PM
Thurs - 10 AM to 2:30 PM & 7 to 9:30 PM
Sat - 10 AM to 1 PM (except meeting Sat)
- 12:00 to 3:30 PM (meeting Sat only)

MINUTES

SUMMARY OF MARCH EXECUTIVE BOARD MEETING

The Executive Board of Washington Apple Pi, Ltd. met on March 14, 1984 at the WAP office. John Malcolm was directed to form a committee to select and announce the winner of the new name for the disk library. The Board authorized the purchase of a phone answering machine and a phone line for the purpose of providing group purchase information. The need to provide specialized new member information (disk and handbook) was discussed. A letter of concern to the IAC was reviewed. Bob Platt reported on his communication with a publisher for the book, <u>Pascal</u> for the <u>People</u>. It was announced that Richard <u>Langston</u> will <u>organize</u> the taping of meetings and tutorials. The problems associated with cable TV's interest in the video tapes were discussed. The outlines for the "future of WAP" and the budget update were reviewed. A report on workmen's compensation for the office staff was presented. The treasurer was directed to investigate the status of officers' and directors' liability insurance. Randy Paisley of Frederick Computer Club reported on their needs and wishes to affiliate with WAP. Jay Thal announced the next meeting of Disabled SIG which will feature Laura Meyers and her work with computers and children without language. The feasibility of serving as a clearinghouse for software and hardware for people with special needs was discussed. A request from the Philadelphia Apple users group to distribute our new member disk was discussed. Other announcements included a government organized EXPO in April, WETA's series on computer literacy, and the election procedure. The Board approved the purchase of a Corona hard disk for the ABBS.

MARCH GENERAL MEETING

Washington Apple Pi, Ltd. met at USUHS on March 24, 1984 at 10:00 AM. President David Morganstein pre-Members were reminded to behave reponsibly at USUHS; clean up, replace chairs and equipment, etc. A volunteer was found to finish tabulating the questionnaire data. Persons interested in serving as officers and directors next year were asked to submit their names for the June election. The special meeting on April 21 to discuss the future of Washington Apple Pi was announced. Applications are still being taken for the parttime position of office secretary/reception-ist. An announcement was made that WETA is seeking mentors for its computer tutorial program. Members were invited to donate unwanted commercial programs to the commercial software library. It was announced that hardware clinic advisors are listed in the WAP Journal. Volunteers were sought to host Apple teas. Two winners of the disk software library naming contest were announced: C. Swift, Prop. for the name 'Disketeria', and Gerald Michalski for the slogan, 'Software for Creative Living'. Summer tutorials were announced and requests for future tutorials were Group purchase reported, and suggestions for group purchases were taken. Topics for up-front group purchases were taken. Topics for future meetings were solicited. Questions for Bruce Field's Q & A column were collected.

CONGRATULATIONS TO THE WINNERS!

There were two winners in the contest to rename the Washington Apple Pi disk-sales activities. C. Swift, Prop. submitted the winning name, "DISKETERIA", and Gerald P. Michalski submitted a slogan which just couldn't be ignored, "Software for Creative Living". Congratulations to both winners, and our thanks to all the members who submitted entries.

SIGNEWS

APPLE /// SIG meets on the second Thursday of the month at 7:30 PM. The next meeting will be on May 10 at Walter Reed Institute of Research. From 16th Street entrance go 3/4 around circle. Go in North entrance of the 4-story brick building on your right and ask the guard for Room 3092.

APPLESEEDS is the special interest group for our younger members. They meet during the regular WAP meeting.

ASMSIG, our SIG for assembly language programming, has chosen a new name to reflect its new emphasis - the Program Interface SIG. The PISIG will focus on how to write assembly language routines that will hook into Applesoft programs, DOS, ProDOS, and Pascal. The PISIG will also work with SIG Mac to explore assembly language programming on the MC68000 and the Macintosh. For further details, including information on tutorials, call Ray Hobbs at (301) 490-7484. (Given the fact that all of our new SIG names are one letter away from the names of foods, it's obvious that SIGs only name themselves when people are hungry.)

CESIG is the new special interest group of computer entrepeneurs. They meet after the monthly WAP meeting at the club office.

DISABLEDSIG - See "DISABLEDSIG News" elsewhere in this issue.

EDSIG - the education special interest group - see the EDSIG Page elsewhere in this issue.

FORTHSIG has been revived. See "The Forth Column" elsewhere in this issue.

LAWSIG usually meets in downtown Washington, D.C. at noon once a month. For information call Charles G. Field, Chairman, 265-4040, or Jim Burger, 822-1093.

LOGOSIG meets monthly at 12:45 after the regular WAP meeting at the Barrie School, 13500 Layhill Road, Silver Spring, MD. See "LOGOSIG News" elsewhere in this issue.

NEWSIG will meet just after the regular Washington Apple Pi meeting and on Thursday evenings from 7:30-9:00 PM in the office. We will answer questions and try to help new owners get their systems up and running. We will also explain how our club operates.

PIG, the Pascal Interest Group, meets on the third Thursday of each month at 7:30 PM at the Club Office.

SIGAMES is the special interest group of computer hobbyists interested in using their APPLEs for entertainment. They meet immediately following the monthly meeting of Washington Apple Pi.

SIG Mac - see SIG Mac News elsewhere in this issue.

STOCKSIG meetings are on the second Thursday at 8:00 PM at the WAP office. Call Robert Wood, (703) 893-9591.

Telecomm SIG usually meets after the regular WAP meeting.

WAP HOTLINE

Have a problem? The following club members have agreed to help. PLEASE, keep in mind that the people listed are VOLUNTEERS. Respect all telephone restrictions, where listed, and no calls after 10:00 PM except where indicated. Users of the Hotline are reminded that calls regarding commercial software packages should be limited to those you have purchased. Please do not call about copied software for which you have no documentation. If the person called has a telephone answering machine, and your call is not returned, don't assume that he did not try to return your call - perhaps you were not home. Try again.

General	Dave Harvey Robert Martin		527-2704 498-6074	Math/ O.R. Applns.	Mark Pankin	(703)	524-0937
Accounting Packages	March Bankin	(702)	504 0027	Operating Systems Apple DOS	Richard Langston		258-9865
Accountant(Dec.Sup.) Home Accountant			524-0937 460-0754	CP/M ProDOS	Richard Untied Robert Fretwell Richard Langston	(703)	241-8678 971-2621 258-9865
APPLE SSC	Bernie Benson	(301)	951-5294	Paddles	Tom Riley (eve.)		340-9432
Apple TechNotes	Ed Schenker		977-7349 550-9064		-		
	Lance Bell			Pers. Filing Sys.	Bill Etue Ben Ryan	(301)	620-2103 469-6457
Basis 108	Loftus Becker		338-5217		Jenny Spevak	(202)	362-3887
Communications Packag Anchor Mark 12	es and Modems-Tele George Kinal(7-10)		546-7270	Printers General	Walt Francis	(202)	966-5742
	Jeremy Parker	(301)	229-2578	Anderson Jacobson	Bill Etue		620-2103
Apple CAT II	Ben Acton	(301)	428-3605		Leon Raesly *		460-0754
ASCII Express	Dave Harvey		527-2704	Apple Dot Matrix			585~0989
BIZCOMP Modem	Jeremy Parker	(301)	229-2578	Daisywriter 2000	Henry Greene		363-1797
General	Tom Nebiker		867-7463	IDS 460	Jeff Stetekluh		521-4882
	Tom Warrick		656-4389	MX-80	Jeff Dillon		434-0405
Hayes Smartmodem	Bernie Benson		951-5294	NEC 8023	Bill Mark		779-8938
Micromodem	Tom Warrick		656-4389	Okidata	Fred Feer		978-7724
Omninet	Tom Vier (1-6 PM)				Scott Rullman		779-5714
Source & Transcend	Jerry Michalski		442-8835	Silentype	Bruce Field		340-7038
VISITERM	Steve Wildstrom		564-0039	0 a	5, 400 7 1010	(301)	340 7030
XTALK CP/M Comm.	Bernie Benson		951-5294	Spreadsheets		(301)	460-0754
Comuse Hand Dick	Tom View (1-6 DM)	(702)	060-0003	1 abus 1: 0 3	Walt Francis		966-5742
Corvus Hard Disk	Tom Vier (1-6 PM)	(703)	860-0083	Lotus 1-2-3	Walt Francis		966-5742
Eunodikon Comoilon	Datas Dandan	(201)	222 2222	Multiplan	Terry Prudden		933-3065
Expediter Compiler	Peter Rosden	(301)	229-2288	VisiCalc	Walt Francis		966-5742
0-4-0							460-0754
Data Bases	Lash a Barbar	(000)	222 5213	Spreadsheet 2.0	Leon Raesly *	(301)	460-0754
dBase II	Loftus Becker		338-5217	(MagiCalc)			
	Paul Bublitz		261-4124				
	John Staples		759-3461	Statistical Packages	Jim Carpenter		371-5263
DB Master	Doug Daje		868-5487		Mark Pankin	(703)	524-0937
D.1. D. 6. 1	Dave Einhorn		593-8420				
Data Perfect			460-0754	Stock Market	Robert Wood	(703)	893-9591
Data Factory	Bob Schmidt		736-4698				
General Manager	Norman Bernache		277-6935	Tax Preparer-H.Soft	Leon Raesly *	(301)	460-0754
			460-0754				
InfoMaster	Doug Daje		868-5487	Time-Sharing	Dave Harvey	(703)	527-2704
List Handler	Jon Vaupel	(301)	977-3054				
0	D111 A-L 111 1	/7025	F30 4535	Word Processors	Walt Francis	(202)	966-5742
Graphics	Bill Schultheis	(703)	538-4575	Apple Writer II	Doug Daje		868-5487
		_			Dianne Lorenz		530-7881
Languages (A=Applesof		scal,	M=Machine				460-0754
A.	Peter Combes		445-6188		Tom Warrick		656-4389
A,I	Jeff Dillon		422-6458	Executive Secretary	Louis Biggie		296-1280
Ą	Richard Langston		258-9865	Format II	Henry Donahoe		298-9107
Ą	Mark Pankin		524-0937	Gutenberg	Ne11 Muncy		251-9330
A			460-0754	Letter Perfect	Cara Cira		468-6118
A,I,P,M	Bill Schultheis		538-4575		•		460-0754
A,I,M	Richard Untied		241-8678	Magic Window and II	Joyce C. Little		321-2989
M	Raymond Hobbs		490-7484	Peach Text	Carl Eisen		354-4837
P	Dottie Acton		428-3605	PIE Writer/Apple PIE	Jim Graham		643-1848
P			966-2616	ScreenWriter II	Peter Combes	(301)	445-6188
LOGO	Ron Murray (eve.)	(202)	328-3553	Supertext II	Doug Daje	(301)	868-5487
LISP	Fred Naef	(703)	471-1479		Peter Rosden		229-2288
				Word Handler	Jon Vaupel		977-3054
Macintosh Computer	Tom Warrick	(301)	656-4389		Christopher Romer	o(703)	471-1949
•	Donald Schmitt		334-3265	Word Star	Christopher Romer		

^{*}Calls up until midnight are ok.

APPLES TEAS

WAP is conducting small discussion groups around the D.C. area. Below you will find a list of volunteers who will be holding sessions in the next few months. These will be informal and last about 2 hours. If you would like to attend, call the host and register. Each host will limit the size according to his/her wishes and will let you know if there is room in that particular tea. Hopefully, there will be ample numbers of sessions to meet the interest.

Session leaders may be needed if the host does not feel knowledgeable about the Apple. If you would like to volunteer your help or be a session leader, contact Paula Benson.

APPLE TEA SCHEDULE

Host(ess)	Area	Phone	Date/Time	Topic	
David Einhorn Joe McAllister Sharon Eagle Randy Zittel	Wheaton/Kemp Mill Fredericksburg, VA Oxon Hill Woodbridge, VA	(301) 593-8420 (703) 786-6577 (301) 839-3316 (703) 491-5493	May 24/8:00-10:00 Arrange with host Arrange with hostess Arrange with host	DB Master	œ\$

TIC Computer Camp

MOUNT VERNON COLLEGE

CALL FOR BROCHURE: 241-5542

Quality Computer Instruction



The Fun of Going All Out in Athletics



Programming Languages

taught at three levels each (beginning, intermediate, advanced)

- LOGO
- BASIC
- Pascal
- Machine/Assembly

Computer Applications, such as

- typing, word processing
- data management
- music generation
- graphics, animation
- voice synthesis
- electronic hardware projects





Q & A

by Bruce F. Field



Last month I answered a question about underlining with Apple Writer II and an Okidata printer. The problem was that if the printer underlining feature was turned on, and the words to be underlined continued from the right side of one line to the next line, the underline continued through the left margin. The solution is to use the backslash command in Apple Writer rather than sending the "underline on" command to the printer. Right after sending the column in for publication I received several more letters describing exactly the same problem. My solution still stands for all printers except the Okidata. Unfortunately the Okidata refuses to recognize the backspace character which is part of what Apple Writer uses to underline when the backslash command is given. If the left margin command of Apple Writer is used (i.e. .lmXX), then when Apple Writer reaches the end of a line it sends XX spaces at the beginning of the next If the backslash command of Apple Writer is Apple Writer is smart enough to know not to used. underline the spaces. On the other hand if the printer underline feature is turned on, the spaces look like any other character to the printer and are underlined. If you can't use the backslash command (as with the Okidata) another solution is to always use a left margin of 0 with Apple Writer (.1m0) and instead send the proper command to the printer to set the left margin as desired. For the Okidata printer the left margin command is <ESC>%Cnnn, where nnn is the number of dot columns for the left margin. For a left margin equivalent to about 10 characters, nnn should be 080. Leading zeros are required.

I have received a letter from Robert Knight of Guilderland, New York, regarding his experience with keyboard problems, that is worth passing along.

"...(I have had a problem), specifically either multi-printing of a letter on a single keypress or no action at all on a keypress. I too have been to the dealer on three occasions for this problem and have been charged for one decoder board, the repair of a decoder board, and finally a recheck at no cost. I took the bull by the horns and took the keyboard off when I seemed to find that the reseating of the connector appeared to solve the problem temporarily. Cleaning the connector contacts seemed to improve the condition for awhile but did not solve the problem.

I checked every solder connection on the printed circuit side of the keyboard and I found three broken connections, two on keys and one on the wires that lie on the board. I soldered these connections about six months ago and have not had any problems ever since. Before paying for a decoder, I would recommend getting a 10% magnifying lens and carefully check those solder joints."

- Q. I use the Pascal language with my Apple][+ and EPSON MX-100 printer. I have a CCS 7710B asynchronous serial interface but cannot print from Pascal. Can you advise me?
- A. Pascal should automatically recognize the CCS card as a serial interface if it is plugged into slots 1, 2, or 3. To be used for the printer output function of Pascal the card must be in slot 1. You should have no problem if this is the case. In the Pascal system, slot 2 is reserved for a modem, and slot 3 is used for a terminal (or an 80-column card).

- Q. My problem concerns the Pascal error #253, "procedure too long". When I write a program in Pascal, everything is fine until it gets long, then I get the "procedure too long" error even if there is no procedure in it. When I get the error I can eliminate it by reducing the size of the program. Often I can make it run just by taking out 1 or 2 characters. I have seen programs many times longer than mine so the real problem isn't length. Any help you can give me with this problem would be appreciated.
- A. Apple Pascal has an internal limitation of 1200 words (2400 bytes) of object code per procedure. Your entire program is a procedure and is causing the "too long procedure" error. The solution is to break up your program into a number of smaller procedures. You can have a lot of small procedures as long as each procedure is smaller than 1200 words of object code. (Object code is what the system produces on compilation of the source code that you type in.)
- Q. I have the new Macintosh computer and Imagewriter printer. The printer works fine when I use the high resolution character printing mode from MacWrite, but any other combination, such as using MacPaint, produces garbage on the printer.
- A. Some early model printers were shipped with a defective cable. Pin 20 was clipped off on the printer end with the expectation that the XON/XOFF protocol, rather than DTR, would be used with the printer. See your Apple dealer to get a replacement cable.
- Q. I have an Apple][(Integer Basic in ROM), and a 16K card, generally used to contain Floating-point Basic. I've noticed that several programs on the market specify that one needs an Apple][+ in order to run their software. More importantly, ProDOS does not support Integer Basic. What alternatives do I have? For instance, can I purchase the Floating-point ROM set, and simply substitute them for the Integer ROMs? Or, can I purchase a Floating-point Firmware card and still be able to use my 16K card? And, who sells it?
- A. You can plug the Floating-point Basic (Applesoft) ROMs right into the motherboard of your][without any other modifications and have the functional equivalent of an Apple][+. If you purchase a firmware card I still recommend that you put the Applesoft ROMs on the motherboard, and if you wish you can put the Integer Basic ROMs on the card. And, yes you can use both the firmware card and the 16K card. The best way to do this is to put the 16K card in slot 0 and put the firmware card in another slot. Slot 4 is a good choice because the switch on the back of the card can fit through the slot in the case. For more information on using the firmware card see Dave Morganstein's article "Using Firmware Card in Slot 4", which appeared in the November 1981 issue of the Washington Apple Pi Journal and in the May 1982 issue of Call-A.P.P.L.E. Since the Applesoft ROMs are copyrighted you will have to get them from an authorized Apple dealer.

contd.

MICROMASTER

The MicroPower™ System for Applesoft Programmers

Applesoft is easier to use than most computer languages. But Applesoft is missing commands like "print using" found in other versions of BASIC. MicroMaster lets you keep the ease of programming in Applesoft, while adding powerful new commands. A few of them are:

&PRINT - a versatile "print using" command that formats numbers quickly and easily. It remembers the last format you gave it; and allows you to use the full syntax of the PRINT command (including strings, SPC(), TAB(), commas and semicolons).

&INPUT - "input anything" reads strings -including commas, colons, quotation marks
and other punctuation -- from the keyboard
or a disk text file. When INPUTing to a
numeric variable, you can type the number,
or any valid Applesoft formula.

&TAB, &CEOP, &CEOL - Tab, clear to end of page, and clear to end of line commands that work on both 80 and 40-column screens.

&STORE, &RECALL - STORE and RECALL values of any array with binary disk file speed. Much faster than using text file commands.

&SUBSTR - finds one string inside another string at machine language speed.

&UNDIM, &SWITCH - undimension or switch arrays without clearing other variables.

&FRE - fast routine collects Applesoft string garbage in an instant.

&" - "run anything" command knows from the file name you give it whether the file should be RUN, BRUN, or EXECed.

&APEEK, &APOKE, &MPOKE - APEEK and APOKE commands handle 2-byte values, and MPOKE makes it easier to poke machine language routines into successive memory locations.

&GOTO, &GOSUB - GOTO and GOSUB to variable names instead of meaningless line numbers.

&ERRMS - print error messages without halting program execution.

&MERGE - a merge that works on machine language as well as Applesoft programs.

HOW MICROMASTER WORKS:

MicroMaster operates a subroutine library in your computer's memory outside your program. You can use the subroutines we provide, and also add your own subroutines written in either Applesoft or machine language. In addition to calling any library subroutine by name, your program can at any time delete subroutines from the library, load more subroutines into the library from disk, or rename subroutines.

You can use MicroMaster as a library for subroutines you use in your programs (without having to add the code to each program). And you can divide your Applesoft program into segments, and execute each segment as a library routine. For example, execute your program's start-up segment as a library subroutine, and then delete it to make room in memory for large arrays or the later segments of your long program.

MicroMaster works with Applesoft on an Apple II+ or //e with at least 48K of RAM, and DOS 3.3 in its normal location. It works alone, or jointly with your favorite editor (e.g., GPLE or CRAE) and programming tools (like RENUMBER or APA).

MicroMaster brings you over 50 commands! No copy protection to keep you from using it with all your programs. Full after-purchase support, including a periodic newsletter. MicroMaster is available now for \$75 (add \$3 shipping and handling, Maryland residents add 5% sales tax).

MICROPOWER, LTD.

Call (301) 495-2933 today We take VISA & MasterCard 1100 East-West Highway Silver Spring, MD 20910

MicroMaster and MicroPower are trademarks of MicroPower, Ltd.

Apple and Applesoft are registered trademarks of Apple Computer, Inc.

- Q. How can one write a format file to change parameters (e.g. change margins) for the Imagewriter printer?
- A. A format file as defined by Apple, contains control codes that set up the printer for specific jobs. It is not a different kind of file but rather a text file that can be used with a word processor or even a Basic program. When your turn on your printer (any printer, not just the Imagewriter) it sets certain default printing characteristics, i.e. 6 lines per inch vertically, 10 characters per inch horizontally, unemphasized or regular characters, left margin at zero, etc. Suppose for example that you are using your word processor to type letters, and you always want the printer to print in the 12 character per inch mode with a horizontal tab at column 50. You could keep the appropriate control codes in a file that loads into your word processor. If you keep the codes in a separate file you won't have to type them in each time, just load the file, print it and presto your printer is initialized. Or, you could write a short Applesoft program to setup the printer and then this would be your format file. The following program will set the Imagewriter to 12 characters/inch with a tab at column 50.

100 PRINT CHR\$(4)"PR#1" : REM FOR PRINTER IN SLOT 1
110 PRINT CHR\$(27)"E" : REM SET 12 LPI
120 PRINT CHR\$(27)"(050." : REM SET TAB
130 PRINT CHR\$(4)"PR#0" : REM TURN PRINTER OFF

While we're on the subject a short tutorial on printer control codes might be worthwhile. I get a fair number of questions of the type, "How can I set my printer to ---- from Applesoft" or "...from my word processor". To operate the advanced features on most printers you need to send one or more control codes and possibly a character or two to the printer. In the above example to set the printer to 12 lines per inch the manual says to send ESCAPE E. In the Applesoft Reference Manual in the printer manual) the ESCAPE control (also code is found to be ASCII code 27. Thus to send ESCAPE E from Applesoft PRINT CHR\$(27)"E". Sometimes the printer manual will just give you code number but not the name. This is no prol from Applesoft; the CHR\$ function works with the number not the name. Most word processors however have a special method for embedding control characters in the text. For Apple Writer //e you first press Ctrl-V; then any control character you type, ESCAPE for example, will be entered into the text rather than being treated as an Apple Writer com-mand. (ESCAPE is the key labelled ESC on the Apple keyboard. Apple Writer II works the same way as Apple Writer //e for all control characters except ESCAPE must be pressed 3 times from Apple Writer II to enter it once into your text.) must then press Ctrl-V a second time after you have typed the control character to get back to the regular text mode. For the above example you would type this sequence in Apple Writer //e: ESCAPE, Ctrl-V, E. This is fine until you run across a printer manual that says to do underlining send the following characters, CHR\$(27)"X". What they are telling you is what the Applesoft command is to set the printer, not what you should type into your word processor. The CHR\$ is an Applesoft function that prints the ASCII code enclosed in the parentheses. You need to find how to print code 27 from your word processor. This will probably require that you look the code up in an ASCII table (see your Applesoft reference manual) to find what keys to press on the keyboard. In this case we already know that code 27 is ESCAPE. For Apple Writer //e you would type: Ctrl-V, ESCAPE, Ctrl-V, X, with no spaces or punctuation between the For Apple characters.

- Q. Should the disk drive door be left open or closed when not in use?
- A. I am sure that no matter what I say someone out there will take the opposite viewpoint. Seriously though, if you leave your computer on all the time and leave a disk in the drive with the door closed, then if there is a power failure when the computer comes back on it will boot DOS instead of turning on the drive and running forever. On the other hand if you are referring to closing the door when the computer is turned off I am of the opinion that in a reasonably clean environment the disk drive door should be left open. Closing the door with no disk in the drive lets the pressure pad which is coated with oxide residue and other garbage come in contact with the read/write head.
- Q. Why can't I do double Hi-res graphics on my][+. From all I have seen it requires extra memory, but not 64K of it . Is there some way to superimpose both HGR and HGR2 screens at once or preventing the Apple from skipping each other line?
- A. In addition to the extra memory in the //e to do double Hi-res, the graphics circuits have been modified. There are actually two Hi-res 1 screens and two Hi-res 2 screens in the //e (with the 64K extended memory) and both Hi-res 1 (or Hi-res 2) screens can be displayed simultaneously to produce 560 X 192 resolution graphics. In your][+ the circuits are not designed to display both Hi-res screens at the same time, it's one or the other.

However some interesting double Hi-res effects can be done on the][+ if you realize that turning on the color-shift-bit (the eighth bit) shifts the dots on a monochrome monitor a half-bit position to the right. If you were to plot on Hi-res screen 1 with HCOLOR=3 (or 1 or 2) and plot on Hi-res screen 2 with HCOLOR=7 (or 5 or 6) and then rapidly switch the screen being displayed on the monitor back and forth between 1 and 2 (this would have to be done from machine language) you would have 560 X 192 resolution.


- Q. I am trying to interface an Apple /// to the Telex I Service. (Telex I assumes that the terminal is a Teletype using 5-hole punch tape.) I have written the necessary software to communicate with Telex I in its "5-level Code", but I am unable to get the Apple ///'s RS232 Driver to send 5 data bits or find a modem that can work with 5 data bits. Any suggestions?
- A. First let's deal with the modem problem. The electrical signals generated by a computer are not compatible with the telephone lines. A modem is simply a circuit to convert the computer signals into tones that can be sent over the telephone. The number of data bits, stop bits, or whatever are of no concern to the modem. You do have to worry about the speed with which the data is sent; however Teletypes communicate at (yawn) 110 baud so that any 300 baud modem (the most popular kind) is more than fast enough for you.

Your problem boils down to not being able to get the Apple /// to output 5 data bits and this is a limitation of the Apple /// RS232 Driver. One way around this would be to buy an RS232 serial card capable of 5 bit operation, but as far as I know such a card doesn't exist. Another solution is to talk to the Bizcomp modem people, they have a soft-

ware program written for the II that uses the game I/O port to drive the modem and does not require any serial card. It might be possible to modify this for use with the ///.

- Q. In regard to the BSAVE command, the length parameter can not exceed 32767. If a file exceeds this length it must be split into 2 files and then saved separately. Is there any way to get around this restriction so the file can be saved under a single name?
- A. Sure, change memory location \$A964 in DOS from \$7F to \$FF. From Applesoft this can be done with POKE 43364,255. This changes the range attribute table in DOS to allow binary files as large as 65535 bytes.





Response to parad was terrifie. Let's Rep # 49 25 price I more worth.

introducing

RECORD MASTER

THE COMPLETE DATA BASE PROGRAM FOR APPLE COMPUTERS - ONLY \$49.95

RECORD MASTER is a full-featured data base program. Use it for addresses, bills, collections, employee data, inventory, investments, sales, student records, or any other data which need order and control.

		
COMPARE FEATURES	RECORD Master	OTHER
750 records - 38 fields	J	
100 characters per field	J	
5 field types - alpha, date,		
numeric, dollar, computed	J	
Search: and/or, <, =, >, not =	J	
Wildcard & substring search	J	
Bulk change/update	J	
Duplicate record check	J	
Complete report formatting		
and print capability	J	
Mailing labels - up to 5 across		
3- and 4-line addresses	J	
Sort 10 fields simultaneously	J	
Ascending or descending sorts	J	
Arithmetic functions: count,		
average, +, -, x, /	J	
Complete Editor: add, change,		
delete fields.	J]
Merge and pack files		
Password protection	J	
64-page detailed manual; indexed	4	
Unprotected disk	1	<u> </u>
Menu driven, error trapped	7	
DOS commands. Standard text files	J	
No disk swapping. 1 or 2 drives	J	
Multiple files on a disk	J	<u> </u>
Easy to learn and use	J	
PRICE	\$49.95	

And there's much more! RECORD MASTER, under development and test for two years, has all the features of programs costing hundreds of dollars. Yet, you can order it now at the low, introductory price of \$49.95, plus \$1.50 for shipping/handling. Maryland residents add 5% sales tax. For the Apple II+/e. Requires at least 48K.

send check or money order to

384-7875

BRIDGET SOFTWARE CO. 1309 CANYON RD. SILVER SPRING. MD 20904

EDUCATIONAL SOFTWARE THAT WORKS by Raymond H. Hartjen

You have read about software exchanges, and you are undoubtedly aware of the high cost of commercial software. Now there is another source of educational software that is low in cost and carries with it the assurance, through statistical documentation, that it has made a significant difference in the educational progress of children. The name of this resource is the National Diffusion Network (NDN). It is supported with your tax dollars and is part of the U.S. Department of Education. The primary function of the NDN is to identify high quality educational programs and assist interested schools in the process of locating and adopting programs that have a proven track record. These validated programs are available to any school in the USA at a cost that one Principal termed, "almost free". The NDN's most repeated goal is to eliminate the reinvention of the wheel.

Today the NDN has funded a dozen computer software programs to enable the originating schools to disseminate (market) their materials to any interested public and private school in the nation. In addition, another group of twenty schools with validated programs has recently completed applications to compete for funding in order that they may also disseminate their materials. The current cluster of 12 computer software programs includes one in computer literacy for middle school students, seven in various dimensions of basic skills, three in the administrative use of computers, and one in special education.

There are several dimensions of the NDN that distinguish it from other sources of software. Most of the NDN programs involve much more than a disk and a student manual. They represent complete teaching systems. Some include teacher guides, student work books, validated pre and post tests, wall charts, etc. Some are limited to a specific computer; others can use any computer available. Some programs are even adapted to meet local school needs. In almost all cases, the school or district must receive training in the various dimensions and components of the program. Follow-up services are also provided to help the school through the start-up periods and afterwards when the school is faced with teacher turnover problems.

This might sound rather burdensome, but an example, for instance, Computeronics, will help to enlighten you. This program was created by a group of talented educators in Tallahassee, Florida. It consists of twenty-five hours of training in Problem Solving with Computers and fifteen hours of training in Computers in Society. (The times noted refer to student course hours.) The training time for teachers is two full hours.) The training time for teachers is two full days. This time is spent working through the student materials and computer exercises. In order for the training to be effective, the site must have at least one computer for every three teacher trainees. The number of trainees cannot exceed thirty teachers. The two days of inservice is designed to provide an uninitiated teacher with sufficient experience in computer programming and the student materials to enable her/him to feel comfortable leading her students through the program. The recommended classroom ratio of computers to students is eight to one. The Computeronics program is not dependent on any specific computer to function but may, in fact, be used with any computer that can be programmed in BASIC. Educators who have had experience with other computer literacy training comment that the Computeronics training far surpasses other programs they have attended.

Finally, the NDN has set in place personnel in each state to assist in the search and acquisiton of these programs. State Facilitators have been funded to provide service to the educators of their respective states on the model of the agricultural extension agent. In states where there has been a great amount of interest in any particular program, the State Facilitator arranges to have a local educator trained as a certified trainer in that program, thus elimiating the need to arrange for the travel of trainers from the originating site. For instance, Maryland has its own trainer for the Computeronics program. This certified trainer has a strong background in computers and has conducted numerous workshops within the state, in adjoining states, and as far away as Illinois.

The National Diffusion Network offers a unique alternative for the acquisiton of well developed computer software curriculum materials and programs for running an effective school. The materials are low in cost and have been demonstrated to be effective in teaching students.

Information about the NDN may be obtained from Dr. Raymond H. Hartjen, the Maryland State Facilitator and Executive Director of Educational Alternatives, Inc. A brochure describing the twelve validated computer technology programs is also available from Educational Alternatives, Inc., P.O. Box 265, Port Tobacco, MD 20677. Please send \$1.00 to cover postage and handling.

EDSIG NEWS by Peter Combes

EDSIG Calendar

Tuesday, May 1, at 7.30 p.m.

"Applications of Commercial Software in Education" --Betty Manchak and Gloria Seelman of the Montgomery County Public Schools System discuss various types of programs available in MCPS, and how they can be used in classrooms and in management.

Tuesday, June 5, at 7.30 p.m.

- "Are There Computers After Feminism?" Mary Brown chairs a discussion of:
- the differences in how girls and boys approach computers.
- how to interest women and girls in using computers.

Come prepared to discuss your experiences.

All EDSIG meetings are held in the Auditorium, Building B, of the Uniformed Services University of the Health Sciences, on the campus of the National Naval Medical Center, 4301 Jones Bridge Road, Bethesda, MD.

DISABLEDSIG NEWS by Jay Thal



DISABLEDSIG MAY MEETING
THURSDAY, MAY 10, 1984, 7:00 P.M.
Chevy Chase Community Center
Connecticut Ave. & McKinley St., NW, D.C.

In part it seemed like a convocation of speech therapists, but there were also engineers, computer experts, teachers, and parents of learning disabled children at the DisabledSIG's April 12 meeting. It was one of our largest meetings ever, due in part to the interest engendered by the earlier meeting with Laura Meyers (reviewed elsewhere in the Pi), and the speaker of the evening.

Dr. Sally Blackstone, of Baltimore's John F. Kennedy Institute spoke on the subject: Prescribing Communication Aids for Handicapped People. Though the flexible Apple][is often one of the considered aids, good practice and the application of engineering models take precedence.

Dr. Blackstone sees the computer as a device which can aid communication, but not a true prosthesis which can overcome a deficit. After all, as an augmentive device, especially through speech systhesis, it can only reach speeds of about 25 words per minute - slow compared to the spoken word. It also fails in that it cannot send the social signals, like body language can, which repair communication breakdowns. Important, too, in prescribing a computer as an aid are factors such as: communicative dissonance (where needs outweigh abilities), environmental considerations (including family stress with the technology), portability, durability, and cost.

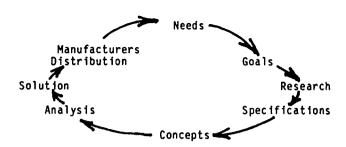
Dr. Blackstone shuns the myth that the prescription of a communication system means that one has given up efforts to gain speech. To the contrary, the aid gives power and the power allows the patient to reach deeper within to often attain speech. Also discounted is the myth that there is one best system - and patients often have two or more aids prescribed for given settings.

Prescription is an attempt to find appropriate technologies and the evaluation must take into account the person, the environment, and the system. Factors in personal evaluation include: motor and cognitive abilities; visual and hearing discrimination; vocational goals and leisure activities; the state of dissonance; and, the person's strengths. Environmental considerations are: the family situation; who are the communication partners; funding; and community resources.

Finally the system must be reviewed in terms of the types of inputs and outputs needed, the availability of software, power supply, and whether to use a dedicated system or an off-the-shelf and modified one.

EVALUATION MODEL

Obviously included in the loop shown below are avenues for feedback, since the patient and technology are constantly changing. Also, product and funding availability factors change, and when you actually try things out they may not work the way the brainstorming sessions thought they might.



In the example Dr. Blackstone presented that night the Apple was not the immediate choice - it lacked the portability needed, and cost too much. The immediate choice was a Sharp Memowriter - the Apple was targeted for future use as a workstation when funding and other environmental considerations fall into place.

Dr. Blackstone recommends that persons interested in the process of evaluation read Greg Vanderheiden's article in the Summer 1983 issue of Rehabilitation World. She can be reached at the John F. Kennedy Institute, 707 N. Broadway, Baltimore, MD 21205, phone (301) 522-5450.

AN ADDITION TO OUR LIBRARY

Dr. Theresa Rosegrant, of Arizona State University's Department of Elementary Education has sent us democopies of her Talking Screen Textwriter Program. The program is a word processor for children using an Apple and an Echo II speech synthesizer. Dr. Rosegrant is known for her work with exceptional children, some of which was described in the February 1984 issue of the Smithsonian.

We have placed one of the demo-programs with a school for special education for evaluation. The results of the evaluation will appear in a later issue of the WAP Journal. The other copy will be in our office for review. Further information regarding the program can be obtained by writing: Computing Adventures, Ltd., P.O.Box 15565, Phoenix, Arizona 85060.



A Unique Summer Experience For Your Child

Computer Programming in
BASIC and LOGO
Computer Graphics and Music
Word Processing
Daily Swimming and Sports
Art, Music, and Creative Writing

Session I July 2-13 Session II July 16-27

> • BETHESDR • SILVER SPRING

• GRITHERSBURG • ARLINGTON -elf-

986-4929

A MEETING WITH LAURA MEYERS by Jay Thal

On April 3, 1984, the Education and Disabled SIGs held a joint meeting. And, what a meeting it was! Those of you who missed it, missed a presentation of great importance. Moreover, you missed Laura Meyers.

"So who is Laura Meyers?", you ask. Too eastly someone might answer: "She's a PhD in the field of linguistics who works with disabled children." she is more than that - part prophet, part iconoclast, she is achieving success teaching children who have been labeled unteachable.

Conventional wisdom sees the disabled as a breed apart, struck by some, often inexplicable, fate that has effected them physically, mentally, or emotional-Conventional methodologies try first to remedy the perceived problem, make the patient whole so that they can reenter "our" world. But, since the disabled cannot regenerate limbs or make up for some of their deficits, society generally views them as second class citizens. A large part of disablities is a social construction - we think of people in casts differently than we do people in braces!

And the loss is never so tragic as when we label a child disabled - the tag lasts a lifetime. Abilities are obscured by the apparent problems. Expecting less, we demand less and the child is never challenged to his or her full potential. Many professionals, therapists, and families in turn succumb to the myths.

"So what", you say, "does this bit of philosophical musing have to do with Laura Meyers?" Well, let me tell you. Laura Meyers believes, along with some others, that ALL children develop along certain ageappropriate patterns. While it may be an oversimplification, disabled children are no different. It is just that their disabilities add a dissonance to their lives, and the lives of those around them, and well meaning "help" further retards their development. To overcome that dissonance Meyers uses microcomputers. She works with infants; children with Down's syndrome; cerebral palsy; and, other medical involvements. She uses speech synthesis for children without language. instead of waiting for the children to independently develop their physical skills so that they can be trusted on a sensitive machine like a computer, she finds that the children's physical controls improve BECAUSE they are using the computer.

The computer gives the children control over their environment - it gives them speech, and Meyers says: "They understand immediately that the computer is giving them control over their own meaning." But it does not end with synthesized speech. Children who had few utterances, of whom questions were raised regarding their cognition of words, start talking. Given the power, the children strive for power beyond that which the computer can give them - the power suppressed within them. It's the "power principle": the intervention empowers the learner to perform meaningful projects that could not be done without it. (1)

Once the suddenly learned skill is internalized, the computer can be "discarded" for that particular purpose. It is a principle which Meyers refers to as Scaffolding: a supportive tool that extends the child's skills, thereby allowing the learner to accomplish a task not otherwise possible (2) plish a task not otherwise possible. (2)

its more than just theory. We saw it in operation through videotaped replays of some of Meyers'

Meyers uses an Apple][, with an Echo II sessions. speech synthesizer and a touch sensitive board. Technologically, it's nothing new but the approach and the critical software element are. With the assistance of Anthony Villano and Jim Day, both programmers, Meyers developed software called "Programs for Early Acquisition of Language" (PEAL).

"Child's play" is an often misunderstood term. It is the work of children, the learning of childhood. PEAL applies the power of play to teach children who cannot play in conventional ways. Play is meaningful, it is a preparation - doctor, explorer, and (unfortunately) warrior - even emptying the contents of mother's purse. Based upon the dynamics of culture, PEAL applies the added principle of Cultural Resonance. (3)

With these and other principles in mind, Meyers and PEAL turn the computer into a unique language prosthesis which provides:

- ACCESS through special keyboards & switches.
 SPEECH for non-oral or the speech-delayed.
- 3. READING reinforced with speech for non-readers.
- 4. WRITING letters and words voiced as typed.
- 5. PRINTING hard copy for those who can't control a pencil.

For those of us who have been seeking software for children who learn differently, PEAL appears to have secured the beachhead. It is now for Meyers and others to push the front lines forward. Needless to say, this writer, as well as the rest of the large audience, was impressed. Laura Meyers can be reached, for further information, by writing her at PEAL Software, 1725 Promenade, Suite 323, Santa Monica, CA 90401.

Several recent articles on Meyers are:

"Putting computers into the hands of Trachtman, P., children without language", Smithsonian, February 1984.

Ray, C., "Breaking the Silence", Softalk, April 1984.

References:

- (1) Papert, S., Mindstorms; Children, Computers and Powerful Ideas, Basic Books, 1980
- (2) Greenfield, P. and Smith J., The Structure of Communication in Early Language Development, Academic Press, 1976
- (3) Papert, ibid.

Additional References:

Gliedman, J. and Roth, W., The Unexpected Minority: Handicapped Children in America, Harcourt Brace Jovanovich, 1980.

Meyers, L.(Guest Ed.) "Augmenting Language Skills with Microcomputers", Seminars in Speech and Language, Vol. 5, No. 1, March 1984.

Meyers, L. "Unique Contributions of Microcomputers to Language Intervention with Handicapped Children", ibid.

Silverman, F., Communication for the Speechless, Prentice-Hall, 1980.

PLAN AHEAD

See...Shop...Save Washington, DC Computer Showcase Expo



SET ASIDE THESE DATES

May 3-6, 1984 • Washington, DC Convention Center

Thursday, Friday and Saturday — 10 am-7 pm • Sunday — 10 am-6 pm

COMPUTER SHOWCASE EXPO . . . the computer show designed specifically to help local area business owners, corporate managers and professionals do business more efficiently and profitably through the utilization of personal computers and small business systems.

Hundreds of Personal Computer Products on Display

Come. Compare. Buy. Learn from the experts. Leading local, regional and national suppliers exhibit a broad selection of the computers, related products, small business systems and services you want and need. SAVE HUNDREDS OF DOLLARS ON "SHOW SPECIALS" at Washington, DC's COMPUTER SHOWCASE EXPO!

ADMISSION: Adults \$7.50 — Children (accompanied by an Adult): \$2.50 (Bring this ad to the Box Office to receive \$2.50 off the Regular Adult Admission price of \$7.50)



THE SMALL COMPUTER COLLEGE. . . . Informative seminars presented to help potential buyers identify needs in order to purchase computer systems and software.



Register to be eligible to win a personal computer.



For more information (305) 484-6800

Presented by THE INTERFACE GROUP Inc. World's leading producer of computer conferences and expositions 300 First Avenue. Nection: MA 02194. Telephone (617):449-6600. Regional Office: 4700 North State Road 7. Suite 121. Fort Lauderdale: FL 33319:305: 484-6800.

LOGOSIG NEWS by Nancy C. Strange



TURTLE TRACKS

LOGOSIG SCHEDULE

April 28 -- Logo Project Teams May 5 -- LOGO IN OUR SCHOOLS

(Time Change, 9:30-12:00)

June 23 -- to be announced July 28 -- LOGO CELEBRATION

LOGOSIG HOLDS ROUND-TABLE DISCUSSION FOR TEACHERS

The LOGOSIG is sponsoring a special meeting "LOGO in Our Schools" on May 5, 1984. Representatives of the area public schools will make up our panel, who will discuss how they are using computers and Logo.

LOGO IN ARLINGTON (by Jo Winkelmann)

LOGO experiences in Arlington, VA are so new that currently no rumblings are heard to "grade" the process. LOGO programs are as diverse as the staff. Educational leadership needed to begin staff development courses was provided by the Elementary Principals Task Force on Computers and a parent. To date, 49 staff members (pre-school, elementary, junior high and high school teachers, librarians, teachers aides, etc.) have been introduced to LOGO in a three-hour graduate level course taught by C. Diane Martin and Rachelle S. Heller. The model is designed to encourage staff to present LOGO to children as they themselves learned the philosophies and the language.

Each of the 19 elementary schools has Apple //e computers and APPLE LOGO. At least one teacher from 18 elementary schools has participated in INTRODUCTION TO LOGO FOR EDUCATORS. LOGO is also available at the Career Center on hard disk with a Corvus/Omninet system.

For the most part, computers are mobile (on carts) and computer instruction occurs within the classroom setting. LOGO has been used to reinforce principles of mathematics as well as to learn poetry. LOGO is also found outside the classroom being used in creative ways; a dedicated librarian provides LOGO experiences before and after school for children.

Currently in the planning stages is a summer LOGO workshop to be held at Taylor Elementary School for 30 staff and 60 children who will be entering grades 5 or 6 in the Fall of 1984.

Children are motivated and staff are enthused about the potential of LOGO as a teaching tool.

LOGO VIRUS by Ron Murray

Ron writes the first of a multi-part article on Logo Virus concepts. In it he shares how to use the DEFINE and NAME Logo commands to Change, Insert, Copy, and Delete elements from a list and therefore from procedures. The reader is encouraged to try his FOR THE READER assignment (the answer will be given next month). Anyone interested in learning more should come to the LOGOSIG meeting and attend Ron's advanced project team.

Logo Virus, or: I Have A Code In My Nose (part I)

This month's article is not derived from random

thoughts collected while watching "The A Team" on television, but from ideas accreted while recovering from a bad head cold.

THE SITUATION

In the midst of antihistamines and kleenex, I began to think about how viruses (the source of my misery) work their wiles on other organisms. Viruses have been referred to as "parasites at the genetic level". When a virus enters a cell, it breaks down, releasing its chromosome(s) into the cytoplasm of the unfortunate cell. This chromosome serves as a template to direct the synthesis of new viruses. The virus manages this feat by providing a new set of instructions to the machinery responsible for the functioning and reproduction of a cell. The infected cell manufactures copies of the virus rather than doing what it's supposed to do. This creates problems for the cell as well as for the organism of which the cell is a part. The study of viruses provides an interesting view into genetics and provides an opportunity for us to think about creating, sending and destroying instructions in a particularly Logo fashion.

A computer program can also be seen as a set of instructions that eventually produce a desired result, much like the sequences of nucleic acids in DNA (DeoxyriboNucleic Acid) eventually direct operations within a cell. When we write and run our procedures we spend some time in making sure that the procedure does exactly what we want it to, with few side effects or surprises. Because this creative process is under our control, we usually don't have to worry whether or not our efforts will be subverted by some smart aleck process that changes our procedures to suit its purposes. That doesn't mean we should not think about how such a thing could happen, or construct procedures that would do so. Pursuing this line will teach us a little about writing procedures that modify themselves or other procedures, and that can work behind the scenes to produce subtle or fatal "mutations" of previously defined procedures.

We will try to borrow some ideas from genetics, and apply them to a "Logo virus" microworld.

THINKING ABOUT THE TOOL

Think of a procedure as a set of instructions that tell the computer how to accomplish a certain task. A "Logo virus" would be a procedure that somehow alters the instructions of another procedure, for whatever purpose. Our virus might accomplish this by:

DELETING INSTRUCTIONS - The virus might cause the loss of specific or random instructions in the procedure, also yielding "good" or "bad" results.

COPYING INSTRUCTIONS FROM ONE PLACE TO ANOTHER - Though this is not necessarily something a virus might do, there is evidence that copying somehow takes place. Let's include it.

INJECTING A NEW SET OF INSTRUCTIONS - If the virus could place a new set of instructions in the procedure, all sorts of unexpected things could result, even the production of new "viruses".

CHANGING CERTAIN INSTRUCTIONS - The virus might change one or several instructions; though this might not

contd.

immediately produce new viruses, it might predispose the procedure to a successful attack later. It would produce a "better" or "worse" procedure, according to some criteria we will set.

With Logo, we can create an "environment" in which the four activities described can occur, giving the impression of a "Logo virus" infecting certain other procedures in the environment.

SOURCES OF IDEAS

BIOLOGY TEXTBOOKS - A short visit to the nearest biology text is recommended for those of us who have been out of school for a while. I happen to have on my bookshelf another unreadable book titled "the Molecular Biology of the Gene" by Mr. DNA himself, James D. Watson. In such books one can read about the genetic code, the mechanism of infection by viruses, and about genetics in general. They are good sources of ideas, some of which can be "expressed" by Logo procedures.

LOGO REFERENCE MANUAL - A brief review of the Logo Language Reference Manual presents us with a Logo command called DEFINE: NAME: LIST, and an operation called TEXT: NAME. They act to turn lists into procedures (and vice versa) in a way that will allow us to create a Logo virus.

To better explain these two operations, we will first construct a simple procedure:

TO DOUBLE :NUMBER PRINT [HI, MOM] PRINT :NUMBER * 2 END

This procedure requires a number input and prints out the phrase "hi, mom", followed by two times the number that was input. If we typed:

DOUBLE 3

the result would be:

HI, MOM

When we define procedures we usually find ourselves using the Logo editor. Another way to define procedures would be to use the command called DEFINE:NAME:LIST. DEFINE requires two inputs. The first input is the name of the procedure to be defined, and is preceded by a quotation mark ("). The second input is a special type of list: the first element of the list is a list of the inputs, with no dots (:) before their names. If there are no inputs, the empty list [] is used. Each subsequent element of the second input is a list consisting of one line of the procedure definition. This list does not contain END, since END is not part of the procedure definition.

This is how we would create the procedure DOUBLE using the DEFINE command:

DEFINE "DOUBLE [[NUMBER] [PRINT [HI, MOM]] [PRINT :NUMBER * 2]]

As mentioned, the first input ("DOUBLE), is the name of the procedure. The inputs to the procedure are the first element in the procedure definition list, with each line in the procedure enclosed in brackets.

What we have now is a command that lets us define procedures using list processing activities that we have used on other occasions. If we want to have a previously defined procedure placed in this special and useful list form indicated above, we need only use the TEXT operation. The text operation requires the

name of a procedure as an input and returns a list that is organized in exactly the same way as the second input to DEFINE.

So if we type SHOW TEXT "DOUBLE, we get:

[[NUMBER] [PRINT [HI, MOM]] [PRINT :NUMBER * 2]]

SHOW gives us a result with the right number of brackets around it. Compare this result with the second input of DEFINE above.

Now that we know how to change lists into procedures and procedures into lists we can turn to the "virus" problem. It is most useful to think of a procedure as a simple type of list. Procedures that we develop for operations on lists in general will therefore work for lists that just happen to be definitions of procedures.

GENERAL LIST PROCESSING SPECULATIONS: (1)

HOW DO WE DELETE ELEMENTS FROM A LIST

We can construct a procedure that will delete an element from a given position within a list. DELETE :POSITION :LIST will return a list from which the element located at location :POSITION of a given list is deleted. For example:

PRINT DELETE 3 [A B C D E]

returns the list

[ABDE]

• HOW DO WE COPY ELEMENTS FROM A LIST

We can construct a procedure that will copy a word or list from a given place within a list. COPY:POSITION:SIZE:LIST will return a list consisting of:SIZE elements, starting at location:POSITION and moving to the right.

PRINT COPY 2 4 [A B C D E F G]

returns the list

[BCDE]

• HOW DO WE INSERT A WORD OR LIST INTO A LIST

We can construct a procedure that will insert an element in a given position within a list. INSERT :ELEMENT :POSITION :LIST will insert a word or list (:element) at a given location (:POSITION) inside a of a given list.

PRINT INSERT [TEST IT] 4 [A B C D E F G]

returns the list

[A B C [test it] D E F G]

● HOW DO WE CHANGE AN ELEMENT OF A LIST

We can construct a procedure that will change an element in a given place within a list. CHANGE :POSITION.LIST :ELEMENT.LIST :LIST requires three lists as inputs. The first list :POSITION.LIST indicates the locations in the given list where there are to be changes made. The second list, :ELEMENT.LIST contains the elements that are to be placed in the locations indicated by :POSITION.LIST. They must be in the same order as in :POSITION.LIST. The third list, :LIST, is the list to be changed.

PRINT CHANGE [1 3 5] [Z Y X] [A B C D E F G H]

contd.

therefore returns the list

[ZBYDXFGH]

We now have operations that let us delete, copy, insert, and change elements of Logo lists. When we combine these operations with DEFINE and TEXT, we can write procedures that will modify other procedures in the Logo workspace.

EXAMPLES: We will use the procedure DOUBLE :NUMBER above.

DELETE PORTIONS OF OTHER PROCEDURES -

DEFINE "DOUBLE DELETE 2 TEXT "DOUBLE changes the definition of DOUBLE :NUMBER to:

TO DOUBLE :NUMBER PRINT :NUMBER * 2

It does so by deleting the second element in DOUBLE's list of instructions, and redefining the remainder as DOUBLE :NUMBER.

COPY PORTIONS OF PROCEDURES -

DEFINE "DOUBLE COPY 1 2 TEXT "DOUBLE changes the definition of DOUBLE :NUMBER to:

TO DOUBLE :NUMBER PRINT [HI, MOM]

It does so by copying only the first and second elements from DOUBLE's definition list, and redefining that list as DOUBLE.

INSERT PORTION OF PROCEDURE -

DEFINE "DOUBLE INSERT [PRINT [APPLE PI]] 2 TEXT "DOUBLE changes the defintion of DOUBLE to:

TO DOUBLE :NUMBER
PRINT [APPLE PI]
PRINT [HI, MOM]
PRINT :NUMBER * 2
END

It does so by inserting the list [PRINT [APPLE PI]] in location 2 of DOUBLE's definition list, then redefining the whole thing as DOUBLE.

DEFINE "DOUBLE CHANGE [3] [PRINT :NUMBER * 3] TEXT "DOUBLE changes the definition to:

TO DOUBLE :NUMBER PRINT [HI, MOM] PRINT :NUMBER * 3 END

It does so by changing the third element in DOUBLE's definition list and defining the result as DOUBLE.

FOR THE READER!

Figure out this new definition of DOUBLE:

DEFINE "DOUBLE (INSERT (BF TEXT DOUBLE) 3 TEXT "DOUBLE)

IMPLICATIONS AND FUTURE ACTIVITY

These procedures hint at Logo's symbol manipulating power in ways not even mentioned in elementary or intermediate texts or classes. The type of problem is not a typical "computing" problem, like calculating square roots to 1000 or drawing ellipses on the screen. The possible results are not even predictable, but the general outcomes are known. This type of problem is one which cries out for list processing.

Try to do the equivalent of just those four procedures above in any other language (LISP would be cheating). When you come down off the wall, take another look at Logo and come on over to our SIG meeting. Being able to represent definitions of procedures as lists and being able to modify these definition lists with other procedures offers tremendous possibilities for the creation, modification and destruction of procedures by other procedures. The examples above did not even use regular list processing operations, such as first, butfirst, etc.

Play with these procedures for a while and get a feel for their possibilities; the next article will concern itself with the creation of the virus itself, and with the development of a procedure in which it will operate.

LOGO FEATURES USED:

NEW COMMANDS AND OPERATIONS

PPROP ".SYSTEM "BURY "TRUE

DEFINE TEXT

RECURSION

LIST PROCESSING

References:

- The procedures introduced here will be discussed in detail by the advanced Logo group during this month's Logosig meeting.)
- (2) Apple Logo Language Reference Manual.
- (3) The Molecular Biology of the Gene. James D. Watson. W.A. Benjamin, 1970.

TO CHANGE :POSITION.LIST :ELEMENT.LIST :LIST

LISTINGS

```
IF EMPTYP :LIST [OP []]
IF EMPTYP :POSITION.LIST [OP :LIST]
IF EMPTYP :ELEMENT.LIST [OP :LIST]
MAKE "X :LIST
CHAN :POSITION.LIST :ELEMENT.LIST :LIST
OP :X
END

TO COPY :POSITION :SIZE :LIST
IF :POSITION < 1 [OP []]
IF :SIZE < 1 [OP []]
IF (:POSITION + :SIZE) > COUNT :LIST [OP []]
IF EMPTYP :LIST [OP []]
OP COP :POSITION :SIZE :LIST
END

TO COP :POSITION :SIZE :LIST
IF :SIZE < 1 [OP []]
OP FPUT (ITEM :POSITION :LIST) (COP :POSITION + 1 :SIZE - 1 :LIST)
END
```

IF :POSITION = 1 [OP FPUT :ELEMENT (INSERT :ELEMENT :POSITION - 1 :LIST)] [OP FPUT FIRST :LIST (INSERT

TO INSERT :ELEMENT :POSITION :LIST IF EMPTYP :LIST [OP []]

:ELEMENT : POSITION - 1 BF :LIST)]

contd.

END

TO DELETE :POSITION :LIST
IF EMPTYP :LIST [OP []]
IF :POSITION = 1 [OP DELETE :POSITION - 1 BF :LIST]
[OP FPUT (FIRST :LIST) DELETE :POSITION - 1 BF :LIST]
END

TO CHAN :POSITION.LIST :ELEMENT.LIST :LIST

/ IF EMPTYP :POSITION.LIST [STOP]

IF EMPTYP :ELEMENT.LIST [STOP]

LOCAL "NUM

MAKE "NUM FIRST :POSITION.LIST

MAKE "X DELETE :NUM :LIST

MAKE "X INSERT (FIRST :ELEMENT.LIST) :NUM :X

CHAN (BF :POSITION.LIST) (BF :ELEMENT.LIST) :X

FND

TO DOUBLE :NUMBER PRINT [HI,MOM] PRINT :NUMBER * 2 END

G\$

CLASSIFIEDS

DONATIONS WANTED. Apple][or][+ for Garrison Forest School. Call Gregory Cukor at (301) 363-1500. Will provide receipt for income tax purposes.

WANTED. Apple parallel interface board and cable for Paper Tiger IDS-440. Ray Thelwell, 972-1614.

FOR SALE. AJ 830/831 printer, 30 cps, 14 7/8 incarriage. Printer will backspace, underline and double strike. Includes tractor feed, two built-in shelves, 10 black ribbons, 6 colored ribbons (red, brown and blue), 9 different print wheels. Valued at \$1077 current cost. Has been under maintenance contract. \$800 or best offer. Also includes one month free service (by AJ) at your home. Call Lee Raesly, 460-0754.

FOR SALE. TI Programmer electronic calculator with power supply, instructions, carrying case. In mint condition. Make offer. Also, boat 2-way VHF radio, Standard Horizon 78, new in carton. Asking \$400 or best offer. Call Bob, 262-1355, day or evening.

SOLD MY //e, now selling peripherals, programs, books, magazines. Quadram 64K buffer, \$200. Vista 6 megabyte cartridge disk system, \$750. PCPI 6 mhz CP/M system, 128K extra RAM, many programs, \$550. dBase II, \$250. Apple Pascal, \$150. Much more. Lofty Becker (202) 338-5217, evenings and weekends.

FOR SALE. VisiCalc, advanced version for //e. Never used, still factory sealed in plastic, \$200. Bill Cavanaugh, (301) 258-6812 days, and (301) 977-3660 evenings.

FOR SALE. Grappler+ graphics card, like new (bought Xmas '83, got //e with a second one and don't need two). With manuals, etc. Extra bonus: graphics demo software disk. List \$175, will sell \$110 or best offer. Bud Gropper, 384-9150 (home) or 724-7631 (work).

JOB MART

POSITION WANTED

DOCUMENTATION WRITING SERVICE - for computer program authors whose programming skills are not matched by American Standard English writing skills. Fees commensurate with complexity, but with compassion as well. Author of two published textbooks, magazine articles and program reviews. Call Bob, 262-1355, day or evening.

HELP WANTED

PARTTIME TYPIST. Name your hours in a convenient N. Arlington location (near Chain Bridge). Must be a good typist, preferably familiar with Apple CP/M and Word Star, or will train. Call 241-5542.

MINUTEWARE, publisher of the Minute Manual for Apple Writer //e and][+, is looking for someone to do WPL programming. The WPL programming will be included in a WPL Minute Manual product. Must be familiar with WPL, work fast, and be willing to work for royalties based on sales of the product. Call Jim Pirisino, Columbia, MD (301) 995-1166.

UNIX/C PROGRAMMERS/INSTRUCTORS wanted. Please call KRACO, 762-3333.

GRAPHICS SPECIALIST wanted to incorporate sound and animation techniques for educational games. Call Judy Priven at 320-2829.

BYTE Magazine's Book Review Editor, Margaret Cook, is looking for book reviewers. Reviewers get paid \$100 for four to five pages on a technical work. If you would like to be considered, send her an example of your published work, with a resume. If there is a particular book you would like to review, send her that information also. 70 Main Street, Peterborough, NH 03458.

CONSULTING & TEACHING



DATA BASE • WORD PROCESSING
BUSINESS PROGRAMS • ACCOUNTING PROGRAMS
BUSINESS SYSTEMS

• OPERATION PROCEDURES WRITTEN •

PERSONAL TUTORING
CLASSES TAUGHT FOR YOU
OFFICE CENTERED TRAINING

Staff Hand-Holding a Specialty!

Leon H. Rasely, L.C.S.W. LRO

LRO inc. 460-0754

A PAGE FROM THE STACK by Robert C. Platt

As Spring arrives, the WAP software library continues to search for new additions. As you can see from the order form at the back of the Journal, we take every conceivable type of program - including Apple /// and Macintosh programs. Remember, for each disk of software that you donate, you get a free library disk. So, if your Spring cleaning extends to straightening up your disks, donate copies of your creations to the WAP! I will be at the "Disketeria", our sales table, from 9-10 before the monthly meetings to discuss possible contributions.

This month's column covers adapting WAP library programs to run on your printer, donation procedures, and corrections to the inventory program on Disk 104.

PRINTER CONTROLS

Most of the programs in our library will operate on Epson printers. Having never owned an Epson, I sympathize with callers who find that the programs cause their printers to do bizarre things. The following chart will help you convert library programs to run on your printer:

Printer			Prowriter
Function	Epson	Okidata	Imagewriter Apple DMP
17 cpi	CHR\$(15)	CHR\$(29)	CHR\$(27);"0"
Normal 10cpi Emphasis	CHR\$(18) Esc;"E"	CHR\$(30) Esc;"T"	CHR\$(27);"N" Esc;"!"
Emphasis Off	Esc;"F" CHR\$(14)	Esc;"I" CHR\$(31)	Esc;CHR\$(34) CHR\$(14)
Double width Single width	CHR\$(14)	CHR\$(31)	CHR\$(14)

Please note that in this table, Esc means CHR\$(27).

LIBRARY ACQUISITIONS

Given the number of calls I get on the subject, you may be interested in how programs are added to WAP's collection. First, we ask you to submit the program on a floppy disk (or a 3 1/2" disk for Macsoftware.) Your submission need not be orginal, but we ask that you identify its source. For example, you might have a useful program that you typed in from a magazine. Some magazines like Softalk have generously given us permission to distribute their programs. But other magazines, such as Nibble, who actively sell disks to accompany their listings, are generally unwilling to give us permission. In general, we also try to avoid disks purchased from other clubs. The reason for this is that we need their permission to distribute their materials, and we already have an exchange arrangement with most of the major Apple user groups. But if you have made an improvement on either a program from the WAP library or from some other club, we welcome it.

When you submit your contribution, we ask you to fill out a simple questionaire telling us about the programs and also to sign a copyright license which gives WAP permission to distribute your material. (We've just redesigned these forms on the Mac to improve their appearance.)

All submissions are routed to a librarian for review. I review the DOS and ProDOS contributions, Mike Hartman handles Pascal, and Kit Leithiser and Dave Neumann get CP/M disks. Tony Anderson and Ron Grognet have volunteered to review Macsoftware. The reviewer uses

the following criteria:

- 1) Is it already in the library?
- 2) Does the program run?
- 3) If there are bugs, can they be easily fixed?
- 4) Does the program have a copyright notice? Do we have permission to distribute the program?

I also try to give priority to programs which accompany articles in the WAP Journal, so as to save members the trouble of rekeying from Journal listings. In general, WAP has not been very selective in deciding which programs to include in the library. Nor can we guarantee that our quick check of a program means that it is bug free.

That is where you can help. If you have a problem with a library program, please fill out an "Error Report Form." You fill find the form in the back of your New Members Reference Book or at the WAP Office. If you give us enough details, we will contact the program's author and try to get the program fixed.

Remember that we are trying to expand the scope of the library and to fill up theme disks. For example, I am currently trying to fill a "music" disk and a "game" disk. Help us by donating!

ADVENTURE BUGS

We are fortunate to have a version of the original Adventure game in our library (Disks 114A and 114B). I have never played the game, but I get rave reviews from people who enjoy such games. The problem is that our most recent disks appear to have a variety of errors, either "out of data" or missing Ctrl-D's in DOS commands. If anyone has a functioning or corrected copy of Disks 114A and 114B, please call me so that I can correct this problem.

VANISHING DISK?

Last month, I reported on the debut of Spreadsheet template Disks 90-92. However, Walt Francis' Visi-Column inadvertently included a writeup of Disk 93, the next installment in the series. That disk is still being processed and will be added to the library as soon as possible, probably at the end of May.

DISK 104: INVENTORY

Perhaps the most unusual bug reported to date came from Bob McDevitt, who reports that the Inventory program on Disk 104 does not contain any disk input/output instructions. Sure enough, all disk operations are expressed as comments, rather than PRINT statements with DOS commands. I supplied the required DOS commands, and have the start of a working program. However, this program obviously was not created for the Apple][. (Maybe it was typed from a magazine?) As a result, even with the new DOS commands, a user will want to customize the screen and printer display formats. If someone comes up with a slick format, please donate it to the library.

SPECIAL! Limited Time Only Gemini-10X

Incredible print quality, 120 cps, friction and tractor, dot graphics.



\$289.00



MICRO CONNECTION
LOWEST PRICES AROUND! HERE'S WHY:

. We Don't Play Games with Your Money!

- 1. 3 STORE LOCATIONS
- 2. LARGE VOLUME BUYING
- 3. LOW OVERHEAD
- 4. SUPPORT & SERVICE

SOFTWARE SPECIALS

Prices Good thru April 15, 1984

Tax Advantage — Apple\$60Tax Wizard — Apple\$49Tax Preparer — Apple\$192Tax Manager — Apple\$153Home Accountant — Apple\$59The Handler\$110

COMPUTER HARDWARE

	 DISK DRIVES 		 COMPUTER SYSTE 	MS	• DISKETTES	
1	Disk Drive — Rana	\$279	Franklin Ace 1200 Sys.	\$1,899	Wabash (SS/SD)	\$20
	Dana Disk Drive — Apple	\$239	Corona PC-2	\$2,695	Verbatim (DS/DD) (10)	\$40
	10 MB Hard Disk — Corvus	\$2,295	Franklin Fam. Pac	\$1,099		
		` ,			• PRINTERS	- "
	• MODEMS		• PRINTERS	0-11	Gemini 15X — 120 cps	Call
	H. Micromodem IIe, II+	\$269	Gemini Delta	Call	Grappler + (No Buffer)	\$130
	Anchor — MK XII	\$399	Epson FX80 (160 cps)	Call	Par. Interface	\$79
	Hayes S/M — 300	\$225	Epson 12x80	Call	Grappler + 16K Buffer	\$199
!	Apple Cat II	\$269	Gemini 15	Call	Okidata 93P	\$729
1	Smart Model 1200 — Hayes	\$499	Okidata 92P	\$449		
	COSTULADO		Epson FX100 (160 cps)	Call	• PRINTERS (Ltr. Qu	
	• SOFTWARE	470	-,	Call	Gemini Protype	Call
	Zaxon	\$32	• ACCESSORIES		Gemini Protype Silver Reed — Exp 550	Call \$599
1	Zaxon Master Type	\$32	• ACCESSORIES System Saver	\$69	Gemini Protype	Call
	Zaxon	\$32 \$189	• ACCESSORIES System Saver Applicard + Wordstar	\$69 \$399	Gemini Protype Silver Reed — Exp 550 F-10 (35 cps)	Call \$599
	Zaxon Master Type	\$32 \$189 \$34	• ACCESSORIES System Saver Applicard + Wordstar 16K RAM Card (M/Soft)	\$69 \$399 \$78	Gemini Protype Silver Reed — Exp 550 F-10 (35 cps) • MONITORS	Call \$599 \$1,195
	Zaxon Master Type Multiplan	\$32 \$189 \$34 \$99	• ACCESSORIES System Saver Applicard + Wordstar 16K RAM Card (M/Soft) Computer Desk	\$69 \$399 \$78 \$125	Gemini Protype Silver Reed — Exp 550 F-10 (35 cps) • MONITORS Gorilla GRN — 12"	Call \$599 \$1,195
	Zaxon Master Type Multiplan One-On-One	\$32 \$189 \$34 \$99 \$109	• ACCESSORIES System Saver Applicard + Wordstar 16K RAM Card (M/Soft) Computer Desk 80 col. crd. (Videx)	\$69 \$399 \$78 \$125 \$250	Gemini Protype Silver Reed — Exp 550 F-10 (35 cps) • MONITORS Gorilla GRN — 12" Gorilla — Amber 12"	Call \$599 \$1,195 \$99 \$125
	Zaxon Master Type Multiplan One-On-One Sensible Speller Ascii Pro	\$32 \$189 \$34 \$99 \$109 \$99	• ACCESSORIES System Saver Applicard + Wordstar 16K RAM Card (M/Soft) Computer Desk 80 col. crd. (Videx) Micro-Buffer II — 16K	\$69 \$399 \$78 \$125 \$250 \$179	Gemini Protype Silver Reed — Exp 550 F-10 (35 cps) • MONITORS Gorilla GRN — 12" Gorilla — Amber 12" AMDEK 300G — GRN	Call \$599 \$1,195 \$99 \$125 \$159
	Zaxon Master Type Multiplan One-On-One Sensible Speller Ascii Pro Koala Pad	\$32 \$189 \$34 \$99 \$109	• ACCESSORIES System Saver Applicard + Wordstar 16K RAM Card (M/Soft) Computer Desk 80 col. crd. (Videx)	\$69 \$399 \$78 \$125 \$250 \$179 \$19	Gemini Protype Silver Reed — Exp 550 F-10 (35 cps) • MONITORS Gorilla GRN — 12" Gorilla — Amber 12" AMDEK 300G — GRN AMDEK 300A — Amber	Call \$599 \$1,195 \$99 \$125 \$159 \$165
	Zaxon Master Type Multiplan One-On-One Sensible Speller Ascii Pro	\$32 \$189 \$34 \$99 \$109 \$99	• ACCESSORIES System Saver Applicard + Wordstar 16K RAM Card (M/Soft) Computer Desk 80 col. crd. (Videx) Micro-Buffer II — 16K	\$69 \$399 \$78 \$125 \$250 \$179	Gemini Protype Silver Reed — Exp 550 F-10 (35 cps) • MONITORS Gorilla GRN — 12" Gorilla — Amber 12" AMDEK 300G — GRN	Call \$599 \$1,195 \$99 \$125 \$159

All orders subject to product availability. Merchandise cash prices listed — credit cards 3% extra.

3 FRIENDLY LOCATIONS TO SERVE YOU

Store Hours: 10 AM to 6 PM Monday thru Saturday

DON'T OVERPAY — CALL THE DISCOUNTERS AT:

THE MICRO CONNECTION

320-A MAPLE AVENUE, EAST VIENNA, VA 22180

281-1866

6192 FRANCONIA RD. ALEXANDRIA, VA 22310

971-5800

8228 FENTON STREET SILVER SPRING, MD 20910

495-5960

SIG MAC NEWS by - Ellen L. Bouwkamp



SIG Mac's second meeting opened with a decision to continue to hold the principal meeting after the main meeting and a second monthly meeting on the first Thursday of each month at the Washington Apple Pi office, beginning in May. This meeting will be devoted to programming. Tom Warrick was elected chairman; Ellen Bouwkamp, columnist; and Tony Anderson and Ron Grognet as disk librarians.

The three books available about the Macintosh are deemed by persons who have read them to be valuable primarily to those who are considering the purchase of a Mac. Current Macintosh onwers were advised not to purchase them.

The SIG voted to request from Apple Computer, Inc., a free copy of Inside Macintosh, which describes the Mac's ROM routines. If this request is refused, the SIG will request that Washington Apple Pi purchase a copy for the club library. It is hoped that this will encourage WAP members to write public domain software for the Mac. Currently there are no reference works for the Mac other than Inside Macintosh. The manual gives lots of pictures and a little text but is poorly indexed.

As of the meeting, only MacWrite, MacPaint, Microsoft BASIC and Microsoft Multiplan are available to Mac owners. Sometime this summer a 68000 assembly language assembler/debugger for the Mac will be released. MacBASIC is reviewed in Macintosh! Complete by Doug Clapp. MacPascal, an interpretive Pascal, is also a future programmer's tool.

There are several Apple Certified Software Developers in WAP. They are planning to get together to explore the possibility of a cooperative that will enable members to buy and sell items that WAP cannot buy or sell. For more information, contact Bob Platt at 223-1588.

Michael Esserman, (301) 277-6582, is interested in being contacted by anyone who can help adapt the Mac and its software so that blind persons can use it.

There are two released version of Microsoft's Multiplan, with release dates of January 23 and January 31. The former should be regarded as unreliable, and even the latter has serious bugs in it. To find out the date of a particular version, open the disk, select the Multiplan icon and use the "Get Info" to see when the file was created. InfoWorld rated Multiplan as "excellent."

Microsoft BASIC programs can be edited using MacWrite, then saved as text for execution.

Compuserve's Micronet Apple User Group's (MAUG) Mac/Lisa software and Mac/Lisa hardware are excellent current sources of infomation about the Mac. SIG Mac will attempt to obtain some of the public domain software for the disk library.

Undocumented features of the Macintosh:

COMMAND-SHIFT-1 will eject the disk. By inference, COMMAND-SHIFT-2 is believed to eject the disk in the external disk drive.

The reason file names cannot have a ":" is because "2:" will access the second disk drive.

There is a "Seattle" font, which is 10 point and appears only in some Microsoft programs.

To rebuild a trashed disk directory, insert the disk while pressing COMMAND-OPTION. The machine will go into disk recovery mode to recover files. Alternatively, use the RESET button on the left side of the machine. This is documented in the manual but is not easy to find.

Using the Font Editor, it is possible to save up to 75K of disk space by removing unnecessary fonts.

Creative Logic has announced three versions of FORTH for the Mac. Version 1 will be \$150; Version 2, which will give the user more control over the Mac, is \$250; Version 3 provides a complete tool kit and includes a license to make 250 copies, but it costs \$2,500.

All Sony 3 1/2-inch disk drives Apple gets are currently being used for Macs and Lisas. The extra drive for the Mac will probably not be available until June or later. Davong and Techmar are each reported to be producing hard disks for the Mac. The Mac upgrade to 512K will probably be available in 1985 by exchanging boards out of 128K Macs.

Hewlett-Packard 3 1/2-inch disks are media-compatible with Mac's disks but are more expensive than Apple's and can be used in a pinch.

The meeting closed with a discussion of the advantages of a Mac over other computers. Members reported that women and girls in their households are using the Mac much more than other computers. One Mac owner, new to computers, called his machine "user seductive." Will Mac be a hit because it attracts computerphobics?? &

FREE!

Get your FREE copy of the new IDS catalog of ergonomically-designed Personal Computer furniture.




It's the one "single source" of its kind, with quality selections of every description from more than 20 of the most respected makers in the business. All at a discount off manufacturer's suggested retail prices! If you haven't received your copy, call (202) 333-7502. Or write:



Interior Design Systems 3641 St. Mary's Place N.W. Washington, DC 20007





That's what most people say on their first visit to Software City. Racks of software for business, home, education and recreation. Ready for browsing. Every one discounted. Come See. Come Save!

Programs, peripherals, disks and accessories, plus a complete selection of books and magazines.

SOFTWARE ALWAYS DISCOUNTED



11621 Nebel Street • Bethesda, MD 20852 (301) 468-1001

MACINTOSH <-> APPLE **I** FILE Transfer

by Donald C. Schmitt

What do you do when you want to use an existing spreadsheet or Basic program that you have in Apple][format on your new Macintosh? You don't have two modems to transfer the data, but you do have a serial card in the Apple][. What follows may be just the answer.

I have had an Apple][for about 1 1/2 years and have recently purchased a Macintosh to accompany it. I had developed some spreadsheets on the Apple][that I would hate to type in again and thought there must be an easier way. With an Apple Super Serial Card in the Apple][and a serial port on the Mac, I figured a connection could be made that would provide the answer. I have little experience with serial communications, but I gave it a shot.

The primary reason for all this madness was so that I could use on my Mac some existing spreadsheet models and Macintosh programs I downloaded from Compuserve via my Apple][. I had previously transferred several models from VisiCalc to Multiplan using the Multiplan "Other" mode under "Transfer-Options". And, after loading these models into Multiplan, I saved them again, but this time as a "Symbolic" file under "Transfer-Options" and onto a separate DOS 3.3 initialized disk.

In order to start this project you will need to accumulate several things; all are easy to obtain and use. The "shopping list" will include:

Hardware:

- Super Serial Card or equivalent
- DB 25 male connector (SSC connector)
- DB 9 male connector (Mac connector)
- 7 (or more) conductor cable
- Soldering iron/solder
- Wire stripper/screwdriver

Software

- ASCII Express Pro (or other Apple][terminal software for Mac)
- MacTEP terminal software for Mac (A+ Magazine or Compuserve MAUG)
- Blank initialized Mac and Apple][disks

The steps involve building a cable configured to the two physically different serial connections (see Fig. I). Next, you will have to type in, or in some way obtain, a copy of Dennis Brothers MacTEP terminal program for the Macintosh. This free program has appeared in several versions on Compuserve (GO PCS-51 then area XA4), and more recently in the May issue of A+ Magazine on page 94. You will also need an Apple IL terminal package of some variety. I used ASCII Pro and configured it to my serial card and to send/receive at 1200 baud, 8 bits-no parity-1 stop bit. I turned off most of ASCII Pro's special features and used only those essential for basic communication. Finally, I set the serial card to communications mode (see Fig. 2).

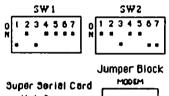
After you have assembled the cable, plugged it into the proper jacks and set the serial card switches as indicated, you are about ready to start communicating. Get your version of MacTEP and set the baud rate to 1200. If you have the A+ Magazine version you will have to change the first four switches of SWI on the Super Serial Card to ON OFF OFF ON so it will operate at 300 baud, as this is the speed that is preset on

Floure 1

DB 9		DB 25
MacIntosh	Function	Apple //
3	Signal Ground	7
9	Receive Data	3
6	Data Terminal Ready(DTR)	20
7	Data Carrier Detect (DCD)	8
8	Shield Ground	1
5	Transmit Data	2
1	Frame Ground	1

Cable conn. between Mac & the Apple //

Figure 2



Super Serial Card switch & jumper block settings.



this version of MacTEP. You will also have to change your Apple][terminal program to 300 baud. Now boot up your configured Apple][terminal program. If all is connected properly and your software is running properly you should be in communication between the two computers. If you have this link you are ready to upload/download files. If not, check over all the previous steps. This method worked the first time I attempted it and I am generally not that lucky.

If your communication link is established and working properly, you are ready to transfer a file to the Mac. Choose the "Send" option of your terminal program on the Apple][and take the steps necessary to prepare it to transfer your Multiplan "Symbolic" or ASCII text file. Choose the CMD-R command of MacTEP and enter a file name of your choice. Push the required key to send the file from your Apple][and you should see the file scrolling happily by on the Mac. When the file is finished being sent, again press the CMD-R key on the Mac to finish the transfer. When you boot up Multiplan on the Mac, choose the "File" window and "Open" option. Load the new file into the spreadsheet using the "Sylk" mode. This procedure has worked everytime for me with only minor cosmetic changes having to be made to the spreadsheet before using the normal Mac Multiplan "Save" method.

The same procedure for transferring Basic programs is used. You should first use a word processor capable of reading ASCII text files to edit your downloaded program from the Apple][, so that it contains only the program lines. Save these programs under individual file names on a separate disk. You would "Send" these files from the Apple][in the same manner used for the Multiplan transfer. MacTEP has a special command for receiving Basic files. Instead of using CMD-R, as you would for standard text, you would sub-

contd.

stitute CMD-B at the start and finish of the file to properly receive the Basic code. Again, this has worked flawlessly and I have saved hours of typing.

It is also very possible to send files from the Mac to the Apple][. This would be of interest to someone who developed, for instance, a spreadsheet or text file on the Mac and now needs it to be used on the Apple][. You would merely reverse the send/receive procedures.

Since I am not an expert in data communications I was quite happy with the results I have obtained. I think it is possible that this project is within the realm of any Apple owner who is beyond the neophyte stage and who is not afraid to "tinker with the mysteries of the machine". I found it quite interesting.

If you have a problem you may drop me a note or call and I will try to help (a SASE would be appreciated). My address is P.O. Box 14, Gettysburg, PA 17325; phone 717-334-3265, 9:30 PM - 11:00 PM. You may also be able to get the aid you require from members of the WAP Telecomm SIG or possibly from a computer dealer who has staff that works with data communications.

Happy Mac'ing &

ROBINS

THE SMALL COMPUTER A

SUPPLIES STORE SHOP BY PHONE

WE SHIP BY UPS

PRICES SLASHED ON RIBBONS!

[B=brand C=compatible]

Epson FX/MX/RX 80 [C] 3.95

Epson MX/FX 100 [C] 9.95

Prowriter/NEC 8023 [C] 3.95

Diablo Hytype 2 Film [C] 3.50

Diablo Hytype 2 Film [B] 4.25

QUME Film [C] 1.90

QUME Film [B] 2.80

QUME IV Film [C] 3.45

NEC 3500/7000 Film [C] 3.30

NEC 3500/2000 Film [B] 11.90

RELOAD YOUR OWN!

Diablo, QUME, NEC 7700)
Film	1.50
Epson 80, NEC 8023.	
Itoh	
Epson 100	3.95

PAPER

Clean Edge 18 & 20... **\$26.95** Labels 3-1/2x15/16 5k..... 16.00 6 Outlet Surge and Spike Suppressor 54.95

PRINT WHEELS

Diablo Plastic	
Diablo Metal \$41	1.50/49.95
Diablo 620	\$11.40
QUME \$	6.40/7.90
Smith-Corona TP-1	\$4.90
Olivetti	\$15.50
Olympia EC	\$26.50
Brother	\$24.95
Daisywheel II	¢27.50
Daisy wince in	327.50
Head Cleaning Kit	
·	. \$15.00
Head Cleaning Kit	. \$15.00
Head Cleaning Kit FLOPPY DISKS	\$15.00 S
Head Cleaning Kit FLOPPY DISKS 5-1/4 ss/dd	\$15.00 \$ \$22.50
Head Cleaning Kit FLOPPY DISKS 5-1/4 ss/dd Sentinel	\$15.00 \$ \$22.50 \$26.50
Head Cleaning Kit FLOPPY DISKS 5-1/4 ss/dd Sentinel	\$15.00 \$ \$22.50 \$26.50 \$29.95

560-5900

8304 Hilltop Road Fairfax, Virginia 22031 (Merrifield Area)

Hours: Monday thru Friday 9-5, Saturday 10-2

\$\$\$ DISCOUNT PRICES \$\$\$

Synetix Disk Emulator 294 K \$510

Monitors

MOINTOIR	Sylietix DISK Emulator 294 K . \$510
Amdek Color 1	Grappler Printer Card (Specify Printer)\$130
Amdek RGB Color II\$425	Buffered Grappler Plus \$182
NEC 1260 (Green)\$120	Amdek Digital Plotter \$600
NEC Color (Composite) \$305	Z-80 Card
Modems	Softcard Premium
	System IIe\$350
D.C. Hayes	Format II\$125
Micromodem II e \$245	Wordstar\$250
D.C. Hayes	Wordstar with Applicard\$325
300 Baud Smartmodem \$220	PBL Personal Investor \$110
D.C. Hayes	Saturn Accelerator IICALL
1200 Baud Smartmodem \$500	Videx Videoterm\$215
	E-Z Ledger (Highlands)\$45
Printers	E-Z Invoice (Highlands) \$45
	E-Z Invoice (Highlands)\$45 Stock Option Analysis Program
Toshiba P1350 \$1550	E-Z Invoice (Highlands) \$45
Toshiba P1350\$1550 Transtar 120P\$470	E-Z Invoice (Highlands) \$45 Stock Option Analysis Program (H & H Scientific) \$250 Stock Option Scanner
Toshiba P1350\$1550 Transtar 120P\$470 NEC 8023\$385	E-Z Invoice (Highlands) \$45 Stock Option Analysis Program (H & H Scientific) \$250
Toshiba P1350 \$1550 Transtar 120P \$470 NEC 8023 \$385 NEC 3510 Spinwriter \$1425	E-Z Invoice (Highlands) \$45 Stock Option Analysis Program (H & H Scientific) \$250 Stock Option Scanner
Toshiba P1350	E-Z Invoice (Highlands)\$45 Stock Option Analysis Program (H & H Scientific)\$250 Stock Option Scanner (H & H Scientific)\$350
Toshiba P1350	E-Z Invoice (Highlands)\$45 Stock Option Analysis Program (H & H Scientific)\$250 Stock Option Scanner (H & H Scientific)\$350 d Base H\$440
Toshiba P1350 \$1550 Transtar 120P \$470 NEC 8023 \$385 NEC 3510 Spinwriter \$1425 IDS Microprism 480 \$480 Okidata Micro 82 A \$380 Okidata Micro 83 A \$565	E-Z Invoice (Highlands)\$45 Stock Option Analysis Program (H & H Scientific)\$250 Stock Option Scanner (H & H Scientific)\$350 d Base II\$440 Dow Jones Analyzer\$290
Toshiba P1350 \$1550 Transtar 120P \$470 NEC 8023 \$385 NEC 3510 Spinwriter \$1425 IDS Microprism 480 \$480 Okidata Micro 82 A \$380 Okidata Micro 83 A \$565 Okidata Micro 92 \$445	E-Z Invoice (Highlands)\$45 Stock Option Analysis Program (H & H Scientific)\$250 Stock Option Scanner (H & H Scientific)\$350 d Base II\$440 Dow Jones Analyzer\$290 Dow Jones Manager\$250 LJK Letter Perfect\$105
Toshiba P1350 \$1550 Transtar 120P \$470 NEC 8023 \$385 NEC 3510 Spinwriter \$1425 IDS Microprism 480 \$480 Okidata Micro 82 A \$380 Okidata Micro 83 A \$565 Okidata Micro 92 \$445 Okidata Micro 93 \$700	E-Z Invoice (Highlands)\$45 Stock Option Analysis Program (H & H Scientific)\$250 Stock Option Scanner (H & H Scientific)\$350 d Base II\$440 Dow Jones Analyzer\$290 Dow Jones Manager\$250 LJK Letter Perfect\$105 Visicalc\$185
Toshiba P1350	E-Z Invoice (Highlands)\$45 Stock Option Analysis Program (H & H Scientific)\$250 Stock Option Scanner (H & H Scientific)\$350 d Base II\$440 Dow Jones Analyzer\$290 Dow Jones Manager\$250 LJK Letter Perfect\$105 Visicalc\$185 Microsoft Multiplan\$200
Toshiba P1350 \$1550 Transtar 120P \$470 NEC 8023 \$385 NEC 3510 Spinwriter \$1425 IDS Microprism 480 \$480 Okidata Micro 82 A \$380 Okidata Micro 83 A \$565 Okidata Micro 92 \$445 Okidata Micro 93 \$700	E-Z Invoice (Highlands)\$45 Stock Option Analysis Program (H & H Scientific)\$250 Stock Option Scanner (H & H Scientific)\$350 d Base II\$440 Dow Jones Analyzer\$290 Dow Jones Manager\$250 LJK Letter Perfect\$105 Visicalc\$185 Microsoft Multiplan\$200 General Manager\$120
Toshiba P1350	E-Z Invoice (Highlands)\$45 Stock Option Analysis Program (H & H Scientific)\$250 Stock Option Scanner (H & H Scientific)\$350 d Base II\$440 Dow Jones Analyzer\$290 Dow Jones Manager\$250 LJK Letter Perfect\$105 Visicalc\$185 Microsoft Multiplan\$200





VISA/MC (Add 3%), money order, certified check.

Prices subject to change. Shipping/handling \$5.

MD residents add 5% tax. Mail order only.

CALL FOR ITEMS NOT LISTED GOV'T PURCHASE ORDERS ACCEPTED

RAMADA COMPUTER PRODUCTS

A Division of H & H Scientific 13507 Pendleton St. Ft. Washington, MD 20744 Tel. (301) 292-2958

MACINTOSH BASIC SPEED COMPARISONS

by Richard D. Norling

By the middle of this summer, Macintosh owners will be able to choose between two different versions of the BASIC language. One, Microsoft's MS-BASIC for Macintosh, is available now at a retail price of \$150. The other, called Macintosh BASIC (or MacBASIC for short), is being prepared by Apple Computer for release sometime this summer at a rumored price of \$99.

The Microsoft product is pretty much a standard MS-BASIC, translated to operate in windows on the Macintosh. It contains the usual MS-BASIC EDIT (line edit) and RENUM (renumber) commands. But it does not evidence, in my opinion, any use of imagination to redesign a product so that it would use the full capabilities of the Macintosh and its user interface.

From all reports, Apple's MacBASIC will include as part of the standard package a full-screen Macintosh editor (the equivalent of GPLE and then some), and a dynamic debugger that displays variable values and breakpoints. In addition, MacBASIC will have the ability to run several programs at once, and will have an expanded command set that includes many control structures similar to those in Pascal.

The April issue of Byte Magazine contains an article by Scot Kamins that describes Apple's Macintosh BASIC. Towards the end of the article, he presents 6 short benchmark programs and the times it takes Macintosh BASIC to execute them. The times presented in the article didn't mean anything to me without having something to which to compare them. So I decided to try the 6 programs with Microsoft's MS-BASIC on the Macintosh.

The results of the speed comparison between the two versions of BASIC on the Macintosh are dramatic, as you can see. Microsoft's version varied from 2 to 4 times slower than Apple's version, depending on the particular test involved. The times for Apple's version are from the Byte article. The Eratosthenes Sieve program did not fit within the work space normally allowed by Microsoft BASIC until I typed the command CLEAR,25000 to take memory away from the Macintosh desk accessories. Listings of the test programs used are on page 328 of the April, 1984 Byte. Each test involves a loop with 5000 iterations except for Eratosthenes Sieve, which was dimensioned to find 1899 prime numbers.

By now I had become involved in the comparison process, so I decided to add a comparison with Applesoft BASIC running on an Apple][+. The last column of the table shows those results. The programs were used with the least amount of change necessary to allow them to run in Applesoft. I did not run test number 5 in Applesoft because Applesoft does not have a separate "integer divide" command.

Observant readers will notice that humble ol' Applesoft was faster than Microsoft's MS-BASIC on test number 4, long divisions. One possible explanation for the slowness of the MS-BASIC divisions could be that it is keeping track of a greater number of significant digits than Applesoft. But the time estimate of 31 seconds shown for MS-BASIC is for single precision (4 bytes) data, and using double precision (8 bytes) adds only 1 second to the MS-BASIC time. Applesoft is handling 5 bytes of data. I can only surmise that the division procedures used by Applesoft are much more efficient than those used by Microsoft

in MS-BASIC.

Besides noting, as we have, that Apple's MacBASIC will run much faster on the Macintosh than the Microsoft BASIC now available, it is also interesting to compare the speed of Apple's MacBASIC with Applesoft. By looking at the results of test 6, we see that at least some BASIC programs will be able to run ten times faster on the Mac than on the Apple][+. Does this give anyone another reason to get a Macintosh?

BASIC SPEED COMPARISONS IN SECONDS

	Mad		
	Apple MacBASIC	Microsoft MS-BASIC	Applesoft
1. Empty GOSUBs	3.0	8	15.5
2. Empty FOR/NEXT loo	p 1.5	5	7
3. Midstring function	9.0	21	33
4. Real divides	18.0	31	30
5. Integer divides	3.0	13	
6. Eratosthenes Sieve	31.5	121	327
			at.

Why are you using diskettes with black jackets? Because you have no choice?

Now you do.

SUNSTAR offers you high quality diskettes with the advantage of **color**. And they are guaranteed. Forever.



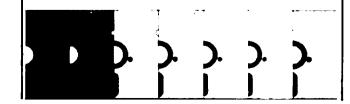
Premium Diskettes in Color

And as an added bonus—at no extra cost—SUNSTAR diskettes are packaged in a handsome and durable polyvinyl library file.

Choose your colors: red, burgundy, yellow, green, dark blue, light blue, orange, gray, dark brown, light brown.

Order now using VISA or MasterCard.

Call our 24-hour, toll free number: (800) 227-3800 Ext. 61.



Operant Systems

HAKUWAKE	
DISK DRIVES— MicroSci A2 drive (100% Apple-coapatible Shugart 390). Rana Systems Elite One drive (40 track, 163%) Elite Two (40 track, double side, 326K) Elite Three (80 track, double side, 652K). TEAC Thinline drive (40 track, 100% Apple compatible).	259
Davong, Corvus, and Corona Winchester drives(ca	259 1111
CP/M & 6502C SYSTEMS— Applicand (6 Mhz Z-80, 64K to 192K RAM, 70-col video).	249
Microsoft Softcard ICe (Z-80, 80 col & 64K on one card) Softcard (includes CP/H 2.2 and HBASIC) DR Gold Card (6 Hhz, 80-col, 64-192K, CP/H 3.0, CBASIC) ALS CP/H Plus System (6 Hhz Z-80, 64K RAM, CP/H 3.0)	225 345
Titan Systems Accelerator JL (3.6 mnz 650cC processor).	423
Speed Deson (6502C high-speed coprocessor)	239
Aedek 300G (12" green anti-glare screen, 18Mhz) 300A (12" amber anti-glare screen, 18Mhz)	155
Color I (40-column text/color graphics)	159
US-1260 (12" green, 15Mhz, best value for soney) USI PI-2 (12" green anti-glare screen, 20 Mhz) PI-3 (12" amber anti-glare screen, 20 Mhz)	145
MODENS	
Hayes Micronoden ICe (tone dialing/speaker/Seartcom I). Smartanden 900 (300 baud, RS-232, direct-connect)	210
Smartmodem 1200 (300/1200 baud, as above)	235
Smart-Cat 300 (RS-232, direct-connect) Smart-Cat 300/1200 (as above)	175 389
J-Cat 300 (ainiature RS-232, direct-connect) 55M ModesCard (300 baud, audio aonitor, esulates Hayes)	105
US Robotics Password (300/1200 baud, auto-dial/answer).	355
Anchor Automation Mark 12 (300/1200 baud, R5-232) Volksmodem (300 baud, R5-232)	
PRINTERS— Epson FX-80 (160 cps, tractor/single sheet, graphics)	489
FX-100 (wide carriage version of the above)	679
RX-80F/T (100 cps tractor/single sheet, graphics) RX-100 (wide carriage version of the above)	539
Okidata 92 (160 cps, graphics, BEST print for price) 93 (132 column version of above)	439
Toshiba 1340 (144 cps draft, BEST letter-cual matrix)	799
IDS Prise-80 (200 cps, buffer, correspondence quality). Prise-132 (wide-carriage version of above) 1	147
Gemini 10X (120 cps, tractor/single sheet, graphics); 15X (wide-carriage, same features as Epson HX)	289
Itah F-10 Starwriter (40 cps daisywheel, Quee coepat). 1	099
A-10 (18 cps version of the above)	615
Silver-Reed 500 (14 cps daisywheelgoodbye typewriter) NEC 7710 (55 cps daisywheel, built like a tank) 1	439
Diablo 620 (25 cps daisywheel)	950
Quee Sprint 11/40 (40 cps daisywheel)	
Phaso/U printer interface (superior graphics & more!!). ShuffleBuffer (32K—128K w/cut & paste/serial and par).	129 235
Grappler+ printer interface (parallel w/ graphics) Buffered Grappler+ (16K to 64K buffer plus graphics)	120
CPS Multifunction (serial, parallel, and clock)	165
Wizard BPO (16K-32K buffered parallel w/ graphics) IPI (graphics, text dusp, page foreatting)	
CCS 7710A (RS-232 serial for printers & modees)	109
Videx Ultrators (160 column/48 row display !!) Videoters (80-column w/ softswitch & inverse)	
Wespercorp Wizard-80 (softswitch & inverse built-in) ALS Searters II (80 columns at a bargain price)	155
MicroSci 80-col card w/64K RAM for JEe	125
Keytronic KB-200 low-profile detached keyboard 2 MEMORY EXPANSION—	
Wespercorp Wizard 16K RAM card (2-yr warranty)	63 359

SUF I WARE	
WORD PROCESSING-	
Wordstar 3.3 (including 6 Hhz Z-80 Applicard !!!).	. 299
ScreenWriter II (70 col display, spopling, sore!)	. 85
Super-Text Professional	. 69
Bank Street Writer or Speller	49
pfs: Write ICe	. 85
Word Hundler + List Handler + Spell Handler	. 109
word nandler T List nandler T Spell nandler	. 101
Hoselford (easy-to-use icon-based system)	. <u>39</u>
Perfect Writer (edit/view sultiple files in CP/N)	
Incredible Jack (word processing, data base, calc).	
Sensible Speller IV (checks ANY file type)	. 89
The Word Plus (super spelling checker for CP/M)	. 109
SPREADSHEETS & FORTUNE-TELLERS	
Multiplan (state-of-the-art spreadsheet)	. 135
VisiCalc (IC+ and ICe versions available)	
SuperCalc 2 (powerful CP/M spreadsheet)	. 179
INFORMATION MANAGEMENT-	
dBASE II (w/ ZIP screen generator)	. 409
Quickcode (dBASE program generator)	. 185
The General Manager 2.0	. 145
Thinktank (electronic thought organizer)	99
pfs: File, Report, or Graph	BS
Infoster (including 6 Mhz Z-80 Applicard !!!)	299
The Design tendenting of this 2-of represents :::/	99
Data Perfect	
DB Master 4.0 (latest version)	229
BUSINESS & ACCOUNTING—	
BPI Accounting (AR/AP/PAYROLL/INVENTORY) ea module:	
Peachtree Peachpal (GL/AR/AP) all three:	: 229
Dollars & Sense (home accounting + graphics)	69
The Accountant (double-entry bookkeeping system)	. 99
Home Accountant	
CONTRICATIONS	-
Ascii Express Professional (for DOS 3.3)	89
7-Acce Professional Man COMI	99
Z-tern Professional (for CP/H)	77
Data-Capture IIe	65
CompuServe Starter Kit (password/user guide)	. 29
LANGUAGES—	
Einstein Applesoft Compiler	. 85
Softech UCSD p-System	425
Digital Research Pascal/HT+	
Hicrosoft Fortran-80	
805 C compiler	
Microsotion FORTH-79	
Terrapin Logo	77
000S & ENDS	
Kensington System Saver Fan (w/surge protector)	66
Kraft Joystick / TG Joystick 9	<i>1</i> 5/40
Trace SoundTrap (silence your printer)	99
Mockingboard (sound synthesis w/speech option)(c	a111
Wildcard Plus (hardware-based copy unprotection)	
Lockseith 5.0 (the best gets better!)	85
Mania Danking Tables (with anabise and second	89
KoalaPad Graphics Tablet (with graphics software)	
Maxell, Dysan, TDK, Mesorex, Wabash disks fro	# CV

Call for prices of items not listed. We can supply HUNDREDS of other accessories, programs, and computer systems—most WITHIN 24 HOURS.

-> PLEASE COMPARE OUR PRICES <----If you find a lower price, give us a chance to beat it.

Feel free to call for answers to technical questions.

TO ORDER: Call JEFF DILLON at (301) 434-0405 Mail cashiers/certified check or M.O. to:

OPERANT SYSTEMS, 7676 New Hampshire Ave, Suite 312 Langley Park, Md 20783

Md. residents add 5% tax. UPS shipping is available. All items carry full manufacturer's warranties.

THE SPEED OF MICROSOFT BASIC ON THE MAC by David Morganstein and Dave Weikert

Macintosh owners and prospective buyers are considering what they can do with Apple's recent arrival. Besides the Paint and Write programs provided, there are only a few applications packages available. Since the Mac does not come with any built-in language, a disappointment to us, the first piece of software many will consider is a language to allow you to program it. The only currently available choice is Microsoft Basic, the well-known and widely-used standard.

In this brief note, we provide some speed comparisons, since our first experiences with the Mac version made us realize that, while faster than other BASIC alternatives, it was not as fast as we think it should be. Last month, a note indicated that Microsoft's Multiplan appeared to be nine times faster on the Mac than in Apple CP/M. Their BASIC appears to be little more than twice as fast as the CP/M version running at the standard 2MHz clock speed. This indicates that a faster Z80 card using Microsoft BASIC, running at 6MHz would complete tasks more quickly than the Macintosh version. We will be in touch with Microsoft to inquire why this is so as it seems surprising.

In the table below you will find the results (in seconds) of five tests. The first two compare the speeds for writing and reading numbers. Sequential files were used for the test. The next comparison is of a bubble sort of numbers which had been randomly generated. The fourth test was a simple empty loop. The last test was to add the first "k" digits. All versions tested got the same, correct, answers! The first three tests, which depended on random numbers, were repeated several times to insure that the accuracy of the results did not depend upon the numbers generated.

For comparison, we ran the tests against: the CP/M version running on a standard Z80 card, Applesoft, and

a Corona (IBM clone) with both floppy and hard disks. While the results indicate the Mac implementation of Microsoft BASIC is generally faster than the others, it is not as fast as we had hoped.

On another dimension, be aware that the Microsoft BASIC initially is configured for a rather small 14K workspace. You can have as much as 30K of workspace memory by giving up some of the Mac's desk-top features.

Before deciding on a language, you might want to examine MacBasic, now rumored to be scheduled for release in July. A thorough review is found in the April issue of BYTE.

	MAC	MAC CP/M		CORONA	
		2MHZ		FLOPPY	HARD Disk
1. WRITE TO FILE					
100 NUMBERS	6	6	7	4	4
250 "	8	9	10	7	6
500 *	11	17	14	11	10
2. READ FROM FILE					
100 NUMBERS	1	4	7	3 7	2 6
250 NUMBERS	1 3 5	13	14	7	6
500 "	5	25	26	12	11
3. BUBBLE SORT					
50 NUMBERS	12	27	20	16	/
75 "	25	60	47	38	
100 "	44	110	79	66	
4. LOOP OF 5000	5	12	7	6	
5. ADD FIRST K DIGITS	;				
1000	3	6.5	4	4	
5000	13	31.5	19	18	œ\$

COMMUNITY COMPUTER FAIR

There will be a Community Computer Fair on Saturday, May 12, 1984 at the Mount Rainier Elementary School, 4011 32nd Street, Mt. Rainier, Prince Georges County, MD. The hours are from 10:00 AM to 3:00 PM, and the admission is \$1.25.

Anyone interested in volunteering to demonstrate their educational software at this fair should contact Conrad Fleck at 699-8200 (day) or 445-2315 (evening).

APOLOGY

In the March 1983 issue of the Washington Apple Pi Journal we erroneously listed the author of "Relabeling the Apple Keyboard" as Barry Slotnick. The correct name of the author is Barry Skulnick. Our apologies for this. We try very hard to insure the accuracy of author name and spelling, but somehow this escaped us.

INTERNATIONAL

SIG

The suggestion has been made to establish an International SIG within Washington Apple Pi that would coordinate the exchange of information with similar groups in other countries, particularly those in which computer use is not widespread. Such a group would work principally through nationals of the countries concerned who live in, work in, or frequently visit Washington, DC, and who are interested in furthering the use in their countries of microcomputers produced by any manufacturer.

Means of exchanging information could include operation of international computer bulletin board systems and personal contacts through people traveling to other countries. An organizational meeting will be set up in the near future. Interested persons should contact Gabriel Roth at (202) 676-8060 or Bernie Urban at the WAP office (301) 654-8060.

CLINTON COMPUTER LEARNING CENTER

Classes scheduled for April through June

APPLE //e INTRODUCTORY COURSE. 4 hrs. \$100. Week night classes 6-8pm and alternate Saturdays. 9am-1pm. Learn the basic operating procedures of the world's most popular small computer! Course includes three program disks.

NEW CP/M OWNERS COURSE. 4 hrs. \$100. Alternate Saturdays. 9am-1pm. Hands-on instruction in this standard operating system. A must for new owners of CP/M-based computers.

LOGO FOR TEACHERS. 10 hrs. \$100. May 2, 9, 16, 23 & 30. 6-8pm. Workshop for teachers with no experience with this programming language for children. Beginning concepts, and practical methods for teaching LOGO in classroom.

APPLEWRITER IIe. 2 1/2 hrs. \$46. April 24, May 29 or June 26. 6-8:30pm. Understand what a word processing system is and how it works. Learn how to create/revise letters and documents quickly and easily.

APPLESOFT BASIC PROGRAMMING I. 6 hrs. \$65. May 7, 14, 21. 6pm-8pm. Hands-on instruction for computer novices in this simple programming language. Classroom exercises and optional homework assignments.

APPLESOFT BASIC PROGRAMMING II. 6 hrs. \$65. June 4, 11, 18. 6pm-8pm. Learn new Basic commands and additional programming techniques. Classroom exercises and homework assignments. Prerequisite: Basic Programming 1 or equivalent.

INTRODUCTION TO WORDSTAR. 2 hrs. \$40. April 4 or June 6. 6pm-8pm. Learn how to create documents quickly and easily by using this popular word processing system.

ADVANCED WORDSTAR. 4 hrs. \$80. April 5 & 12 or June 13 & 20. 6pm-8pm. Experiment with more advanced Wordstar commands, and learn file merging techniques. Prerequisite: Wordstar I or equivalent.

MICROSOFT BASIC PROGRAMMING I. 6 hrs. \$65. May 17, 24, 31. 6pm-8pm. Hands-on instruction in basic programming for CP/M-based computer users. Classroom exercises and optional homework assignments.

MICROSOFT BASIC PROGRAMMING II. 6 hrs. \$65. June 7, 14, 21. 6pm-8pm. Learn additional programming techniques in CP/M Microsoft Basic. Classroom exercises and homework assignments. Prerequisite: Microsoft Basic Programming I or equivalent.

COMPUTER CAMP FOR KIDS. 10 hrs. \$110. June 2, 9, 16, 23, 30. 2-4pm. Optional Lab with instructor, 4-5pm. Introduce your child to the world of small computers! Hands-on programming and instruction in practical applications.

INTRODUCTION TO SPREADSHEETS. 2 hrs. \$40. April 26 or June 28. 6-8pm. Create useful financial models for your business using two popular spreadsheet programs: VisiCalc and Multiplan.

OVERVIEW OF THREE SOFTWARE SOLUTIONS. 2 hrs. \$30. April 2, 9, 23, May 8, 15, 22, June 5, 12, 19. 6pm-8pm. This two hour overview course is for computer owners who would like to see what the capabilities of their computer are. This hands-on class demonstrates three major applications: Word Processing, Spreadsheets and Databases.

The Learning Center also provides custom-designed instruction on-site or in our classroom. Course discounts available with system purchases. For details and inquires, contact us at either one of our two locations: Clinton, Maryland; 301/856-2500 or Alexandria, Virginia; 703/838-9718.



Beltway Exit 7A Branch Ave. (Rt. 5) at 6443 Old Alex. Ferry Rd. Clinton, Md. 20735

(301) 856-2500



MODULA 2: INPUT/OUTPUT by Robert C. Platt

Our fifth chapter in the Modula tutorial will focus on Input and Output, the vital part of the language which was "left out" by its creator, Niklaus Wirth.

MODULA IMPLEMENTATIONS

But first some preliminary matters. This tutorial covers the Volition System implementation of Modula for the Apple // and ///. (Volition plans to market Modula for the Macintosh this fall.) Six other Modula compilers are on the market, although most do not run on the Apple. The most promising is The Modula Research Institute's compiler for the IBM PC which sells for only \$40. Rumors abound that MRI is currently planning a comparably-priced Apple version.

The fact that seven different vendors are currently selling Modula systems makes a presentation of input/output difficult, as these folks have yet to agree on a standard. So while they continue to negotiate the "official" Modula input/output library, I'll stick with presenting Volition's approach, which is very faithful to Wirth's book PROGRAMMING IN MODULA-2.

FOR FURTHER INFORMATION

If this series has succeeded in wheting your interest in Modula, consider several sources of further details. First, WAP's Pascal Interest Group (PIG) will answer your Modula questions at its monthly meetings. Also, the PIG is preparing its first Modula disk for the club library, which includes the flash card drill program from last month. Next, look at a copy of the Journal of Pascal, Ada & Modula-2, which recently changed its name and expanded its coverage of the language. Finally, consider buying a book or two on Modula. At present, the only book on the market is "Programming in Modula-2" by Niklaus Wirth (1982 Springer-Verlag pp. 176). This book is the official bible of Modula, but it suffers from the fact that English is not Wirth's native tongue. (Also, a revised third edition is at the printers, so you might want to wait for it.)

I predict that by fall, the bookstores will be flooded with new Modula books. Even Jerry Pournelle has threatened to write one! Of course, if you prefer the straightforward, down-to-earth style of this tutorial over Jerry's, that option will be available to you as well.

MODULA TEXT FILES

As with Pascal and Basic, Modula supports text files. Remember, a text file is a series of characters divided up into lines by a carriage return (CR) character. The advantage of using text files is that they can be created or modified by text editor/word processor programs and can be routed to the printer for printing.

In the flash card drill program presented last month, a text editor is used to type in the questions, expected answer, and computer responses. Somehow the Modula program must find and read in the text file. Here's how it's done.

Remember that the file is stored on a floppy disk. When the file was stored, it was given a name, which we call the "file name." That file is like an airplane with an assigned flight number. But if you have ever tried to catch a flight at the airport, you know

that both the flight number and gate number are needed to find an airplane. In our analogy, the "gate" where the airplane parks to unload is called a "text stream." Sometimes the text stream is hooked up with one file, other times the stream has a different file. By giving flights and gates different sets of names, the airport has the flexibility to avoid building a separate gate for every different flight. Well, the same advantage comes from naming files and text streams separately.

BRINGING IN THE AIRPORT

All the routines to bring our text file in for a landing are stored in a library module called "Texts". Lines 11-13 of the flash card drill program call these routines into our program. By using the FROM...IMPORT command, we avoid having to qualify each reference to these routines with the module name. We can write "WriteLn" rather than having to write "Texts.WriteLn."

The drill program assumes that the student knows the file name of his currently assigned drill. Lines 50-54 read in that name and opens the file. (Our plane has landed!) You may want to revise this section of the program to give the student a menu of available drills.

Line 55 then attempts to connect the file to our text stream named "t." Connect is a function in the Texts module which returns a value to tell us whether the file has been successfully connected to the text stream. If the value equals "TextOK" then the connection was made successfully. (Our plan is hooked to the gate.)

All following reference to the information in the file will be to the text stream "t" not to our file "f". For example, line 69 reads the next line from the text stream (until the next CR) and stores it in a string named "line."

ReadLn(t,line)

To check if we have read up to the end of the text stream, we call a procedure that returns a Boolean value called EOT (for end of text). If EOT(t) is true, then the drill is over and our program is done.

CLEANING UP

At the end, line 118 tests for EOT again and EXITs the program. Modula automatically closes all files at the end of the program. But if we wanted to be perfectly proper about things, we could have called "Disconnect" to decouple our text stream from our file and then closed our file.

I should note that module Texts is not the only way to read text files. Another module, InOut, will achieve the same results without using the intermediary device of text streams. In fact, the Texts module routines call the InOut routines for their actual input/output operations.

(Ed. Note: What happens if you're at the wrong airport?)

HARDWARE HELPERS

If you are having hardware problems with your Apple and/or peripheral equipment, the following persons have agreed to help. It will be at the discretion of the Hardware Helper just how involved he becomes. He may only suggest things for you to do, or he may actively assist in cleaning, removing or replacing parts.

Tilghman Broaddus Rt 1, Box 246 Mechanicsville, VA 23001 (804) 779-2553 (till 10) Gene Cartier 6026 Haverhill Court Springfield, VA 22152 (703) 569-8450 (till 10)

J.T. (Tom) DeMay Jr. 4524 Tuckerman Street Riverdale, MD 20737 (301) 779-4632 (till 11) Bruce Field 1402 Grandin Avenue Rockville, MD 20851 (301) 340-7038 (till 10)

Lyman Hewins Route 2, Box 26 Leonardtown, MD 20650 (301) 475-9563 (till 11) Pete Jones 1121 N. Arlington Blvd. N. Arlington, VA 22209 (703) 430-1606 (7-10)

Bob Kosciesza 2301 Douglas Court Silver Spring, MD 20902 (301) 933-1896 (till 10) Mark Pankin 1018 North Cleveland St. Arlington, VA 22201 (703) 524-0937 (till 10)

Richard Rowell 1906 Valley Stream Drive Rockville, MD 20851 (301) 770-5260 (7-11) (202) 651-5816 (9-4) Jim Taylor 16821 Briardale Road Derwood, MD 20855 (301) 926-7869 (till 10)

Dave Weikert 17700 Mill Creek Drive Derwood, MD 20855 (301) 926-4461 (7-10 except (Thurs. and weekends)

Œ

APOLLO ELECTRONICS, INC. 11525 COLT TERRACE SILVER SPRING, MD. 20902

**** BEST DISCOUNTERS ON **** HARDWARE, SOFTWARE & ACCESSORIES

•
\$235
\$310
\$379
\$430
\$435
\$ 45 \$ 1 5
\$ 15
\$ 30
\$ 19
\$ 35
\$ 23
\$ 18
\$ 37

TO ORDER:
***** PLEASE CALL *****
649-7446 M-F 9 AM - 5 PM
933-1849 AFTER 6 & WEEKENDS

MINUTE MANUALS

Don't waste your valuable time trying to get your software to do what it is supposed to be able to do. Who can you turn to in your hour of need - the answer is probably in the Minute Manual.

Minute Manual For Apple Writer //e - A lot of support for \$7.95. Beginners guide to word processing, step by step instructions for the basic and advanced procedures. Over 60 pages of problem solving procedures on formatting and printing. Specific procedures for Epson, Gemini, Apple, Prowriter, NEC, Okidata.

Glossary Disk For Apple Writer //e and][+ · Easy to use · Automatically load glossary from menu. Select Apple Writer //e or][+. Select Epson FX/MX/RX, Gemini 10/10X, Prowriter, Apple DMP/Imagewriter, NEC 8023A, or Okidata 92/83A. Then turn on or off any print style with a single keystroke. \$14.95.

Minute Manual For Apple Writer][+ \$7.95 Minute Manual For DB Master \$12.95

Available at COMM CENTER, B. Dalton, Sidney Kramers (H St.), VF Assoc., Logical Choice, Towson Computer, Computers Unlimited, Westminster Computers & more, or send check + \$1 S/H to Minuteware, P.O. Box 2392, Columbia, MD 21045 (301) 995-1166.



Paragon Technologies, Inc.

offers classes in our IBM PC laboratory and Apple Ile laboratory in McLean:

- · Getting Started With The Micro Computer
- · VISICALC, LOTUS 1, 2, 3
- · d Base II
- WordStar
- Programming in BASIC
- Computer assisted SAT preparation

All classes are hands-on with one person per computer.

Call **556-9659**

or write to us:

P.O. Box 6128 McLean, Virginia 22106 LOW PRICES, IN.STOCK MERCHANDISE, EXPERTISE



CALL

OUR FULL-TIME STAFF

at (202) 364-0273

- . VISA, MC add 3% (include card no, and expiration date)
- . Allow 3 weeks for personal check to clear.
- . COD's require 10% deposit—all COD charges to be paid by customer
- Prices subject to change without notice—all items subject to availability.
- . Money order, certified check, cashier's check or bank wire deposit accepted.
- Include full telephone number on all mail orders
- Include \$2.00 for postage and handling per software shipment (UPS).
 DC residents add 6% tax (if tax exempt, include number).



Description	List \$	Sale \$	
NEW GAMES	.		
Tunnel Terror	29.95	21,95	
Forel	29.95	21.95	
Curse of Ra	19.95 19.95	14.95	
Danger Serpentine	34.95	14.95 26.95	
Choplifter	34.95	26.95	
Pig Pen	29.95	21.95	
Death Race 82	29.95	21,95	
Deadly Secrets	34.95	26.95	
Hardhat Noah	29.95	21.95	
Sea Fox	29.95	21.95	
Cross Country Rallye	29.95	21.95	
Space Cadet	34.95	26.95	
Crazy Mazey	29.95	21.95	
Mars Cars	29.95	21.95	
Freefall Ming's Challenge	29.95 34.95	21.95 26.95	
Ultima II	59.95	44.95	
Oluma II	35.53	44.95	
New Gebelü			
Phaser Fire	29.95	21.95	
High Orbit	29.95	21.95	
New SSI	25.00		
	39.95	29.95	
Cytron Master Galactic Gladiators	39.95 39.95	29.95	
Guadalcanal Campaign	59.95	49.95	
Old Favorites	44.00	40.00	

Borg	29.95	21.95	
Cannonball Blitz	34.95	26.95	
Deadline	49.95	39.95	
Marauder Russki Duck	34.95 34.95	26.95 26.95	
Snack Attack	34.95 29.95	21.95	
Threshold	29.95 39.95	29.95	
	30.00		
UTILITIES			
Southwester Data			
Munch-a-Bug	49.95	39.95	
The Routine Machine	64.95	49.95	
Doubletime printer	149.95	119.95	
On-Line Systems			
The Artist	79.95	59.95	
Insoft			
GraForth II	75.00	59.95	

CALL for information about our

MONTHLY SPECIALS

Description	List \$	Sale \$
	HARDWARE	
		1
	Disk Drives	
Micro Sci A35 w/o Controller	395.00	269.95
A35 w/Controller	495 00	349.95
Rana		
Elite One Elite One Plus	379.00	269.95
Controller	519 00 145 00	349.95 89.95
Quentin	143.00	03.33
500 - 5mb hard disk	1,995 00	1,449.00
5¼" floppy drive	335.00	249.95
Controller Card	65 00	49.95
	Monitors	
BMC 12A: 15MHz	99.95	79.95
AMDEK		
Video 300G Video 300A	199 00 210 00	149.95
VIG90 300A	210.00	149.95
D	ot Matrix Printers	
Epson		
MX-80	549 00	359.95
FX-80	699 00	539.95
Mx-100 IDS	845 00	629.95
Prism 132 w/all options	1,699 00	1,495.00
MicroPrism	799 00	529.95
NEC 8023	645 00	449.95
Okidata 92	200.00	100.05
92 93	699 00 1,199 00	499.95 844.95
		044.55
	isy Wheel Printers	
C. Itoh		
Starwriter: 40cps Prowriter: 55cps	1,895.00 2,395.00	1,249.00
Smith Corona TP-1	895 00	599.95
Transtar 130	**Best Buy** 895 00	859.95
	Surge Protection	
	Surge Protection	
Kensington System Saver	89 95	69.95
	Also available	
	Modems	
	Interfaces	
	Disk drives	
	Accessories	
	Terminals	
	Peripherals	
	Joysticks	
	Paddles	
	Keypads	

and, hundreds morel

Description	List \$	Sale \$
BUSINESS	•	
Data Managers		
dBase II with ZIP	700 00	399.95
D8 Mester	229 00	149.95
Utility pac #1 Utility pac #2	99 00 99 00	74.95
Stat pac	99 00 99 00	74.95 74.95
General Manager	229.00	149.95
InfoStar (Replaces DataStar)	495 00	299.95
PFS File Report	125 00	84.95
нероп Graph	125 00 125 00	84.95
Versalorm II	125.00 389.00	84.95 249.95
Visitile	250.00	249.95 169.95
Accounting		
Accounting Plus II + II e	995 00 995 00	599.95
Business Bookkeeping System	995 00 395 00	599.95 239.95
E-Z Ledger	60.00	239.95 44.95
General Ledger w/Payables	495 00	379.95
Home Accountant	74 95	44.95
Payroll Receivables	395 00	294.95
Hacalathia?	495 00	379.95
Financial Modeling & Pla	anning	
Asset Manager	200.00	149.95
Budget Planner	·150 00	119.95
Business Forecasting Model for VisiCalc CalcStar	100 00	79.95
Multiplan	195.00 275.00	114.95 169.95
SuperCalc	295 00	199.95
VisiCaic II +	250 00	169.95
II e	250 00	169.95
and much, much mor	el	
New Specials		
Davong 5mb hard disk drive	1.995 00	1,449.00
Includes cables card and software	1,330 00	,,,,,,,,,,,,,,,,,,,,,,,,,,,,,,,,,,,,,,,
Microtek		
Parallel Printer Card	130 00	89.95
Pkaso	165.00	134.95
Micro-Professor MPF-II Apple Compatible portable!	399 00	319.95
Apple Compatible portable ¹¹ Mind II	695 00	599.95
CSI slimline disk drive	295.00	239.95
Orange Micro		
Grappler Plus	165 00	129.95
Bufferboard System It	175 00	134.95
Syscom II 95% Apple II Plus Compatible	895 00	659.95
30 A PAPE 30		

COLUMBIA COMPUTER SYSTEMS

OVER 12,000 PRODUCTS AVAILABLE FOR YOUR APPLE

The largest & oldest supplier of Computers, Peripherals, & Software in the Washington, D.C. Area

Mail your orders to: P.O. BOX 40813, Washington, DC 20016 or call (202) 364-0273 any time, day or night

Office Hours:

10:00am - 6:00pm M-F

& 10:

10:00am - 2:00pm

ser

code (again, in the Accumulator, at least initially) is a candidate for a program line number. It has got to pass the critical tests in lines #74-79 also as I've pointed out earlier.

The label "LINNUM" at line #83 begins testing for a number because what if there are only three digits in the program line number? The fourth character input would still be <= 5 away from the (possibly) indented left margin, but this time it's a blank! So, we must still test for the digits 0 thru 9. If a number, then we save it in the array "LNNUM" for printing after all those blanks and underlines I addressed earlier. This saving procedure begins on line #90. I store the line number's length twice twice because I change "LENNUM" later on; however, "LONNUM" remains fixed throughout the printing of the entire program line.

You'll notice in the module labelled "STORENUM" that I re-initialized "WORDCHAR". That makes sense because all the while the program line number has been rolling in, this variable has been incremented; so I've got to reset it to 0 to begin a new word after I'm done with the line #. What about "PREBLK"? I've re-initialized it also, but what is it? For now, I'll keep you in suspense. At the end of "STORENUM" I output the non-printing CTRL-A because I don't want to print the line number until later. This is the first of many times I alter the content of the Accumulator - so now you see why I don't restore the A-register when I'm "DONE".

The next test labelled "QUOT" simply tests for quotation marks and, if found, increments the counter "NUMQTE". The second quote negates the presence of the first as explained in the comment portion of the listing. Looking for quotes is important because, as I said earlier, I do not test for keywords when between quotes. Finally, I JuMP to "STOREWD" wherein I begin storing the characters of a soon-to-be complete word. See line #211.

The next test looks for blanks. Remember that a blank is one of my word delimiters except for the first blank that follows either a "HIMEM" or a "LOMEM" (see lines #144-148). Toward the beginning of the module, "EMPTY", I set up two tests to ignore the blanks that immediately follow your program line number. The first test quantifies if "WORDCHAR" = 1 which it must be if this blank follows your line number. The second test is to see if "LINECHAR" is within "LONNUM + SUB" units of the (possibly) indented left margin. While this line number was being stored, "SUB" was set equal to 3 (see line #102). If the line number is 3 digits from the left margin to accommodate up to 2 leading "SIR" is used as a parameter because it is for example, then "LINECHAR" must be <= 5 units reset to 4 later (line #270) to accomodate the possibility of a multiple instruction line. Look closely at one of your printed listings wherein colons are used to separate instructions. See the blank that follows some of the colons. This means that effectively there are sometimes a total of 3 blanks following the program line number, that is, when I put the separate instructions on different lines. Lines #137, 138 insure that the first non-blank character of each separate instruction begins with the same count. the blank I've found isn't trailing your line number, then I store this blank as the last character of the word in the sub-module "COMPLETE" as well as set the word in the sub-module complete as well as set the word's length (line #153). Notice here, and anywhere I just store characters in "WORD", that I decrement "LINECHAR". This because "LINECHAR" is the # of characters printed on a line. You'll see that I do not print out "WORD" until I hit one of those three delimiters I addressed earlier. I finally print out the stored complete word via the coupled subroutines "LINE" and "OUTWO" to be described later.

I promised earlier I would address the variable "PREBLK". Well, every time I detect a leading blank after the program line number I naturally increment "PREBLK" (line #139). But, why??? The answer has to do with that string of alternating blanks & underlines addressed earlier, in particular, their numeric count. When I get to printing out that string, I will totally eliminate your suspense.

The next test looks for a colon. Remember, the colon can't be in a REMark or between quotation marks, so I look for these conditions first. I've gotten into the habit of using a colon to separate logic modules in my Applesoft programs instead of a REMark followed by nothing. When I entered this colon, I typed ":<CR>". So, if I universally insert another <CR> after this colon as well, thinking that it separates multiple instructions, then I will generate a cumulative triple space here - the first <CR> because of the colon and two more because of the <CR> inside ":<CR>". The latter <CR> signals the end of the line, so later on I will double space on top of the first <CR> - making a total of three. Whoops !!! So, line #166 begins the test to determine if I have this unique use of a colon, namely, one standing by its lonesome.

Still on the subject of colons, I don't want a <CR>
inserted following "HIMEM:" or "LOMEM:", so I guard against that possibility beginning with line #178.
"Betwixt and between" I squeeze in storing the colon at the end of the now-completed word, assuming of course that the colon passes all the aforementioned tests, such as not in "HIMEM:". I set the word length and execute "LINE" and "OUTWD" in succession just as I did in the previously mentioned case of a blank.

One last thing on colons. I've used line #165 to count colons, or at least to see if this count is >=1. Why? Because I rely on a colon to tell me when the next instruction is coming so I can quickly go to the next line. Well, what if I have " . . . ABC: A1 = B"? For sure the "1" is not a line # even though its <= 5 spaces from the left margin. Go back to lines #78,79 to refresh your memory on this issue!

So far I've been talking alot about <CR>s. Guess what my next test looks for? I add the extra <CR> for double spacing between complete program lines as previously discussed. I also reset the colon counter ("NUMCLN") as well as the "IF--THEN" flag, "DENT3". Remember, I indent one more unit (five blanks) upon detection of a "THEN" that follows its partner, "IF". Therefore, when a <CR> eventually appears following the "THEN", both the flag "DENT3" and the ø of indent units "DENT" must be decremented to get us back to the left margin existing prior to the appearance of "IF".

Lines #211-216 store each character as the word is being built. Next, the paired subroutines, "LINE" and "OUTWO", follow. Jointly, they are responsible for transcribing the completed words onto paper.

"LINE" first tests the amount of remaining line space. If ample, a return via "EXII" occurs, thus expediting the ensuing JuMP to output the word via "OUTWD". The entire "ample" test encompasses lines #220-232. If not ample, I branch to "NEXTLN" and do the alternating blanks and underlines "trick". After I finally print out your program line number against the right margin, I change "LENNUM" to zero (line #268) so that your line number will not be printed out on the second and succeeding lines of print occupied by the same program statement. Now that "LENNUM" is 0, the comparison of line #255 will negate your line number being printed on these succeeding lines. Lines #263-267 initialize "LINECHAR" on these succeeding lines with the same value it had at the beginning of the initial line.

Onto the module "OUTWD" at line #276. See - I do skip

contd.

the keyword tests when the stored word is part of a REMark or between quotes. It looks like I finally get to print the stored word, beginning with line #281. When the last character of a complete word is a <CR>, I re-initialize only the REMark and quote flags because the "HIMEM"/"LOMEM" flag is automatically reset with the first blank after the immediately-succeeding colon (see line #146). If all of your quotes are evenly paired, then its flag is automatically reset at line #116. But, if your final instruction in a given program line looks like . . . PRINT "ABC <CR>, Applesoft BASIC won't hiccup. So, just in case your program has this scene, I better reset the quote flag with the <CR> output from the text file. Notice I did wait to reset this quote flag until after the word was printed. This is because of lines #278, 279. The comment section of the assembly listing leads you through the code remaining in this module.

Lines #320-380 depict the assembly of the Put MaCro (PMC) instructions that attend to the keyword comparisons. Notice at the end of each module that we JuMP to a unique indenting routine that addresses, for example, indenting of "FOR--NEXT" loops. More on these indenting routines later.

The <CR> module that follows on line #390 accomplishes two things. First, it prints the <CR>; second, it counts lines printed per page for pagination control. At the very, very end I naturally indent (if required), so I'm ready to print the ensuing words on the next line. The routine "INDENT" is a generalized indenting routine that I will describe shortly.

Well, here comes that nifty 25-byte routine developed by the great BEAGLE BROTHERS. Let's look at it closely! First:

- 1. INVERSE letters have their left-most bits 6 & 7 clear (= 0).
- FLASHing letters have bit 7 clear.
- 3. CTRL letters have bit 6 clear.

For example.

- $^{\circ}A^{\circ} = $11000001 = $C1$ NORMAL
- 2. INVERSE "A" = %00000001 = \$01
- 3. FLASHing "A" = %01000001 = \$41 4. CTRL "A" = %10000001 = \$81

and so forth for "B" thru "Z".

What about numbers?

- 1. INVERSE #s, like letters, have their left-most bits 6 & 7 clear.
- 2. FLASHing #s have bit 7 clear, but it's already clear. What now? Well, notice that a FLASHing letter = INVERSE letter + \$40. It looks like this relationship also works on numbers.
- 3. CTRL #s = NORMAL #s.

Finally, we must address all those "special" characters such as the ampersand, = and ! Look up all these non-letters and non-numbers and you will soon see that the following almost universal rules apply, at least when the characters exist (CTRL-! doesn't, for example, just as a CTRL-7 doesn't):

- 1. NORMAL : NORMAL
- 2. INVERSE : clear bits 6 & 7
- 3. FLASHing : INVERSE + \$40
- : either INVERSE + \$80 or FLASHing + \$40 4. CTRL

There are only two exceptions to these rules: the

question mark and the equals sign. Please doublecheck me here to be sure.

Now onto the "CTRL" routine by the BEAGLE BROTHERS. Looking at your handy-dandy chart of ASCII character codes, keep in mind that the only desired result is to convert CTRL letters to lower case. So.

- 1. Look for the characters with the lowest ASCII code. These characters are the INVERSE letters, all < \$20. So, "CTRL" immediately performs this comparison and if < \$20, bits 6 & 7 are set, thus converting INVERSE letters to NORMAL. By tracing "CTRL", you see that you will then quickly exit with now-NORMAL letters.
- 2. Then, we look for FLASHing letters and INVERSE numbers, along with some of the above-mentioned INVERSE and CTRL "special" characters; that is, all characters whose ASCII code is between \$20 and \$5F, inclusively. If in this range, bit 7 is set, thus converting them to NORMAL which leads to the same quick exit out of "CTRL". Note that some CTRL "special" characters are also converted to NORMAL. Once again, however, we are only interested in CTRL letters.
- 3. Next, we look for the remaining non-CTRL letters, which category includes ASCII character codes between \$60 and \$7F, inclusively. These encompass all the FLASHing #s & "special" characters, along with all remaining INVERSE "special" characters.
- 4. Now, for the finale !!! We are presented with the final category of ASCII codes between \$80 and \$9F, inclusively. This looks like the CTRL letters we're interested in, along with the remaining few CTRL "special" characters (like a CTRL-", but what does a lower case CTRL-" look like?). Well, line #423 converts all these CTRL letters to lower case. Phew!

The "PRINTOUT" module simply performs a warm start to much-earlier-mentioned \$C102, protecting the A, X & Y $\,$ registers in the process. Following this are the keyword indenting modules:

- 1. With a "FOR" stored, I indent as explained earlier.
- With a "NEXT" stored, I first test to see if this "NEXT" follows a "THEN" as exemplified by Statement 2. With #410 in my Applesoft Driver. If and only if it does not, then I test the "FOR" flag ("DENTI"). If already 0, then execute the "RTS". What?? More "NEXT"s than "FOR"s? Look at my Applesoft Driver. Only the "IF--THEN" syntax permits 3 "NEXT"s and only 1 "FOR" as an example.
- 3. With an "IF", I set its flag.
- 4. With its matching "THEN", I must print the alternating blanks and underlines, proceed to the next line and then indent (if required). Believe it or not, the module "INDENT4" gets all three accomplished.

The next module "INDENT" serves as the generalized indenting routine producing 5 leading blanks for each "DENT" unit. Of course, I also have to increment "LINECHAR" accordingly.

Since I began this "small" article with an explanation of the module "CHARO", I guess I'm at "DONE". If you do not have an Assembler, feel free to use my menudriven Machine language program editor to enter "FORMAT". This editor is written entirely in Applesoft and was published in the March 1984 issue of Washington Apple Pi Journal.


912C: AD FE 95 83 LINNUM 912F: CD C3 95 84 9132: 90 05 85 9134: CD C7 95 86 9137: 90 03 87 9139: 4C 65 91 88 NOTNUM 913F: 38 91 9140: ED C1 95 92 9143: AA 91 9140: ED C1 95 92 9143: AA 92 9144: 8E 77 95 94 9147: 8E 78 95 95 914A: AD FE 95 96 914D: 9D 71 95 97 9152: 8D CO 95 99 9155: A9 00 100 9157: 8D F7 95 101 915A: A9 03 102 915C: 8D 79 95 103 915F: AO C5 95 104 9162: 4C 63 95 105	STA PREBLK LDA #0 STA WORDCHAR,X LDA #3 STA SUB LDA CTRLA ; Output "CTRL-A" JMP DONE ; to get next char	91E3: AE F3 95 163 LDX NUMQTE 91E6: DO 6C 164 BNE STOREM 91E8: EE F0 95 165 INC NUMCLN 91EB: AD F8 95 166 LDA LINECH. 91EF: ED C1 95 168 SBC INIT 91F5: ED C7 95 169 SBC LONNUM 91F5: ED C7 95 169 SBC LONNUM 91F7: 90 30 171 BCC COLON1 91F7: 90 30 171 BCC COLON1 91F7: AD C7 95 172 LDY WORDCH. 91F0: AD C7 95 174 LDA CLN 9200: 99 7A 95 175 STA WORD, Y 9203: BC BD 95 176 STY WORDLE 9206: CE F8 95 177 DEC LINECH 9206: CE F8 95 177 DEC LINECH 9209: 20 50 93 178 JSR HIGH 9209: AC BD 95 179 LDY WORDLE 920F: AE F1 95 180 LDX MEMORY 9212: DO 0F 181 BNE HILO LDX MEMORY 9212: DO 0F 181 BNE HILO LDX MEMORY 9217: 99 78 95 183 STA WORD+1 1NC WORDCH 9217: 99 78 95 183 STA WORD+1 1NC WORDCH 9210: 20 66 92 185 JSR LINE 9220: 4C E4 92 186 JMP OUTWD 9223: AD C5 95 187 HILO LDA CTRLA 9226: 4C 63 95 188 JMP OUTWD 9220: 4C 64 92 186 JMP OUTWD 9222: 4C 54 92 190 JMP STOREW	D ; between " ". AR ; If colon ; follows line ; #, do not ; #, do not ; add <cr>. AR ; Otherwise, add ; ":" & <cr>. N ; Set "WORDLEN". AR ; Do not add <cr> in after colon in ; "HIMEM:"/"LOMEM:". ; If all rqmts. ; If all rqmts. ; are met, then add a <cr> in add a <cr> in add a <cr> in add a <cr> in add a <cr <cr="" a="" add="" i<="" in="" th=""></cr></cr></cr></cr></cr></cr></cr></cr>
107 *******	**************		_
9165: AO FE 95 109 QUOT 9168: CD C8 95 110 9168: DO 12 111 9160: EE F3 95 112 9170: AE F3 95 113 9173: EO 01 114 9175: FO 05 115 9177: AZ 00 116 9179: 8E F3 95 117 917C: 4C 54 92 118 QTEOUT	LDA ASAVE ; A quote (*) ? CMP QUOTE ; If so, test BNE EMPTY ; for number INC NUMQTE ; of quotes. LDX NUMQTE ; If = 2, then CPX #1 ; reset to 0. BEQ QTEOUT LDX #0 STX NUMQTE JMP STOREWD	922F: CD C6 95 194 CRET CMP CR 9232: DO 20 195 BNE STOREW 9234: AC F7 95 196 LDY WORDCH 9237: 88 197 DEY 9238: 99 7A 95 198 STA WORD, Y 9238: 8C BD 95 199 STY WORDLE 9238: CE F8 95 200 DEC LINECH 9241: A2 OO 201 LDX #0 9243: 8E F0 95 202 STX NUMCLN 9246: AE F6 95 203 LDX DENT3 9249: F0 06 204 BEQ CRET1 924B: CE F4 95 205 DEC DENT	AR ; line). ; Store <cr>. N ; Set "WORDLEN". AR ; Reset ":" flag. ; Reset "IF-THEN" ; indent flag.</cr>
		924E: CE F6 95 206 DEC DENT3 9251: 4C 14 92 207 CRET1 JMP ADDCR	; Add 2nd <cr>.</cr>
917F: CO C4 95 122 EMPTY 9182: DO 55 123 9184: AE F7 95 124 TEST1 9187: EO 02 125 9189: 90 03 126 9188: 4C B6 91 127 918E: AD F8 95 128 TEST2 9191: 38 129 9192: ED C1 95 130 9195: ED 78 95 131 9198: ED 79 95 132	CMP BLANK ; A blank? BNE COLON LDX WORDCHAR ; Ignore blanks CPX #2 ; that follow BCC TEST2 ; line number. JMP ELEPH ; Use 2 tests. LDA LINECHAR SEC SBC INIT SBC LONNUM SBC SUB	9254: 20 CD 94 211 STOREWD JSR CTRL 9257: AE F7 95 212 LDX WORDCH 925A: 9D 79 95 213 STA WORD-1 925D: CE F8 95 214 DEC LINECH 9260: AD C5 95 215 LDA CTRLA 9263: 4C 63 95 216 JMP DONE	; Convert CTRL char. AR ,X ; Store in "WORD" AR
919B: BO 19 133 919D: AE 79 95 134 91AO: EO 04 135 91A2: 90 06 136 91A4: CE F8 95 137 91A7: CE CO 95 138 91AA: EE CO 95 139 EMPTY1 91AO: CE F7 95 140 91BO: AO C5 95 141 91B3: 4C 63 95 142 91B6: AD C4 95 143 ELEPH 91B9: AE F1 95 144 91BC: FO 08 145	BCS ELEPH LDX SUB CPX #4 BCC EMPTY1 DEC LINECHAR DEC PREBLK INC PREBLK; Count blanks. DEC WORDCHAR LDA CTRLA JMP DONE LDA BLANK; If MEM. flag LDX MEMORY; set, reset & BEQ COMPLETE; store. Then,	9266: AD FA 95 220 LINE LDA WIDE 9269: 38	; Quantify the ; remaining AR ; line space. ; If ample, N ; print word.
918E: A2 00 146 91CO: 8E F1 95 147 91C3: 4C 54 92 148 91C6: AC F7 95 149 COMPLETE	LDX #0 ; word ends with	9282: 10 5F 232 BPL EXIT	; If not ample,
91C9: 88 150 91CA: 99 7A 95 151 91CD: CE F8 95 152 91DO: 8C BD 95 153 91D3: 20 66 92 154 91D6: 4C E4 92 155	DEY : 1st blank shows STA WORD,Y : end of word. DEC LINECHAR STY WORDLEN : Set "WORDLEN". JSR LINE JMP OUTWD	9284: AD BF 95 233 NEXTLN LDA NUMBLK 9287: 18 234 CLC 9288: 6D CO 95 235 ADC PREBLK 74X 928B: AA 236 TAX 928C: CA 237 DEX 928D: FO 22 238 BEQ SPACE 928F: A9 FF 239 LDA #\$FF 9291: 8D C2 95 240 STA COUNTE 9294: AC 77 95 241 COUNT LDY LENNUM PEOPLE PROPERTY NUMBER 18 PEOPLE PROPER	; go to next ; line. ; First, print R ; (WIDE-LINECHAR ; +PREBLK-1)
91CA: 99 7A 95 151 91CD: CE F8 95 152 91DO: 8C 8D 95 153 91D3: 20 66 92 154 91D6: 4C E4 92 155	JMP STOREWD LDY WORDCHAR DEY ; Ist blank shows STA WORD, Y DEC LINECHAR STY WORDLEN ; Set "WORDLEN".	9287: 18 234 CLC 9288: 60 C0 95 235 ADC PREBLK 9288: AA 236 TAX 928C: CA 237 DEX 928D: FO 22 238 BEQ SPACE 928F: A9 FF 239 LDA #\$FF 9291: 8D C2 95 240 STA COUNTE	; go to next ; line. ; First, print R ; (WIDE-LINECHAR ; +PREBLK-1) ; alternating R ; blanks and

There's only one place to buy apples.

AT FREDERICK COMPUTER PRODUCTS !!!

As an Authorized Apple Dealer we offer a full selection of both Apple Hardware and Software at low, low prices.

Also, as an Authorized Service Center we provide fast and efficient service on all Apple products.



FREDERICK COMPUTER PRODUCTS, INC.

Microcomputer Systems And Peripherals 5726 INDUSTRY LANE-FREDERICK, MD.- (301)694-8884



92A8: AD C4 95 249 BLK 92AB: 20 E6 94 250 BEFORE 92AE: CA 251	LDA BLANK JSR PRINTOUT DEX	9372: 8E BE 95 320	LDX #"N"; "ANS" gives STX ANS; the result. EOM; End of Macro.
92AF: DO E3 252 92B1: AD C4 95 253 SPACE 92B4: 20 E6 94 254 92B7: EC 77 95 255 NUM 92BA: BO OA 256 92BC: BD 72 95 257	BNE COUNT LDA BLANK ; 2nd, print JSR PRINTOUT ; blank. Then CPX LENNUM ; line #. BCS NEWLN LDA LNNUM,X	9375: AE BE 95 322 9378: EO D9 323 937A: DO 06 324	LDX ANS CPX #"Y" BNE LOW LDY #1 ; Set "HIMEM" STY MEHORY ; flag.
92BF: 20 E6 94 258 92C2: E8 259	JSR PRINTOUT INX	9381: 60 327	RTS
92C3: 4C B7 92 260 92C6: AD C6 95 261 NEWLN	JMP NUM LDA CR ; Jump to next	329 *******	********
92C9: 20 A3 94 262 92CC: AD F8 95 263 92CF: 18 264 92D0: 6D 78 95 265 92D3: 6D CO 95 266 92D6: 8D F8 95 267 92D9: A9 00 268 92DB: 8D 77 95 269 92DE: A9 04 270 92E0: 8D 79 95 271 92E3: 60 272 EXIT	JSR <cr> Ine to LDA LINECHAR; print the CLC; word. ADC LONNUM ADC PREBLK STA LINECHAR LDA #0 STA LENNUM LDA #4 STA SUB RTS</cr>	9382: A2 D9 331 9384: 83 BE 95 331 9387: A2 FF 331 9389: A0 00 331 938B: B9 D0 95 331 938E: CD BD 95 331 9391: D0 OF 331 9393: E8 331 NEXTLTR 9394: C8 331 9395: EC BD 95 331	INY ; If =, then CPX WORDLEN ; each char.
274 ******	******	9398: FO OD 331 939A: B9 DO 95 331	BEQ OUT ; is checked in LDA MEM2,Y ; the loop =
92E4: AE F2 95 276 OUTWD 92E7: DO 08 277 92E9: AE F3 95 278 92EC: DO 03 279 92EE: 20 B4 93 280 KEY	LDX NUMRMK ; If in REMark, BNE OVERKEY ; or inside " ", LDX NUMQTE ; skip test for BNE OVERKEY ; a keyword. JSR REMARK ; Key words ?	9390: DD 7A 95 331 93A0: FO F1 331 9370: A2 CE 331 NO 9372: 8E BE 95 331 331 OUT	CMP WORD,X ; the label, BEQ NEXTLTR ; "NEXTLTR". LDX #"N" ; "ANS" gives STX ANS ; the result. EOM ; End of Macro.
92F1: AO OO 281 OYERKEY 92F3: B9 7A 95 282 NEXTCHR 92F6: CD C6 95 283 92F9: DO 37 284 92FB: AD FA 95 285 92FE: 38 286	LDY #0 ; Print word. LDA WORD,Y CMP CR BNE PRT LDA WIDE SEC	93A7: AE BE 95 333 93AA: EO D9 334 93AC: DO 05 335 93AE: AO 01 336 93BO: 8C F1 95 337 93B3: 6O 338 BACK	LDX ANS CPX #"Y" BNE BACK LDY #1 ; Set "LOMEM" STY MEMORY ; flag. RTS
92FF: ED F8 95 287 9302: ED BD 95 288	SBC LINECHAR SBC WORDLEN	340 *****	******
9305: 8D BF 95 289 9308: AE BD 95 290 9308: BD 7A 95 291 930E: CD C6 95 292 9311: FO 03 293 9313: CE BF 95 294 9316: A2 00 295 REINIT	STA NUMBLK LDX WORDLEN LDA WORD,X CMP CR BEQ REINIT DEC NUMBLK LDX #0 ; Re-initialize	342 REMARK 9384: A2 D9 342 9386: 8E BE 95 342 9389: A2 FF 342 938B: A0 00 342 938D: B9 D6 95 342	PMC KEYWD/RMK; Keywd "REM". LDX #"Y"; Compare your STX ANS; listed word LDX #\$FF; to this key LDY #0; word. This LDA RMK,Y; comparison is
9318: 8E F2 95 296 9318: 8E F3 95 297 931E: 20 84 92 298 9321: AE F7 95 299 9324: BD 78 95 300 9327: CD C6 95 301 932A: DO 19 302	STX NUMRMK ; flags. STX NUMQTE JSR NEXTLN LDX WORDCHAR LDA WORD-2,X CMP CR BNE OVER	93CO: CD BD 95 342 93C3: DO OF 342 93C5: E8 342 NEXTLTR 93C6: C8 342 93C7: EC BD 95 342 93CA: FO OD 342	CMP WORDLEN ; accomplished BNE NO ; by 1st checking
932C: 20 A3 94 303 932F: 4C 45 93 304 9332: 20 E6 94 305 PRT 9335: C8 306 9336: CC F7 95 307 9339: 90 B8 308	JSR <cr>; Double space JMP OVER; at end of JSR PRINTOUT; the line. INY CPY WORDCHAR BCC NEXTCHR</cr>	93CC: B9 D6 95 342 93CF: DD 7A 95 342 93D2: F0 F1 342 93D4: A2 CE 342 NO 93D6: 8E BE 95 342 342 OUT	LDA RMK,Y CMP WORD,X BEQ NEXTLTR LDX #"N" STX ANS EOM LDA RMK,Y The loop = T
933B: 18 309 NEXTWD 933C: AD F8 95 310 933F: 6D F7 95 311 9342: 8D F8 95 312 9345: A2 00 313 OVER 9347: 8E F7 95 314 934A: AD C5 95 315 934D: 4C 63 95 316	CLC LDA LINECHAR LDA LINECHAR ADC WORDCHAR STA LINECHAR LDX #0 STX WORDCHAR LDA CTRLA ; Incr. "LINECHAR ; to incl. length of word. ; Re-initialize ; "WORDCHAR". LDA CTRLA	93D9: AE BE 95 344 93DC: EO D9 345 93DE: DO 06 346 93EO: AO 01 347 93E2: BC F2 95 348 93E5: 60 349	LDX ANS CPX #"Y" BNE FOR LDY #1 ; Set "REM" STY NUMRMK ; flag. RTS
	JMP DONE	351 ****	*******
9350: A2 D9 320 9352: 8E BE 95 320 9355: A2 FF 320 9357: A0 00 320 9359: B9 CA 95 320 9359: CD BD 95 320 9356: CD BD 95 320 9361: E8 320 NEXTLTR 9362: CB 95 320 9366: FO OD 320	PMC KEYWD/MEM1; Keywd "HIMEM". LDX #"Y" ; Compare your STX ANS ; listed word LDX #\$FF ; to this key LDY #0 ; word. This LDA MEM1,Y ; comparison is CMP WORDLEN ; accomplished BNE NO ; by 1st checking INX ; 2 lengths. INY ; If =, then CPX WORDLEN ; each char. BEQ OUT ; is checked in	353 FOR 93E6: A2 D9 353 93E8: 8E BE 95 353 93EB: A2 FF 353 93ED: A0 O0 353 93EF: B9 DA 95 353 93F2: CD B0 95 353 93F5: D0 OF 353 93F7: E8 353 93F7: E8 353 93F9: EC BD 95 353 93F9: EC BD 95 353 93F9: EC BD 95 353 93F1: B9 DA 95 353 93F1: B9 DA 95 353	INY ; If = then CPX WORDLEN ; each char. BEQ OUT ; is checked in LDA KEYI,Y ; the loop =
9368: B9 CA 95 320 9368: DD 7A 95 320 936E: F0 F1 320	LDA MEM1,Y : the loop = CMP WORD,X : the label, BEQ NEXTLTR : "NEXTLTR".	9404: F0 F1 353	CMP WORD,X ; the label, BEO NEXTLTR ; "NEXTLTR". LDX #"N" ; "ANS" gives STX ANS ; the result. contd.

FONT DOWNLOADER & EDITOR

for Apple II+, IIe & Franklin Computers

DOWNLOAD CUSTOM FONTS & CHARACTERS TO EITHER OF THESE PRINTERS: EPSON FX-80, OKIDATA 92/93 C.ITOH PROWRITER 8510AP, APPLE DOT MATRIX

COMPATIBLE WITH WORD PROCESSORS CAPABLE OF SENDING PRINTER CONTROL CODES

!"#\$%E'()*. !"#\$%E'()*. 89:; <=>?@ABC DEFCHIJKLMOD PORSTUVWKYZ(\]^_'obcdef9 hijklmopgrs tuvwkyz(|)

RAK-WARE (201)325-1885 41 RALPH ROAD, W.ORANGE, NJ 07052

MENU DRIVEN SOFTWARE

FONT DOWNLOADER & EDITOR COPYRIGHT 1983 RAK-WARE

0 . . EXIT

1 . . . DOWNLOAD FONT

2 . . . EDIT FONT

3 . . RUN DEMO

4 . . INSTRUCTIONS

5 . . CONFIGURE 1/F

(ESC) ENTERS EDIT MODE

J K CHARACTER SELECT

(RTN) MOVES CURSOR TO NEXT CHAR
R REPLACE CHAR - ENTER EDIT
L LOAD FONT FROM DISK
S SAVE FONT TO DISK
D DOWNLOAD FONT TO PRINTER
T TOUGLE SOUND ON/OFF

\$39 + \$3 5/H SPECIFY PRINTER WITH ORDER

TRI-STATE SYSTEMS

DISCOUNT APPLE SOFTWARE

	Retail	Our Price	Retail	Our Price
Lode Runner	34.95	25.95	The Accountant	89.95
Zork 1, II, or III	39. 95	29.50	ASC II Express: The Professional, 129.95	89.95
Zaxxon	39. 95	27.50	Screenwriter II	89.95
Choplifter	34.95	25 .95	Master Type	27.95
Kraft Joystick	49.95	39.95	Bank Street Writer 69.95	49.95
Exodus: Ultima III	54.95	38.95	Word Star495.00	289.95
Wizordry	49.95	37.95	Galactic Adventures 59.95	42.95
Wizardry II-Knight of Diamonds	34.95	25.95	Home Accountant	56.95
Wizardry III-Legacy of Lylgaymn	39.9 5	29.95	Verbatim (10 disks) 5 1 /4" 42.00	26.95

Mail orders to:

TRI-STATE SYSTEMS

P.O. Box 2544 Springfield, VA 22152

or call: (703) 569-9363

Hours: 9AM-6PM LEAVE MESSAGE 7PM-8PM CALLBACK



No credit card penalty!



- We accept VISA or Mastercard (include card # and expiration date), personal checks (allow 2 weeks), or money orders
- VA residents add 4% sales tax
- Include \$2.00 for shipping
- All software products on disk
- All prices subject to change without notice
- We carry a large line of discount software.
 Write us for our free catalog.

353 OUT	EOM ; End of Hacro	388 *****************
940B: AE BE 95 355 940E: EO D9 356 9410: DO 03 357 9412: 4C FC 94 358	LDX ANS CPX #"Y" BNE NEXT JMP INDENT1	94A3: 20 E6 94 390 <cr> 94A6: EE F9 95 391 94A9: AD F9 95 392 94AC: 38 94AC: 38 94AD: ED FB 95 394 SEC 11/pg. input SBC LINESPP; from Driver.</cr>
360 ******* 362 NEXT 9415: A2 D9 362 9417: 8E BE 95 362 941A: A2 FF 362 941C: A0 00 362 941E: B9 DE 95 362 9421: CD BD 95 362	PMC KEYWD/KEY2; Keywd "NEXT" LDX #"Y" ; Compare your STX ANS ; listed word LDX #\$FF ; to this key LDY #0 ; word. This LDA KEY2,Y ; comparison icomparison icompari	94B5: 20 E6 94 39B
9424: 00 OF 362 9426: E8 362 NEXTLT 9427: C8 362 9428: EC BD 95 362 942B: FO OD 362 942D: B9 DE 95 362 9430: DD 7A 95 362 9433: FO F1 362	BNE NO ; by 1st check R INX ; 2 lengths. INY ; If =, then CPX WORDLEN ; each char. BEQ OUT ; is checked in LDA KEY2,Y ; the loop = CMP WORD,X ; the label, BEQ NEXTLTR ; "NEXTLTR".	94C2: 8E F9 95 404 STX PAGELL ; reset count. 405 * 94C5: A2 00
9435: A2 CE 362 NO 9437: 8E BE 95 362 362 OUT 943A: AE BE 95 364 943D: E0 D9 365 943F: DO 03 366	LDX #"N" ; "ANS" gives STX ANS ; the result. EOM ; End of Macro LDX ANS CPX #"Y" BNE IF	9403: C9 60 415 INVERSE CMP #\$60 9405: B0 02 416 BCS FLASH 9407: 09 80 417 ORA #%10000000; INV/FLASHNORM.
9441: 4C 05 95 367	JMP INDENT2 ***********************************	94D9: C9 80 418 FLASH
9449: A2 FF 371 9448: A0 00 371 9440: B9 E3 95 371 9450: CD BD 95 371 9453: D0 OF 371 9455: E8 371 9456: C8 371 9457: EC BD 95 371 9457: FC BD 95 371 9457: B9 E3 95 371 9456: D7 A 95 371	INY ; If =, then, CPX WORDLEN ; each char. BEQ OUT ; is checked in LDA KEY3.Y ; the loop =	94E9: 8E 70 95 429 STX XTEMP 94EC: 8C 71 95 430 STY YTEMP 94EF: 20 02 C1 431 JSR PRINTER; Print Accum. 94F2: AD 6F 95 432 LDA ATEMP; Retrieve reg.
9462: FO F1 371 9464: A2 CE 371 NO 9466: 8E BE 95 371 371 OUT	CMP WORD X ; the label, BEQ NEXTLTR ; "NEXTLTR". LDX #"N" ; "ANS" gives STX ANS ; the result. EOM ; End of Macro. LDX ANS	437 ************************************
946C: E0 D9 374 946E: D0 03 375 9470: 4C 16 95 376	CPX #"Y" BNE THEN JMP INDENT3	9505: AD F6 95 443 INDENT2 LDA DENT3 ; Keywd "NEXT". 9508: DO OB 444 BNE IND2 ; If after "THEN", 950A: AD F5 95 445 LDA DENT1 ; no indent. 950D: F0 06 446 BEQ IND2 950F: CE F5 95 447 DEC DENT1
380 THEN 9473: A2 D9 380 9475: 8E BE 95 380 9478: A2 FF 380 947A: A0 00 380 947C: B9 E6 95 380	PMC KEYWD/KEY4; Keywd "THEN". LDX #"Y" ; Compare your STX ANS ; listed word LDX #\$FF ; to this key LDY #0 ; word. This LDA KEY4,Y ; comparison is	9512: CE F4 95 448 DEC DENT ; loops. 9515: 60 449 IND2 RTS 9516: EE F6 95 451 INDENT3 INC DENT3 ; Keywd "IF". 9519: 60 452 RTS
947F: CD BD 95 380 9482: DO OF 380 9484: E8 380 9485: C8 380 9486: EC 8D 95 380 9489: FO OD 380 9489: FO OD 380 9488: B9 E6 95 380 948E: DD 7A 95 380 9491: FO F1 380 9493: A2 CE 380 NO	CMP WORDLEN ; accomplished BNE NO ; by 1st checking INX ; 2 lengths. INY ; If =, then CPX WORDLEN ; each char. BEQ OUT ; is checked in LDA KEY4,Y ; the loop = CMP WORD,X ; the label, BEQ NEXTLTR "NEXTLTR".	951A: 18
9495: 8E BE 95 380 380 OUT	LDX #"N" ; "ANS" gives STX ANS ; the result. EOM ; End of Macro.	464 ***********************************
9498: AE BE 95 382 949B: EO D9 383 949D: DO O3 384 949F: 4C 1A 95 385 94A2: 6O 386 RTN	LDX ANS CPX #"Y" BNE RTN JMP INDENT4	9534: FO 17 467 BEQ RET ; prop. to "DENT". 9536: AD C4 95 469 NXTDNT LDA BLANK ; One "DENT" 9539: AO 05 470 LDY #5 ; " 5 blanks.
94A2: 60 386 RTN	RTS ; Not any keywor	1. 953B: 20 E6 94 472 NXTBL JŚR PRINTOUT 953E: 88 473 DEY contd.

9541: 18 475 CL(9542: AD F8 95 476 LD/ 9545: 69 05 477 AD(A LINECHAR ; "LINECHAR" C #5 ; by 5 for A LINECHAR ; each "DENT".	CALL FOR ALL YOUR COMPUTER NEEDS Printers:
	Ê NXTDNT	C. Itoh ProWriter 345.00 ProWriter II 600.00
954D: 60 482 RET RTS	S ; Return.	"Hot Dot" 180 CPS 475.00 180 CPS,132_cglumn 675.00
484 *******	*****	Color, 180 CPS 600.00 Okidata Microline 92 429.00
9550: 8E C1 95 487 ST) 9553: 8A 488 TX/ 9554: AE F4 95 489 LD) 9557: F0 06 490 BEC 9559: 18 491 CLC 955A: 69 05 492 NEXTO ADC 955C: CA 493 DE)	X DENT ; of line. Q FINISH C C #5 X E NEXTO	Epson RX-80
9562: 60 496 RTS	S	Wico Joysticks (3-way Deluxe). 35.00
9563: 8D 10 CO 500 DONE STA 9566: AE FF 95 501 LDX 9569: AC 00 96 502 LDX 956C: 4C 02 C1 503 JMF	A STROBE ; Clear keybd. X XSAVE ; Load back Y YSAVE ; X & Y reg. P PRINTER ; Re-transmit.	Koala Pad Touch Tablet
507 ATEMP DS 508 XTEMP DS	1 1 1	SuffleBuffer (128K)
512 LENNUM DS 513 LONNUM DS 514 SUB DS 515 WORD DS 516 WORDLEN DS 517 ANS DS 518 NUMBLK DS 519 PREBLK DS 520 INIT DS	1 67 1 1	AFPLEsurance Diagnostic Controller Card
95C3: B0 523 ZERO HE. 95C4: A0 524 BLANK HE 95C5: 81 525 CTRLA HE 95C6: 8D 526 CR HE 95C7: BA 527 CLN HE 95C8: A2 528 QUOTE HE	X B0 X A0 X 81 X 8D X BA X A2 X DF	In stock word processing, utilities, and game specials: Epson Printer Utility (condensed, italic, boldface, etc.) 30.00 The Artist
95CB: C8 C9 CD 532 AS 95D0: D5 533 MEM2 HE 95D1: CC CF CD 534 AS 95D6: D3 535 RMK HE 95D7: D2 C5 CD 536 AS 95DA: D3 537 KEY1 HE 95DB: C6 CF D2 538 AS 95DE: D4 539 KEY2 HE 95DF: CE C5 D8 540 AS 95E3: D2 541 KEY3 HE 95E4: C9 C6 542 95E6: D4 543 KEY4 HE 95E7: D4 C8 C5 544 AS	EX 05 SC "HIMEM" EX 05 SC "LOMEM" EX 03 SC "REM" EX 04 SC "FOR" EX 04 SC "NEXT" EX 02 SC "IF" EX 04 SC "THEN" * End of Data ********* End of "FORMAT" ********	Ampersoft
		11716 KEMP MILL RUAD SILVER SPRING, MARYLAND 20902 301-649-6868 Call for an appointment or to order Sunday - Thursday, 10 A.M 9 P.M. Free delivery to Crystal City Free delivery to \$4.00 extra
		Quantity Discounts Available

SOFTVIEWS by David Morganstein

C.I.A. (Confidential Information Advisors). You might think the title implies a data base package. The small, unobtrusive ad for this product found in many magazines indicates you will obtain five sophisticated disk utilities and a 60,000+ word guide to the Apple disk. I found the ad to be quite accurate. Most owners of Beneath Apple DOS, an exceptional and well known reference to DOS 3.3, applaud "Beneath" as the most informative reference on the subject of Apple DOS. I suspect many owners of "Beneath" have or will obtain the CIA as a marvelous complement. The five utilities provided are: Tricky Dick (the shell program), the Linguist, the Code Breaker and the Tracer (subroutines which are called from Tricky Dick, only one of which can be loaded in memory at any one time) and the Tracker, a separate program.

Tricky Dick is a general purpose ZAP program for reading, examining, modifying and writing sectors. While it performs just about all of the functions found in other sector editors, it also has several new options which you will find useful. A single keystroke provides you with a help screen, a function common to all the supplied programs. Not only can you dissassemble machine code, you can LIST Applesoft OR Integer Basic programs found in the sector without exiting from Tricky Dick! If you are attempting to modify a commercial program you bought which is supplied in protected form, Tricky Dick allows you to enter non-standard sector marks which may allow you to access your software.

The Linguist is the nibble editor of the package. Its one very novel and useful feature is the ability to decode the address field into the volume number, track and sector. This decoding can be done in any of the three often-used nibble formats. Having examined the nibbles that comprise a sector, you can jump to TD to examine the decoded bytes they represent. One criticism of this routine is that re-entry from Tricky Dick forces a re-read of track zero. This inconvenience can be defeated through an easy to apply modification which limits the track read to a single selected track. Of course this modification must be undone to read other tracks.

The Code Breaker routine is used to modify the "byte translate table" found in the RWTS (read/write track/sector) subroutine in DOS. Fear not if the previous sentence sounded like computerese, the CIA documentation will make it clear! This part of the CIA is used to encode or decode non-standard versions of DOS.

The Tracer is somewhat misnamed. It should be called the Finder (with applogies to Mac!) It is used to locate all sectors which appear to be Track sectors, or Catalog sectors, or the VTOC (Volume Table of Contents). In addition it can search the entire disk for a user-supplied string or it can verify that sectors can be read with user-supplied sector marks.

I found the Tracker to be the least useful program. It is instructive but, I believe, of little value beyond that. Once run, it will provide you with a screen display of the location of the disk drive arm, that is, the current track and sector being accessed. While this can teach you what happens when a standard DOS program or file is accessed, it can not be easily made a permanent part of your screen display for use with non-standard DOS formats where it might be helpful to learn what is happening to the disk drive.

Given the value of the software, I must add that the accompanying manual is practically worth having on its own! While a fair part of the 127 pages is dedicated to using the programs, the instructions are done in a tutorial fashion. You will learn about DOS formatting and storage as you become acquainted with the routines. Two of the chapters are strictly about DOS. You might be able to discover much of the information with a thorough reading of Beneath Apple DOS, but some of it was new and interesting to me. The authors style is humorous and easy to read. My only complaint was the lack of an index (what they call an index is a table of contents). Unlike many products associated with making archival copies of your purchased software, the CIA is not copy-protected. In fact, the disk even contains a couple of "protected" tracks which you use for practice. All of the programs can be moved to a standard DOS 3.3 formatted disk. All in all, a valuable buy. Golden Delicious Software LTD., 350 Fifth Ave., Suite 330B, New York, N.Y. 10001.

Pen-Pal. This low-end entry in the word processing field has a few nice features but may not meet the needs of those with serious applications. It is fairly easy to learn because it does not have a large number of special control functions. This is a mixed blessing since many such features can be quite handy. I found the cursor control keys to be awkward to use: scroll left is Ctrl-Q, scroll right is Ctrl-E, scroll up is Ctrl-W and down is Ctrl-X.

PP does not permit you to use an 80 column board but does give you an eighty column "feel" via a left and right half of the screen viewed in 40 column chunks. You can scroll the window left or right one character at a time, or you can jump 27 characters at a time. While this does the job, I found it confusing since there is some overlap of characters and my eye took a while to sort out what I was seeing.

The program uses a typical format of two operating modes: one for text Entry/Edit and one for Display to let you see the formatted result. However, after edit or entry, you must enter a command which causes the program to re-format the text to view the result in an organized display.

To format output, PP has a small number of embedded characters. These allow for: a new page, titling, line spacing and margin adjustment, as well as line centering and right justification. To use additional formatting capabilities of your printer, you can define up to four control character sequences which can be embedded within the text.

The documentation consists of a 71-page reference manual and several reference cards. A useful tutorial begins the documentation. You will find a "how to get started" section and a reference section, both understandable. Another feature of PP's documentation is on-screen help menus. There are five of these which can be called up to describe program features. Unfortunately, they are only available when the program is configured for 48K systems (which allow about 22K of text, enough for about eight single spaced pages). The menus can not be used with a 64K system which expands the capacity to about 12 pages.

Pen-Pal can read and write both text and binary files, contd. on pg 47

ANCHOR MARK 12 REVIEW UPDATE by George Kinal

Apparently my timely review of the Anchor Automation Mark 12 300/1200 baud "smartmodem" has been pretty popular. I've received letters and phone calls from all over the country. Would you believe that WAP has members in California and in New Orleans?

As other WAP members and I have continued to use the Mark 12, several additional "features" have been uncovered. Here are the most prominent:

- On 300 baud signals that are too strong, the Mark 12 tends to garble the received data sporadically. The most annoying example of this is our own ABBS. This only happens from some telephone exchanges. Presumably, it will go away when the ABBS uses a Mark 12 as well. Anchor originally claimed this was a firmware problem, but a new PROM failed to change the situation. The signal can be reduced in strength by taking your phone off the hook once connection has been made.
- The Anchor modem does not support (send out) the so-called "break" signal. The break is used by some main-frame computers as a means of signalling interruption to an ongoing process, something like Ctrl-C on the Apple and on many BBSs. Even though your mainframe supports the break, you may not really need it for most applications. It comes in handy if you are listing a long file and need to pause or cancel further listing. For on-line editing, line-at-a-time data entry, and the like, the break is rarely important.
- The tone dialing process does not generate the tones for the asterisk (*) or the pound sign (#). These are usually not required for normal telephone call dialing, but are used by some internal systems (PABXs) and accesory equipment such as programmable dialers.
- Early versions of the Mark 12 would sometimes get hung up in a software (firmware) loop and refuse to respond to commands. One WAP member reported that the Mark 12 would sometimes refuse to hang up a call (normally accomplished with the +++ ATZ sequence). I have noted that sometimes after a mistaken connection, the modem will refuse to respond. On the ABBS, the first attempt to use a Mark 12 was not successful, because a call would come in too soon after the completion of the previous call, and the modem would then refuse to respond correctly to commands. At the time of writing, Anchor is supposed to be updating the firmware in the ABBS modem to cure this problem.

These various problems are admittedly annoying, though not serious, in my opinion. With the 2 year warranty, I would expect that Anchor will revise the firmware to fix many of these problems. Some of these deficiencies represent cost-saving measures by Anchor; why do you think the Mark 12 can sell for half the price of the Hayes product? And even the Hayes has some cost-saving design choices built into it. For example, the Hayes cannot operate in synchronous mode like a real Bell 212A. For most Apple][-/// owners, that doesn't matter. But many Lisa, Macintosh, and IBM-PC owners may require synchronous links at some point.

So, I would still say that for the average home/small business computer owner who wants to call BBSs, the Source, CompuServe, etc., or transfer text files to a

remote location, the Anchor Mark 12 has all the essential features at a very attractive price (now, as low as \$225!). If you MUST have RJ 12/13 multiline capability, the "break" feature, the ability to dial a " or " tone, you'll have to find another product. If you're interested in a modem for a BBS, I suggest you wait until we confirm that the firmware exchange will cure the Mark 12's propensity to sometimes "go South" and refuse to respond to commands or properly answer the telephone line.

Softviews contd. from pg 46

providing useful flexibility. The program allows for direct transfer of text files via modem, a feature I have not yet tried. It provides for a lower case chip option and allows you to use a joy-stick as a "mouse" to move the cursor around. It does not allow for footnotes, constructing an index or writing form letters. Howard W. Sams & Co., 4300 W. 64nd St., Indianapolis, IN 46202. Price \$59.95.

ABSTAT. This CP/M based program is a very easy to use, general purpose, statistics package. The descriptive statistics and analyses which can be obtained are of the type found in most introductory textbooks. The two-way ANOVA (analysis of variance) is somewhat limited in that it only allows one observation per cell. A disconcerting fact is that the ANOVA and regression options require different file organizations. Once you choose a "command", the program provides you with options within that choice. The package handled all of my keyboard errors in stride by responding with an intelligible message. Unlike other programs I have used, it never rudely kicked me out of the package. Help in the form of a clear statement of what could be done next was always available by typing "?". It is possible to back out of commands by typing "!".

Data management and processing capabilities are extensive and easy to use with one bothersome requirement: you must specify the total number of variables in your data set at the time it is created. This number must be large enough to allow for additional variables that may be added at a later time. If this number is exceeded, a larger, empty data set must be created and the old data transferred to it. While this operation is easy, it should not be the responsibility of the user. While your data file can contain up to 64 variables, the total number of data items (variables times records) is 2,000.

The 94 page manual, while somewhat brief, is thorough. You benefit from both a table of contents and an index. It contains a sample of the output for most options and a description of the statistical computations employed. Unfortunately, there are no technical references. Anderson-Bell, Box 191, Canon City, CO., 81212. Phone (303) 275-1661. Price: \$395.00.

AUTO-REPEAT DIALING WITH AE-PRO AND ANCHOR MARK 12

by George Kinal

Users who have switched from an "internal" modem, or who are new to the use of AE-Pro Macros, often don't know how to set up the program to auto-dial. The AE-Pro manual has a section on the Hayes Smartmodem which describes how to auto-dial using a macro, but there is no mention of repeated dialing. A letter was published in Softalk recently on how to do this, but it was full of typographical errors. Further, the Anchor Mark 12 is different from the Hayes Smartmodem in that it provides some additional response codes (like "BUSY"), and has no DIP switches.

Here, as a public service (?) is how to perform repeated auto-dial (dial until answered) with this hardware/software combination. (Yes, I know, the phone company will probably put out a contract on me if too many people all start clogging up the network with thousands of call attempts to busy numbers like our ABBS...) To use the following Macros, your interface MUST have the carrier detect on at all times. (See my recent WAP article on this subject). The reason for this is simple: the CD must be on so that AE-Pro can receive the result codes from the modem.

The simplest way to repeat auto-dial is with the following macro:

**AT DP 9868085'%Y\L1 (DT for tone dialing instead of the "DP").

Remember that the backslash is available on the Apple][by prefixing the "/". This simple approach has several deficiencies, especially with pulse dialing. Sometimes the ABBS is down, or a misconnection occurs. Then, instead of "BUSY", the modem sends back "NO CARRIER." Also, when connection has been made, you must "bail out" using ESCape or RESET to actually get on line.

The following pair of linked conditional macros gets around these problems, and also does log-on as well, once connection has been established:

Macro 1: ****AT DP 9868085'~YC2\L1

Macro 2:
'~TR1\EH*^G^G^G^G^G*G**'******WP9999.PSWD'\EF
(WP9999.PSWD is your WAP ABBS ID
number and password, of course)

Here is an explanation of these macro elements:

**** - I find that some delay is necessary for reliability

AT DP 9868085' - Commands modem to dial.

- ~ conditional macro symbol (available on Apple][
 by prefixing the = .)
- Y The "Y" of "BUSY" causes the macro to continue to the \L1 portion.
- C2 The "C" of "NO CARRIER" OR from "CONNECT" causes a jump to macro number 2.
- · an initial carriage return
- T The "T" of "CONNECT" causes the macro to continue, starting with the \ .
- R1 The "R" in "NO CARRIER" causes a jump back to macro 1

\EH - switch to half duplex temporarily.

- * delay
- *G*G etc Send a bunch of bells, which the Apple emits as beeps since it is in half duplex. This alerts the operator that a connection has been established. NOTE: enter the BELL character by prefixing, i.e. type CTRL-W, then CTRL-G.
- ' the carriage return requested by the ABBS

WP9999.PSWD' -log-on sequence with carriage return

\EF - Return system to full-duplex mode

<u>&</u>

PRINT MASTER DELUXE: by Bob Oringel

The Print Master Deluxe program, by David Foard of Soft Byte, Box 5701, Forest Park, Dayton OH 45405, is actually two programs on the same unprotected disk. They are the Print Master program and the Check Master program.

The Print Master program has several sub-programs: File Maker, which creates mailing lists; File Changer, which changes those lists; Labels, which prints labels and also the label lists; Check Writer, which simply writes checks; Envelopes, which addresses envelopes; Arranger, which combines list files of up to 400 entries; Print & Save, a label add-on feature; Storage Disk Maker, a disk initialization program for list files; and File Fixer, which the documentation says, "will help, maybe, if a file won't load, or if the program acts funny". The author includes a Sample File for practice, and a State Names file, for State standard two letter abbreviations.

The Check Master program is a checkbook reconciliation program which, together with Check Writer, provides checking account control for a family or for a small business.

I have tried most of the program options and they work as promised. This is a good pair of programs but its 10-page, 5 1/2" x 8 1/2", photo-offset of dot matrix documentation leaves a great deal to be desired. The author is obviously a fine programmer, but he should invest in a spelling checker program, having written the documentation. There are spelling errors on the disk as well. The purchaser buys the documentation as well as the disk, and that purchaser is entitled to standard American English, in a clearly written, clearly printed text, devoid of abbreviations, and including an index.

A USER'S GUIDE TO GENERAL DISK Utilities

by Bob Trexler

The February 1984 issue of the WAP Journal contains a review of the programs on WAP Disk 37: Utilities IX. Among these is a program called, "General Disk Utilities." I have used this program, (internally documented as "DISK UTILITY PROGRAM, by J. Garbor, 1979") for several years as my "el cheapo" disk snooper and repair aid. Because I have never seen any documentation of this program, I have had to experiment with it to find out how it works. While I do not pretend to know it as well as J. Garbor does, I know how to use it and I thought that some words from me might encourage others to try to use it too.

Now onward towards using GDU, as I will call it for short! The program is written in Integer Basic, so you will have to get Integer up before it will run for you. Let me first summarize what GDU will give you:

- 1. The contents of a given sector of a given track.
- 2. A graphic display of used and free sectors.
- A directory which reveals the statistics on a specified file (track/sector list, address, length, type, and so forth.)
- A nibble editor that permits entering data, then writing directly to a specific sector on a given track.
- I have to admit that once I became familiar with the program, I was thoroughly impressed with its usefulness.

USES

I use GDU mostly when I have trouble with a disk. Sometimes a file (usually a text file) will not load into my word processor. If I really want that file, I break out GDU and look for the trouble. Usually the trouble has to do with being unable to read one of the sectors shown in the track/sector (t/s) list. Something has happened that scrambles the pointers so that the whole of the file cannot be loaded, and an I/O message is returned to me. That's when I know it is time to try GDU.

First, I have to find the file. If I know the exact FILENAME, I will use the directory to find the location of the track/sector list. (If I don't know the exact name but guess at it, GDU will tell me that the file can't be found, if I have guessed wrong.) So the safest bet is to examine the catalog. This is found in track \$11, starting in sector \$0F. I switch to mode 2 to get the whole sector displayed, and also switch to format "A" so that I can read the titles of the files.

In case you have not actually seen sector by sector screen dumps of your files (programs) in the Hex or ASCII formats, you are in for somewhat of a surprise. In the hexadecimal notation, they seem to be pretty much massed hex digits. In ASCII format, you will find then to be a bewildering mixture of flashing, normal and inverse characters and symbols that seem to have very little to do with what you know is in the file. And, oh yes, there is plain old English text mixed in as well. In any event, for you to understand what DOS does, I recommend your getting a copy of the excellent manual called Beneath Apple DOS by Don Worth and Pieter Lechner, available from Quality Software.

This manual is invaluable towards an understanding of the contents and formatting of DOS files. (I will have some occasion to refer to certain illustrations in it, but that's not the reason to buy it.)

In Beneath Apple DOS, figure 4.4 shows the layout of the typical catalog sector. The important thing to know about this layout for our present purpose is that the first three bytes before the file's name are the track and sector where the file's track/sector list may be found, and the file-type code. For example,

BYTE==>00 01 02 03 04 05 06 07 08 09 0A 0B 0C 0D 0E 0F

00 00 11 0E 00 00 00 00 00 00 12 0F 01 C8 C5 CC 10 CC (etc...)

First 17 Bytes of a Catalog Sector

The contents of the byte at OA is 12. This is the track on which this file's track/sector list will be found. The next byte, at OB, is OF. This is the sector. At byte OC is O2, which is the file-type code for an "unlocked Applesoft" program. At OD, OE and OF are the codes for the first three alpha characters in the FILENAME: H, E, L.

Under the conditions I described, in alpha mode, would not see the contents of OA, OB or OC. Instead, I would see something else, and frankly I have not yet puzzled out what the symbols mean (they could be flashing semicolons or brackets or other things). However, I could be able to read the plain English text title of the file, and therefore be able to locate it. After I locate it. by switching back to After I locate it, by switching back the hex mode I can then read the location of the track/sector list. Next, I go to the track/sector list to see what the trouble can be, if any, with the list itself. This is usually determined by my starting at the beginning of the list and attempting to examine all sectors sequentially. The keys "N" and examine all sectors sequentially. The keys "N" and "L" will let me scroll forward or backward. However, "N" and to get to a specific sector, I must ask for it. (You know that DOS doesn't always put content in successive sectors.) You will recall that the T/S list contains the track number and sector number of where DOS has stored the contents of the file. This list is often sequential, but it doesn't have to be. have found the sector that cannot be loaded (even GDU will not be able to load it) I can then copy the other sectors to another disk and salvage most of the file.

UNDELETING A DELETED FILE

You may recall that when you delete a file, the contents of the file remain intact until the disk drive attempts a SAVE following the deletion. In this case, even though you know the FILENAME, typing it does no good because DOS has overwritten the track number of the T/S list in the catalog. What DOS does is to write "FF" into the location of the track data for the file's track/sector list, making it impossible for the Apple to find the track/sector list, and therefore the file. DOS alloctes 30 characters for a FILENAME. If your FILENAME is shorter than that, DOS pads the remainder with "AO's". The last 2 bytes contain the length of the file in LO byte HI byte order. If your file was 2 sectors long, these bytes would be 02 00. A file 2 sectors long that was not deleted would show at its end "...AO AO 02 00". However, a deleted file

would show "AO AO TT O2 OO". The "TT" represents the track of the track/sector list, which DOS has written here when it changed the TT to FF at the front end of the catalog entry. It is possible to undelete the file through simply changing the "FF" back to the track number of the track/sector list, and changing the TT at the end of the catalog entry back to AO. Once you have done that the file's name reappears in the catalog and the program is available again. (Of course, there are "undelete" or file recovery programs that are easier to use, but I think it's nice to know how to do this myself.)

COMMANDS

After running the program, you will be directed to press the space bar. Unless you wish to examine the disk that contains the GDU program, this is the time to replace that disk with the one you wish to examine. (This is also the time to put in a disk that you don't care very much about, so that you can play with it freely. You can do no harm until you deliberately enable the write capability, however.)

Having inserted your scratch disk, press the space bar. The drive runs and the program reads and displays the contents of track 00, sector 00 and gives you the hex number of the disk if you have initialized it with a volume number; otherwise you will see the classic \$FE, hex for 254. The default condition has the following:

Mode 1, Format H, Input and Output radix is H, Initial track and sector are 00,0. Help available by pressing "H".

After pressing H the following commands are displayed to you:

R(ead) W(rite) E(dit) F(ormat) M(ode) I(nrad) O(utrad) N(ext) L(ast) T(est) D(irectory) X(exit)

The following additional commands will not fit in the space provided for the help commands but are also active:

P(arams) C(hange)

In addition, when you are in edit, the following commands are available:

I/J/K/M (Move cursor) U(home) O(set pointer)
R(otate ASCII)
F(ormat) D(eposit)
C(designate slot+ enable or disable write)

Following is an annotated description of the user commands.

- R: You will be asked the track number. Enter it and press return. Then you may either specify a sector number or hit return. Return accepts the present sector; then you may specify the byte at which the display is to start. After that last return, the drive will start and 128 bytes of the requested sector will be displayed in hex notation (mode 1).
- W: You will be asked the track number, and sector start numbers. If you have not enabled the write, you will receive an error message, and there will be no writing to the disk.
- E: Edit. In edit the cursor becomes a pointer (>) which you may move using the I/J/K/M commands.
 - U sends the pointer to the upper left (home) position.

- O lets you enter the desired location at which to put the pointer, rather than move it there manually.
- R permits selecting among three different ASCII formats; normal, inverse, or flashing.
- D converts the selected byte into two question marks ?? and permits depositing the desired HEX value in that location.
- C lets you select the slot and drive which enables or disables (the default) the write capability.
- W activates the drive and writes the contents of a given sector to a track and sector that you specified.
- F: Format. Select either hex (H) or alpha (A).
- M: Mode. View either 128 bytes (1) or 256 bytes (2).
- I: Inrad. Like its sibling Outrad, Inrad lets you specify the track/sector data in either hex or decimal values.
- O: Outrad. (See Inrad.)
- N: Next. N reads the next sector to the screen.
- L: Last. L reads the last sector to the screen.
- D: Directory. This is a mode in itself.
 - F displays the descriptive data for the FILENAME you specify. Includes track/sector list location, length, address, filetype.
 - D deletes the specified FILENAME.
 - S provides a map of the in-use and free sectors on the disk.
 - x returns to main program.
- T: Test. This will fill a given sector with a test pattern.
- X: eXit. Returns you to Integer Basic.
 - P: Params. This command displays the present status.
- C: Change. This command lets you specify the slot and drive you wish to activate, and to enable a write, or disable it. Default is disabled.

CONCLUSION

I have found General Disk Utility to be a practical tool for aiding my recovery of otherwise lost files. But, more importantly, I have found it to be a means by which I could learn more about DOS and its tricks. Together with Beneath Apple DOS, the pair makes a good combination. While It is true, this program cannot match the power of commercial nibble copiers, I think it deserves more attention, and I believe anyone can profit from some experience with it.

TURBO PASCAL: JRT's Promise

fulfilled

by Bill Seeley

A year or so ago, quite a stir was raised in CP/M circles when JRT Pascal was announced for \$29. Many people saw this as an opportunity to learn about Pascal without changing operating systems, and without paying an arm and a leg for one of the 'professional' CP/M based Pascals (\$400 and up). JRT has since gone out of business, and rumor has it that its late, lamented version of Pascal, while worth \$29, was not without its price in quirkiness and unreliability. With the recent announcement by Borland International of 'Turbo Pascal' for \$49.95, it looks as if someone has gone and done it again. The same questions which were asked about JRT Pascal will be asked again of Turbo Pascal: at this bargain basement price, what are the limitations ... what's the catch? After working with Turbo Pascal for about a month, I am happy to report that the limitations are few and I haven't as yet found any 'gotchas'. I can only wonder how Borland can market such an excellent product for so little. Let me count the superlatives!

The feature which initially sold me (which I found out from the ads but from a review in 'Microsystems') is Turbo's provision of a full-screen editor which completely supports Word Star's editing commands. am teaching my son Pascal, and since he already knows Word Star and the rudiments of CP/M, I figured that this product would eliminate the need for him to learn another editor and set of operating systems commands (e.g. the UCSD p-System which we also own), and would allow him to concentrate on the Pascal language it-In fact the Turbo editor works almost exactly like Word Star (but alas provides no help!), which by itself could justify the purchase of this product. More importantly, the editor is integrated quite nicely with the compiler and the rest of the development system. To start the system, you type 'turbo' and in a few seconds you are given the option of loading an error message file (a space saving feature) and are then presented with Turbo's main menu. The menu commands are all accessible with single keystrokes and the switching between functions is instantaneous, since the entire development system resides in memory.

After declaring a workfile with the 'W' command, you enter the editor by simply pressing 'E'. When you are ready to compile the program, you exit the editor with "KD and simply type 'C' ("KD does not save the file to disk as in Word Star - the 'S' command on the main menu is used for this). If there are any syntax errors, the compiler stops at the first one and displays an error message (or error number if you opted not to load the messages at the beginning). If you press the ESC key at this point you will be back in the editor immediately, with the cursor positioned to the offending statement. When all of the syntax errors have been corrected you can run the program by pressing 'R'. If any changes to the source code have been made since the last compile, Turbo will re-compile it before commencing execution. If a run-time error (I/O error, range error, etc.) is encountered, Turbo will again allow you to re-enter the editor to correct the statement in error.

Turbo Pascal has additional features which facilitate the compilation of programs too large to fit in the workspace. The source program can be broken down into segments (e.g. procedures, standard record layouts, etc.) which can be stored in separate disk files and then included with compiler directives embedded in the main program. During compilation of a main program,

if Turbo finds an error in an include file, it will enable you to immediately enter the editor to make corrections. When you exit the editor, Turbo will automatically re-save the include file on disk and then re-load the main program for the next compilation attempt.

Turbo provides 3 forms of output for the native mode object code it generates. The first is output directly to memory, where the code can be immediately executed with the 'R' command. This is suitable for the development of relatively small programs and procedures to be included in main programs. Secondly, object code may be output to a CP/M COM file with automatic linkage of the Turbo run-time library. run-time error occurs in a COM file being run from CP/M, Turbo informs you of the program counter value at the time of the abort. If you re-enter the menu system, and specify the main program and the above P register value, Turbo will automatically load the main program followed by any necessary include files and then place you in the editor positioned to the statement which caused the problem. Finally, object code may be output to a chain file. Chain files (designated with extension .CHN) do not include the run-time library and may be invoked at execution time via the Turbo command CHAIN. CHAIN is analogous to a GOTO and neither parameter passing nor subsequent return to the caller is possible. Information may be passed to chained modules via global variables declared at the beginning of the caller and all callees (preferably via common include files). Regrettably, Turbo makes no provision for the development or linkage of object libraries. Parameterized external procedures declared at absolute address locations are supported, but Turbo provides no way to link them into the object file. The only way this feature would be useable is via a machine language interface to resolve parameter addresses, and the use of DDT to link them - not a very practical solution.

Perhaps Turbo Pascal's most impressive feature is its speed. The ads cite compilation and link speeds which are approximately 1/100 that of the IBM Pascal compiler and MT Microsystems's Pascal MT+, both of which also generate native code. A similar claim of an up to 3 to 1 advantage in execution speed is made for a CPU intensive benchmark program. How accurate these claims are, I cannot say. One example I can offer are the statistics for the most recent compilation of a program I am currently developing on an Apple //e equipped with a 6 mhz Appli-Card. The single pass Turbo compiler translated 600 lines of source code, consisting of a main program and 7 disk-based include files, to a CP/M COM file containing native Z80 machine code in 18 seconds. When compiling and running small programs in memory, Turbo takes on more of the flavor of an interpreter, with the execution phase seeming to commence almost instantaneously. Perhaps it is merely Turbo's well thought out, easy to use development system which makes the compiler appear so fast!

Thus far I have said little about Borland's implementation of the Pascal language itself. Turbo Pascal claims to adhere very closely to Standard Pascal as defined by Jensen and Wirth in their 'User Manual and Report'. Additionally it provides numerous nonstandard extensions which give CP/M users virtually complete control of all CP/M functions as well as direct access to machine level functions. Among these contd.

are the abilitiy to make BDOS calls, to manipulate absolute address locations, and to directly access I/O Among Turbo's more intriguing extensions is the INLINE statement which allows the embedding of hex machine code directly in a Pascal source program. Of course the use of all of these features renders a program less transportable to other systems. On the subject of transportability, Borland International provides native code versions of Turbo Pascal for the following operating systems: IBM PC DOS, Apple CP/M, MS DOS, CP/M 86, CCP/M 86, and CP/M 80. Since Borland's documentaton carefully delineates operating system dependent extensions, programmers can easily avoid these if they wish to develop source code which is transportable to the above environments. One potential problem is the fact that the CP/M 80 version is written in and generates Z80 machine code, which will not run on all CP/M systems, e.g. 8 bit Heath/Zenith and CompuPro systems using the 8080/8085 CPU. The decision to use Z80 machine code was apparently a compromise based on the ZBO's more powerful instruction set and the fact that the majority of CP/M implementations (including Apples) use the Z80 CPU.

Apple users may be more concerned about how closely Turbo Pascal resembles Apple's implementation of the Not being a connoisseur UCSD p-System version. UCSD Pascal I can make only a few observations on this Turbo Pascal of course does not provide subject. high-level language support for the Apple's graphics functions a la turtlegraphics. However, since Turbo since Turbo does permit 'peeking' and 'poking', routines could be developed for directly manipulating the Apple's graphics pages. Other differences are the elimination of the GET and PUT procedures and the provision of extensions to READ, READLN, WRITE, and WRITELN which enable the latter procedures to handle both text and fixed length files. To test the difficulty one might have in converting a UCSD Pascal program to Turbo Pascal, my wife keyed in a 6 page, non-graphics game program (HANGMAN) from Herget and Kalash's 'Apple Pascal Games' using the Turbo editor. It took us approximately 15 minutes to make the conversions necessary to get it running properly under Turbo Pas-The major changes were the substitution of READs and WRITEs for GETs, PUTs and file variable assignments, plus a minor rewrite of the randomization routine.

One final kudo: the Reference Manual. In addition to all of the above, Borland throws in a 254 page, bound manual providing complete documentation of the editor, the development system, and the compiler directives, plus a thorough description of the Pascal (beginners will still require a tutorial however). The manual is well typeset, clearly written and concise, and contains numerous examples to illustrate the various language features. It is extensively indexed, and provides over a dozen appendices, which include the language syntax in Backus-Naur Form, as well as lists of all compiler, run-time, and IO error messages. The description of the terminal installation procedure which must be performed before the fullscreen editor can be used is quite straightforward. Turbo Pascal provides support for over 30 standard terminal types, plus the capability for custom terminal definition if necessary. While Turbo Pascal did not directly support any of the Apple's 80 column cards at the time I installed it, many 80 column cards can emulate common terminal types which are in turn recognized by Turbo. In the worst case, the user would have to answer a series of prompts from the installation program defining the particular 80 column card's escape sequences for things like cursor positioning, clearing the screen, etc. With the Appli-Card I got the best results by first selecting a Televideo 920 driver with the CP/M INSTALL program, and by then specifying the latter terminal type to Turbo's installation program.

In short this is a highly professional piece of software offered at an incredibly low price (their introductory package even includes the source code for a limited, but functional spreadsheet which they call MICROCALC!) How they're able to market a compiler of this quality, this cheaply I don't know. How much longer they'll continue this giveaway is anybody's quess.

THE FORTH COLUMN by Kevin Nealon

On April 7th the Forth SIG had its second meeting with 16 people in attendance, which just goes to show that you can't keep a good computer language down. main topic of the meeting was the installation of the Forth full screen editor (WAP Vol. 701) on the club's Fig-Forth78 (Vol. 105). It seems there was an error in the original instructions Bob Platt gave in his fine article on this subject in the May 1983 WAP Journal (an errata listing was given in the June 1983 To repeat that errata, it should be 73 load, not 21 load, after you have put Vol. 700 into drive 1. For those of you you have a recent version of Vol. 701, there seems to be a defect in this volume. Hopefully, in a couple of month's we will have a new version in the Disketeria, which will have all the modifications needed to install it, and will be able to accomodate Videx and //e 80-column cards. When this is accomplished we will describe in this column how to install the new editor, its use, and a few other facts you'll want to know.

In the meantime, if you are interested in learning about this fascinating language there are two texts that the SIG recommends. Starting Forth by Leo Brodie is an excellent beginning text, a good mix of humor and work problems. The other is the two-volume set Forth Fundamentals by C. McCabe, in which he explains some of the advanced areas in a more complete way and gives many example programs. The Forth SIG plans to use both of these texts during the tutorial meetings.

The next Forth SIG meeting will be held at the office on May 19 at 1:00 PM. Planned topics are: how the new screen editor is coming along, just what is a stack anyway, and am I insulting an ethnic group when I say Reversed Polish Notation.

STUFFING COM-WARE **I** by J. T. DeMay J_r.

Usually COM-WARE][(the communications package that comes with the Novation Apple-Cat) is limited to storing 26 phone numbers in the PHONE LIST file, one for every letter of the alphabet. This may seem enough to most people, but there will always be someone who wants to push the machine to its limits and beyond. For those of us who are not able to live with the 26 number limit, here is a procedure for adding many times the original 26 numbers. The general idea is to create several files of phone numbers of the same format as the PHONE LIST file; then whenever a new set of phone numbers is wanted, just use the <DOS COMMAND from the main menu to BLOAD the new file over the old file. There are a few potential problems using this procedure, but with a little caution they can be avoided.

Decide which phone numbers you would like in each phone list file and then choose a name for each file. Pick something that will remind you of the actual numbers stored in the file. For this example, let's assume there are two groups of phone numbers you would like to use with COM-WARE][; FRIENDS and BUSINESS and each has 20 entries. Here is the procedure:

First make a copy of your COM-WARE][disk and put the original in a safe place. Then BOOT the copy of COM-WARE][. Choose <D> from the main menu to enter a DOS COMMAND. COM-WARE][will respond with DOS COMMAND: You should then enter RENAME PHONE LIST,OLD PHONE LIST and press <return>. This will save a copy of the PHONE LIST file that COM-WARE][uses to store the phone numbers.

Choose <A> to select AUTO-DIAL, then choose <L> to DIAL NUMBER FROM LIST. We're not going to call anyanyone; just modify the PHONE LIST file in memory by using the submenu under the <L> command. Select the <A> DELETE NUMBER FROM LIST option and remove all the numbers you don't want included in this file. Let's do the FRIENDS file first. After you have deleted all the numbers you don't want in the FRIENDS file, enter any new numbers desired. Up to 26 numbers can be saved in each file.

Choose the <\$> SAVE LIST TO DISK option. This will save the file in memory as PHONE LIST. We must now RENAME the file FRIENDS. This is easily done by pressing <ESC> to get back to the main menu, then choose <D> to enter a DOS command. COM-WARE][will respond with DOS COMMAND: Enter RENAME PHONE LIST, FRIENDS and press return. Now whenever the FRIENDS phone numbers are desired, just select <D> from the main menu, and then enter BLOAD FRIENDS,A\$2A4A and press <return>. Dial the numbers as you normally would.

To build the BUSINESS phone list, get back to the DIAL NUMBER FROM LIST menu by pressing <A> then <L>. Use the <#> option to delete all the numbers from the PHONE LIST file in memory. Press the <ESC> key to get to the main menu again. Choose the <D> option again. When COM-WARE][responds with DOS COMMAND: enter BLOAD OLD PHONE LIST,A\$2A4A and press <return>. This will LOAD the original phone numbers file. Now delete the phone numbers you saved in the FRIENDS file using the same procedure we used earlier. Enter the new numbers you would like to keep in the BUSINESS file. When finished, choose the <\$> option to SAVE LIST TO DISK. Once the file has been saved, it must be renamed BUSINESS. Do this with the <D> command from the main menu.

It is important to remember that every time COM-WARE][saves a group of numbers using the <\$> command, it saves it as PHONE LIST. If we are going to fool COM-WARE][into thinking there are only 26 numbers available, we must RENAME our files each time they are saved. It is also necessary to have a file called PHONE LIST on the COM-WARE][disk because it is the file which COM-WARE][looks for when it is BOOTed.

You may add as many phone number files as you like. The only limit is the available space on the disk. Once the COM-WARE][disk has been BOOTed, it can safely be removed from the drive and replaced with another one. If you have two or more drives, the <D>DOS COMMAND works just like DOS 3.3. Just add a D2 to reference the disk in drive two. COM-WARE][will read from or write to the disk last accessed. This should allow ample room for as many phone numbers as anyone needs.

One last step is required. We must create a file called PHONE LIST for COM-WARE][to use when BOOTing. I would suggest deleting all the numbers in the PHONE LIST file in memory, and entering the names of the files we have stored the actual phone numbers in; in this case FRIENDS and BUSINESS. This will serve as a reminder of which names you used to save the numbers. If you have more than a few files, this could be very helpful. When you are satisfied with these names, choose the <\$> option and save the PHONE LIST file to the disk.

The next time your COM-WARE][disk is BOOTed, the names of the files which have the phone numbers will be listed under the <L> submenu. Any of these files can be accessed by BLOADing them from the main menu using the <D> option with the address parameter ,A\$2A4A. (This is the address to use with COM-WARE][REVISION 5.0-3. and a 64K APPLE][e, it may be different for other configurations).

If you would like to use PHONE LIST PRINTER to keep track of all those phone numbers, the following changes must be made:

- a. If you already have a copy of PHONE LIST PRINTER, LOAD it into memory. It is available from the DOWNLOAD section of the WAP ABBS, or from the February WAP Journal.
- b. Enter the following lines:
 - 275 PRINT:PRINT "ENTER PHONE LIST FILE NAME, OR PRESS [RETURN] TO USE <PHONE LIST>: ":PRINT : PRINT" "::FOR I=1T020:PRINT CHR\$(8);:NEXT:INPUT"";NA\$
 - 277 IF NA\$="" THEN NA\$="PHONE LIST"
 - 280 PRINT D\$; "BLOAD"; NA\$; ", A"; AD
 - 320 IF P\$="P" THEN POKE 36,4:PRINT
 "PHONE #";:POKE 36,16:PRINT
 "PASSWORD";:POKE 36,44:PRINT
 "SYSTEM NAME";:POKE 36,59:PRINT
 "I/O FILE NAME":FOR L=1T080:
 PRINT "-";:NEXT
- c. Save PHONE LIST PRINTER.1

contd. on pg 57

THE HOTLINE CALLS BACK... APPLEWRITER //

(Contributing hotliners: Doug Daje, Dianne Lorenz, Lee Raesly, and Tom Warrick.)

Members of the Apple Writer hotline are banding together to return your calls en masse. Each month this column will address the most often asked questions in a specific hotline area. The Apple Writer // group is inaugurating this column with answers to our top ten questions. You will notice how many questions relate to printing problems. We all agreed that the majority of our calls relate to printers; therefore, with your help we are starting a library disk of glossaries of print commands to be used with Apple Writer. If you have developed a glossary for your printer, please send it to the Apple Pi office, c/o Apple Writer Library Disk, on disk or hard copy.

- Q: When I use the backslash to underline as the Apple Writer manual suggests, I get little dashes between the 1 etters. How come?
- A: The backslash enables underlining on a letter quality printer only. To underline on a dot matrix printer, you will need to embed the printer's command to begin and end underlining using Ctrl-V. Most printers use an ESC followed by a letter or For example, the Prowriter, NEC 8023, and Apple Dot Matrix begin underlining with ESC X and end with ESC Y. This information can be found in your printer manual.
- Q: How can I find and replace returns in my text? Nothing happens when I use the usual delimiter, /, and the right bracket,], to indicate a return.
- A: On page 65 of the Apple Writer //e manual is an interesting chart that will answer your question. There is no way to represent a RETURN using the normal delimiter, /. However, if you select another delimiter, the ! for example, follow the line across to the Carriage Return column and you will see that you can represent a RETURN with the pound sign, #. To remove unwanted returns from you text, respond to the Find command with !#!!, i.e., replace every return with nothing. You will have to reinsert the returns that marked the ends of paragraphs, as this command removes all returns.
- Q: When using the backslash to underline on a letter quality printer, the / symbol creates a space. If a period follows the underlined word, it doesn't look too good floating out in space.
- A: Most printers have a command to backspace. Several printers use Ctrl-H. Embed this command after the closing underline command and before the period to close the unwanted space. You won't have this problem with a dot matrix printer because the command to underline does not create a blank space.
- Q: I'm trying to send printer controls to my dot matrix printer, but it just isn't listening. Don't you use Ctrl-V to embed the CHR\$ number that you need?
- PRINT CHR\$(number) can be a printer control string, but is sent from BASIC, not Apple Writer. The letter that corresponds to the ASCII code is what you want to send to your printer, usually





prefaced by ESC, e.g., if the BASIC command for compressed print is PRINT CHR\$(81), then you would send an ESC Q from Apple Writer. The ASC(Q) = 81. Most printer manuals have an ASCII code chart in the appendix.

- Q: Why do footnotes and page numbers not appear on the final page?
- A: Whenever you use page numbering or footnotes, the last item in you text must be .FF, which causes a form feed or page throw and forces the errant footnotes and page number to print.
- Q: I need to use the backslash,\, in my text, but it causes everything to be underlined that follows it.
- A: The \ symbol is defined as the underline token in the print menu. If you need to use this character in your text, (for instance to answer this question), change the underline token in the same way you change any other parameter in the print menu, by typing UT and whatever symbol you want to represent underlining or just UT and return to eliminate the underline symbol temporarily. (Note: On the NEC 8023, the \ is used to represent one of the superscripted numbers in the Greek alphabet. It is impossible to put this number into a print glossary unless you redefine the underline token.)
- Q: In using the vertical format commands, TM, BM, PL, and PI, I cannot get the number of printed lines per page that I want. What's the secret?
- A: Contrary to the way it sounds, that you would specify the number of printed lines to be the that you would number of lines of print per page, you actually add up the top margin, bottom margin, header, footer, and footnotes and put that number in the print menu for # of printed lines. These must all add up to less than the page interval which is usually set for 66. Any difference between printed lines and page interval will be made up with blank lines.
- Q: Is there a way to get more than 128 characters per footnote in Apple Writer?
- When you are approaching 128 characters, A: Yes. close the footnote, add a space and open another footnote. You can go on with your footnote in this way up to 1024 characters...probably enough for anyone.

USING WPL TO CUSTOMIZE APPLEWRITER //E

-by Dianne Lorenz



WPL, or Word Processing Language, is a programming language utility that is part of Apple Writer //. With WPL you can write little programs that do nifty things for you when you are using Apple Writer. Most people are so happy when they finally get comfortable with Apple Writer that they don't look beyond it to the accompanying WPL manual. And if they do, one look at a WPL program is enough to convince the novice that it's something they can live without. Your Apple Writer disk has several program written in WPL on it already. These programs are accessed by the print/program command, Ctrl-P. WPL is the program part of this command. Explanations of the programs you already have and how to run them can be found in the Apple Writer manual. The following programs illustrate some of the simple functions that WPL can perform. More sophisticated programs will be illustrated in future issues. If you are already programming in WPL and have some helpful utilities, please send them to this column for publication.

MULTIPRINT

A function noticeably absent from the Apple Writer print menu is the option to print out additional copies of the text in memory. Type in the program below exactly as is and save it under the name of Multiprint. When you need multiple copies, load the document into memory and type Ctrl-P, DO MULTIPRINT. An explanation of the program follows the listing.

START PIN Please enter the number of copies =\$a PSX PRINT PNP PSX + 1 PAS(x) =\$b PCS /\$a/\$b/ PGO QUIT PGO PRINT QUIT PQT

All commands that are part of the WPL language are preceded by a P. You will recognize that all commands that are embedded or are reached via the print/program menu are WPL commands. Therefore, to print in WPL, the command is PNP. WPL follows the same format and execution logic as assembly language. Here's what's happening in the above program, line by line.

LINE #1: START is a label that is optional. Labels are mandatory if you want to get back to a line for a loop or repeat. The labels PRINT and QUIT are not optional as you will see as we progress. PIN is an input statement. Whatever is answered to the question, "Please enter the number of copies?", will be stored in the variable \$a. Yes, \$a, not a\$ as in BASIC...just to keep you on your toes. There are only 8 string WPL variables, lower case \$a - \$d and upper case \$A - \$D. Lower and upper case x, y, and z are the six numeric variables.

LINE #2: PSX 0 is equivalent to set X to 0 or LET X = 0

LINE #3: PRINT is a label. PNP tells the printer to print whatever is in memory at this time; hopefully it is the document of which you want multiple copies.

LINE #4: PSX + 1 is equivalent to LET X = X + 1.

LINE #5: PAS(X)=\$b is equivalent to LET \$b = X. This

statement assigns the value of the numeric variable X to the string \$b so that the following comparison can be made.

LINE #6: PCS /\$a/\$b/ compares the value of the two strings \$a, the original input string of the number of desired copies and \$b, the value of the numeric variable X which is the number of times the program has executed or printed out the contents of memory. Now a familiar logic branch occurs. If the comparison evaluates to true, i.e., \$a = \$b\$ then the next statement is executed just like an If/Then statement. If the comparison evaluates to false, then the next statement is ignored and the one following it is executed.

LINE #7: PGO QUIT sends the program to the statement labeled QUIT if the comparison statement evaluates to true.

LINE #8: PGO PRINT sends the program to the statement labeled PRINT. It will be executed each time the comparison statement in LINE #6 evaluates to false. This forms the loop that allows the program to continue until it has printed out your text in memory the number of times that you requested.

LINE #9: QUIT is a label. PQT ends the program.

Look for an interactive merge program that will allow you to merge a base letter or text with names and addresses in the next WPL column.... &

SAVE YOUR APPLE II/II+
with a MACRO FUNCTION CARD
ADDS CAPABILITIES, KEEPS COMPATABILITY

GIVES STANDARD APPLE COMPUTERS 3 KEYBOARDS!

- 1. Standard keyboard
- 2. 70 FIXED MACRO function keys
- 3. 120+ USER DEFINABLE function keys

USER DEFINED KEYS MAY BE STORED AS DISK FILES OVER 700 CHARACTERS MAY BE USER DEFINED APPLESOFT AND CP/M FIXED MACRO KEYS PROVIDED PROVIDES YOU WITH A 128 KEY TYPE-AHEAD BUFFER GREAT FOR CUSTOMIZING KEYBOARDS TO SOFTWARE COMES WITH MACRO CARD, SOFTWARE AND MANUAL MACRO KEYS ARE TRANSPARENT TO SOFTWARE EASY TO INSTALL. EASY TO USE. POWERFUL!

Best of all - the price: ONLY \$75!**
Complete with 90 day warranty.

SYSTEMS SERVICES CO. 1125 SHANNON PLACE HERNDON VA 22070 (703) 435-3896

DEALERS WANTED

* \$60 to qualified handicapped persons. Virginia residents add 4% sales tax. Add \$1.50 for shipping and handling.

MAGIC WINDOW II AND APPLE-WRITER //e: A Teacher's Review

by Anne F. Moeller

Magic Window II and Apple Writer //e word processing programs approach the job of computer-assisted typing from two quite different directions. They both have their strong points, and each has its fans.

Apple Writer //e is designed for use with Apple Computers only. If you try to boot it up on the Franklin ACE, you will receive a message to this effect. Its main drawback is speed. A good typist would be very frustrated with Apple Writer's limitation of 65 words per minute. Typing above this speed, the program drops characters. That, alone, precludes its use by serious word processors.

Apple Writer //e has the usual wraparound feature one would expect from a word processor. It is easy to delete words, a bit awkward to strike over. Inserting material is very easy - just place the cursor where you want the new material and type. All lines to the right will make way for the new material. There is an "express" cursor feature that can be very handy for getting around the editor. Just hold down the closed apple while pressing the arrow. Apple Writer allows for easy and quick pasting and glueing of words and paragraphs.

The main problems with Apple Writer arise from the fact that formatting is done separately from data entry. The typist enters data into the editor without regard for spacing, margins and paragraph identations. All formatting is done through the printer setup menu or with embedded commands. This means that the copy produced on the printer can look quite different from the way it looks in the editor. The operator can preview the printout by printing to the screen, however.

Even so, things get frustrating with Apple Writer when the typist wants to do anything more than type simple paragraphs. Any columns must be typed correctly the first time. Additions or deletions rearrange the spacing, but this will not be apparent to the typist until the material is printed. Then, it is a game of find-the-invisible-problem. Arranging two columns with one left-justified and another, opposite, right-justified, can be very tricky.

Apple Writer comes with a very impressive feature for the producer of term papers - it will automatically print the footnotes at the bottom of the correct page - theoretically. The wraparound feature is inactive in the footnote mode, and no more than about 60 strokes can be included in a footnote line. There is no way other than counting strokes to tell when to return, since the editor has no corresponding margins. Even then, the footnote feature may not work correctly, try as you may to appease the footnote spirits in Apple Writer.

Every footnote requires a superscript. In Apple Writer any special feature calls for a very complex string of commands unless you are using an Apple printer. For exampe, with an Epson FX-80 printer, the following commands are required to print a superscripted number one: <Ctrl>V, ESCape, S, O, 1, <Ctrl>V, <Ctrl>V, ESCape, T, <Ctrl>V.

Printer commands are much simpler with Magic Window II. This is because the program adapts itself to any equipment the user may have. A "driver diskette" configures the program when it is booted up. The driver

diskette holds the configuration information and the files created by the user. Making a driver diskette is very simple - just answer three questions about what kind of equipment you use. If necessary, the disk will be initialized at the same time.

With Magic Window, what you see is what you get. Margins and spacing are set before typing begins - just like with a typewriter. The user can see how the material will look as it is being entered. Columns can be edited with ease. It is easy to arrange material in complex displays, and change it without concern that it will print as desired.

In order to add material with Magic Window, the user must make room. Press <Ctrl>T to split the line where material is to be added, and type. Space for the added lines will be made as typing continues. Then, lines can be closed up by using <Ctrl>G (for glue). Of course, Magic Window has a wraparound feature and "cut and paste".

Magic Window seems to have no limitation on speed of typing. If the user has a good keyboard, (Apple //e and Franklin ACE are both fine), Magic Window is just as efficient to type with as an IBM typewriter - even at speeds close to 100 words per minute!

Magic Window goes under disguise as FRANKLIN ACE-WRITER. This is the version I use. By comparing the manuals for both, I determined that Magic Window and ACEWRITER are the same program. They are both published by Artsci, Inc., and written by Bill Depew. On this basis, I approved an order for Magic Window II word processors for use in the Computer Applications class that I teach. The programs are, indeed, very similar. The files are completely compatible (and stored with a .MW following the file name in both cases). Two commands are different: To leave the editor with ACEWRITER, press ESCape; with Magic Window press <Ctrl>A and @. The command to insert a line is different, as well. Otherwise, they are basically the same program.

Both Magic Window and Apple Writer have features that allow the user to select excerpts from stored material to load into memory. With Magic Window, this must be planned for, since the material must have been stored as an "unformatted file". With Apple Writer, no such planning is required; however, the careless user will find that there is no automatic memory clearing when a new file (or portion thereof) is added to memory. Magic Window will clear memory between loading formatted files (with a warning and your approval, of course).

Apple Writer provides a programmed form letter feature that can use Quickfile records for addresses. There are some other automatic features available, as well, but they are designed for business applications seldom required by the personal computer user.

For the serious typist Magic Window seems to be a better bet than Apple Writer. Being able to type as fast as I like and see how material will appear before it is printed are features I consider requirements. Apple Writer can be a useful program for the less proficient typist, however, especially if it is used mainly for straight typing - no fancy stuff. The fancy features in Apple Writer seem designed more to please a programmer than to provide tools for the contd.

....

office, because the advantages of the special features are outweighed by the disadvantages of the speed limitations. (In other words, if the typist is good enough to work as a word processor in an office, the speed limitations of Apple Writer //e will be more frustrating than the special features are useful.) That is why I feel these two programs approach word processing from two quite different directions. Apple Writer is a programmer's program; Magic Window is a typist's program.

(Ed. Note: The author is a high school teacher of Computer Applications. This article is based on experiences gained in training students in word processing on the Apple //e.)

Com-Ware][contd. from pg 53

While we are talking about the Novation Apple-Cat, would like to attempt to explain another "mystery". You may have noticed a SYNTAX ERROR right before COM-WARE][dialed a number from the list. This is what I think happens: When COM-WARE][tries to dial a number, it first looks to see the I/O FILE name associated with the number requested. It then appends this filename to a BLOAD instruction which it sends to DOS telling DOS to read the information from the disk. If the file exists, then DOS will BLOAD it into memory and change the TERMINAL characteristics accordingly. Since most of the systems we call use the same characteristics, there is no I/O FILE associated with these phone numbers. When COM-WARE][appends the null string to the BLOAD instruction, DOS complains with a SYNTAX ERROR. However COM-WARE][recovers nicely. In fact, you may not have noticed the SYNTAX ERROR at all.

As always if you have any comments or suggestions I can be contacted though the WAP office, or the phone number in the front of the WAP Journal.

WHAT IS A PROGRAM REVIEW?

by Bob Oringel

After having several of my reviews of computer programs published in these pages, someone has finally asked: What is a review? Are there review criteria? Is there bias? What are the qualifications necessary to review programs? (Or, "Who are you to review computer programs?")

My subjective answers to the questions raised above follow. A computer program review is someone's judgment of that program. Hopefully, the reviewer has tested the program to ascertain whether it meets whatever criterion are set up. Mostly, the criteria is, does the program do what it says or its advertising says it will do?

Does the reviewer write from a biased position? Of course, he does. Other similar programs have shaped his opinion. In my case, fragmented or otherwise flawed documentation sours my estimations. Hopefully, again, the reviewer is not also the program's author, or a relative, or even an employee of the program's publisher. That would constitute unfair bias.

And as to the qualifications of the reviewer, they are, in my estimation, twofold. The reviewer must be a program user, but not necessarily a computer software or hardware expert. The reviewer must also be more facile with the American English language than he is with either high or low level computer languages. Modesty prohibits comments on my personal facility in that communication medium.

PRINTER SPECIALS

DM = dot matrix, LQ = letter quality 10/15" = carriage, parallel type

Best DM print quality: Oki-Data 92A, 160 cps, DM10 \$429, DM15 \$765

Best repair record: Prowriter 8510, 120 cps, DM10 \$349

Best Epson-compatible: Gemini-10X, 120 cps, DM10 \$289, DM15 \$429

Most features: Delta-10, 160 cps, DM10 \$479, DM15 \$599

7-color model: Transtar 315, 50 cps, DM10 \$462

Fast Letter Quality: Printmaster F-10, 55 cps, LQ15 \$1395

With keyboard & keypad: AJ831, 30 cps, LQ15 \$749

Portable Letter Quality: Transtar 120, 14 cps, LQ13 \$449

INTERFACE CARDS for Apples: standard \$49, graphics \$75

VF ASSOCIATES

6327 Western Ave, NW, Wash, DC 20015 (202) 363-1313

Highest Quality, Lifetime Guarantee!

DISKETTES

\$1.65 5½" soft-sectored, hub ring, double-sided on APPLE drives -- 100 for \$155, 100 single-sided for \$149.

Hard plastic stand-up 10-diskette carrying cases \$2.75 each, 4 for \$10 (beige, black, blue, green, grey, red, yellow). Smoked-plastic flip-top 75 diskette file cases, \$19.50. Heavy-duty nibbling tool, \$22.

Disk Drives

\$199 100% APPLE-compatible, 40-track, full-size, Siemens type quality drives, with manufacturer's 1-year warrantee. Controller card, \$65.

COD & VISA/Master Card orders welcome. Add \$4 for shipping & handling (only \$2 for orders under \$50) plus 6% sales tax for DC residents. Send for our catalog.

VF ASSOCIATES

Western Ave., N.W., Wash., D.C. 20015 (202) 363-1313

A LETTER TO THE PRES/ED

Dear President and Editor.

Since you have now twice in the WAP Journal explored the reasons for the limited member response to your open invitation to brainstorm on the direction the Pi should pursue in the future, I thought I'd write to share an idea or two as a relatively new member.

I joined WAP about four months ago, after seeing your table at the computer show at the Washington Conven-I have attended all but one plenary tion Center. meeting since then. I have not attended a NEWSIG meeting, partly because it was canceled the first Saturday I attended the general meeting (garage sale day) and partly because the evening meetings at the Pi office have not been convenient for me (I live in Arlington and often work till 7:00 p.m.).

Perhaps all of my perceptions of the WAP would be clearer, and maybe better, if I'd gone to a NEWSIG meeting. Perhaps not. Either way, please take any comment I might offer in that perspective. I'm not an expert on how organizations are supposed to work, nor on how WAP has worked in the past or is supposed to be working now. I'm writing out of a fascination (and working now. I'm writing out of a fascination (and appreciation) for the dynamics of a group like this and because your editorials, as well as several of your comments during the business part of meetings, have given me the impression that you feel there's something wrong.

In the April Journal, you asked, "What has happened to the concept of participative management, alias democracy?" Later, you observed how "surprisingly few" members attend the weekly NEWSIG meetings. While I can appreciate the stylistically exaggerated tone of your comments, I myself as a newcomer have been surprised by how much is done by strikingly few people in WAP. Frankly, I'd expected to see a lot more "grass-roots" action, a lot more comradeship among members in general, particularly because of the "self-help" image one ascribes to any "users' group." Simply put, rightly or wrongly, I was expecting more of a sense of community.

I would be quick to admit that such an expectation may be unrealistic in a big metropolitan area like this. But given the technical, exciting, almost history-making nature of this interest we in WAP have in common, as well as the almost absolute chaos in the hardand software markets today, I think it's understandable that a newcomer such as myself would hope for some sense of community.

To be honest, I have to concede that I have not done all I could to immerse myself in the group. As I said above, I have not attended any SIG meetings. All I've done is attend the plenary sessions, try to strike up conversation with the person(s) sitting near me, and volunteer to deliver copies of the Journal to a store near my home. In the future, I'd be happy to help out with the writing, editing or distribution of the Journal.

Nonetheless, I'd like to pursue your points about member involvement further, first, with a couple observations:

WAP membership is made up of some of the most diverse and sophisticated people in this country. Not only are they potentially important people in politics, science, medicine, education, business, journalism, etc.; they are, by virtue of their interest in computers, probably among the most innovative and forwardthinking in their areas.

The sophistication and diversity of this membership must put a burden on the Pi that other clubs do not / have to endure. Our fellow members are potentially quite demanding - and perhaps a little hard to please - but they might not be accustomed to getting involved in the tedious detail of projects.

All other differences between WAP members aside, it seems that there are two types of people in WAP: those who have almost unlimited resources and can afford to pant and drool at the sight of any new hard- or software, and those who must make do with limited resources and want to focus on learning the best way to get their older, simpler machines to do more at little or no expense. It's the difference between the guy who sees the Pi as a forum for discussing new products and the guy who wants to learn neat, little tricks that are going to help him squeeze a little more service out of his Apple][+ without buying something new. This dichotomy in the membership is sure to have some effect on the level of member involvement.

can't say how successful Pi activities have been at reaching a balance between these two groups' desires. You would have a much more balanced perspective on this than I would, but at several meetings I have felt that discussions not only focused a lot on new things, but on expensive new things.

Perhaps I'm wrong, but I personally think that a number of demonstrations could be done without a lot of talk about new products. In fact, it's often just as exciting to learn a new trick with old software than to buy something new. During the last meeting, I read Bruce Field's Q & A explanation of using the embedded command "[V], left-arrow, [V]" to compensate for Apple Writer]['s underlining problem. For me, trying it out - and seeing that it worked - was as much fun as booting up new software.

By no means do I think that WAP discussions should be limited to such topics. The utility of the organization would certainly decrease rapidly if it were, since people are always going to be attracted to new stuff. I myself oversee the purchase of computers and computer-related equipment in my office and need to know the "big picture" of what's new in the microcomputer industry and marketplace.

It was interesting to see the response to the various ideas for future meetings tossed out at the last meeting. While topics that went beyond the basic home computer setup - such as "coprocessors," which in themselves can be quite an investment - were loudly approved by the group, those on ways to make better use of equipment - such as advanced Applesoft programming and a disk drive clinic - were only lukewarmly received. This indicates that WAP has been quite successful at reaching the balance between new and old that the majority of members would like and that financialy limited members are in the minority.

I mention all this not necessarily because I think that a change in policy is necessary for the rebirth of democracy. I just wanted you to know that up in those chairs there sit some of us who would be more active in the club, including at an organizational level, if the club discussion did not focus so much on the investment-intensive aspect of our hobby.

In such a technical area as microcomputers, the individuals who know the most are very often going to tend, wittingly or not, to intimidate the less-informed. It's a fact of life in all groups that a hierarchy develops, but the technical nature of com-

contd.

puters aggravates the situation and creates sharp differences between "insiders," who are the sought-after aristocracy, and "outsiders." It seems the latter group is eager to talk with the former but not with other "outsiders."

The two or three gentlemen who hold the 9:00-10:00 Q & A session each meeting have done much to close this gap. But, still, they can't change human nature; some Pi members have made thorough knowledge of the Apple a pillar of their egos, and there's no way (and, perhaps, no reason) for them to share their knowledge, in English, with the less informed.

Given all this, I conclude that there is nothing that really needs to be, can be or should be done to substantially change the overall structure, orientation and activities of the Washington Apple Pi. In my opinion, any major change would diminish the WAP's effectiveness as an organization devoted to serving persons from throughout the Washington metro area who own all kinds of Apples and Apple-related equipment. To break membership into smaller geographic areas or to narrow the group's orientation (for example, away from the old][+ and toward Apple's newer, sexier machines) would alienate such a great number of members that I wonder if the Pi as we know it would survive.

On the other hand, it seems to me that some sort of change on the individual member level may be in order. I'm referring mostly to the creation of a slightly more "grassroots" or "open" environment, an ambience that would be a little easier for non-expert, limited-resources newcomer to penetrate.

Of course, the club leadership cannot and should not dictate what goes on between members. But you and the other officers can help (at least for new members) define what the Pi is: Is it a consumer group that helps warn members about shoddy products and misrepresentation in advertising? Is it a forum for members to promote products, some of which they have a financial interest in? Is it an educational group to research programming tricks, develop new software applications for the handicapped and other special-interest users? Is it to share information about emerging trends in the microcomputer industry in general? Perhaps the answer to this is written in the Apple Pi's charter, which I have not read, but it would not hurt to remind the membership of it.

Well, little did I know my few "observations" would go so long. My apology for being so uneconomical in my presentation. As I said above, all I wanted to do was work out a few ideas I had about why I, as a newcomer, have felt that, though the Washington Apple Pi is good, it could be better.

Fulton T. Armstrong

FREE SHIPPING

VERBATIM DATALIFE disk(10 24 packs in plastic case. SS, DD)(@23 for 100 packs or more) MITAC MATE-I disk drive(100% 179 APPLE compatible, SHUGART 390 mechanism) SYNCO 12" amber monitor(18MHz) 109 Z-80A card(4 MHz) 75 80 column card 80 16K RAM card 45 Parallel printer card(cable 59 included) EPSON MX80 F/T printer 409 EPSON FX80 printer 525 MITAC 12" amber monitor(20 119 MHz) ZENITH 12" green monitor 89 (ZVM-123) AMDEK color I plus 13" monitor 289 MITAC professional joystick 22 (metal case with 2 buttons. 360° cursor control, auto centering & 2 fine trimers) MITAC AD-10 WINCHESTER 10 MB 1099 with controller

MICRO STAR COMPANY
P. O. BOX 2307
COLUMBIA, MD 21045
(301)730-7172
M - F 10:00 - 7:00
SAT. 9:30 - 1:00

Terms: Add \$1.00 handling fee per * order. MD residents add 5% tax. *
Personal or company checks allow 2 * weeks to clear. COD accepted by M.0* or cashier check only(add \$1.65 COD* charge). Prices are subject to change without notice. Q'ty is subject to * availability. MC & VISA customers * add 3.5% surcharge. Manufacturer or * MSC warranty provided. *

TRANSFERRING BINARY FILES by C. Swift, Prop.

When I finally got it into my head that a Binary File isn't magic, I started taking more interest in learning about this fascinating and powerful aspect of programming. No longer do I tremble when a CATALOG shows a "B" listing instead of the safe and comfortable "A". I smile smugly and think (rightly or wrongly), "I know what you are!"

Right there in a B file is located the data needed to print a hi-res picture ... or reproduce a long document ... form instructions for the computer ... or just list information. How versatile!

Then came the moment when I wanted to transfer a B file from one disk to another. GADS! It wasn't enough to LOAD and then SAVE. It wasn't even enough to BLOAD and then BSAVE. It wasn't that easy at all! It was resistant to my earnest hopes and wishes. (Of course, my][+ treasure knew what it needed all along, but it wasn't talking...)

AHA! B files have addresses and lengths. Now who would have ever thought of such a thing? But there it was in the literature, big as life, and chortling that I had never noticed it. "Come play with numbers", it taunted me. And so I fumbled and struggled, and, to my ever-lasting surprise, with some success! Ah, the happy thought of never again having to be snubbed by a B file.

The pleasure of knowing how to transfer a Binary file from one disk to another was the well-known joy forever. But it was tedious and prone to my constant proclivity toward typing in the wrong digits at just the wrong time. The solution? Since my Apple was doing this to me, why not let it do the work for me?

Thereby, the following program. It is designed for my one disk drive, and goodness knows whether it is any good for anything other than by modest 48K, but it works for me, and that's just what I want.

```
REM TRANSFERRING BINARY FILES
       REM BY C. SWIFT, PROP.
       ONERR GOTO 1000 : REM I MAKE LOTS OF MISTAKES!
HOME : PRINT SPC (6); : INVERSE : PRINT
"TRANSFERRING BINARY FILES " : NORMAL
       VTAB 5 : PRINT "--INSERT ORIGINAL DISK"
       VTAB 7 : HTAB 1 : PRINT "--PRESS <RETURN>
       FOR CATALOG":: GET Z$
IF Z$ < > CHR$ (13) THEN 40
       PRINT : PRINT CHR$ (4) "CATALOG"
       PRINT : PRINT : PRINT INPUT "NAME OF BINARY FILE: "; FILE$
 70
 80
 90
        PRINT : PRINT
       PRINT "PRESS <RETURN> TO " CHR$ (34) "BLOAD" CHR$ (34) " "FILE$
100
       VTAB 23 : HTAB 20 : GET Z$
110
        IF Z$ < > CHR$ (13) THEN 110
120
       PRINT : PRINT : FLASH : PRINT "LOADING...";:
NORMAL : PRINT " "FILE$
PRINT : PRINT CHR$ (4) "BLOAD" FILE$
130
       HOME : VTAB 5
PRINT FILE$" BLOADED" : PRINT : PRINT
PRINT "INSERT NEW DISK..."
150
160
170
       PRINT : PRINT : PRINT "PRESS <RETURN> TO "
CHR$ (34) "BSAVE" CHR$ (34) " "FILE$
VTAB 18 : HTAB 20 : GET Z$ : IF Z$ <>
190
       CHR$ (13) THEN 190
      PRINT : PRINT : INVERSE : PRINT "BSAVING ";: NORMAL : PRINT " "FILE$
```

```
210 PRINT : PRINT CHR$ (4) "BSAVE"FILE$" ,A"
        PEEK (43635) * 256 + PEEK (43634)
PEEK (43617) * 256 + PEEK (43616)
        HOME: VTAB 5
PRINT "BINARY FILE "FILE$" HAS BEEN LOADED
        ON NEW DISK"
        VTAB 12: PRINT "PRESS <RETURN> TO REPEAT..."
PRINT: PRINT "PRESS <ESC> TO END PROGRAM..."
VTAB 22: HTAB 19: PRINT "<>"
VTAB 22: HTAB 20: GET Z$: IF Z$ <> CHR$ (13)
 250
 260
         AND Z$ < > CHR$ (27) THEN 270
         IF Z$ = CHR$ (13) THEN 10
 280
 290
        HOME : END
1000
         REM ERROR CONTROL
         HOME : VTAB 12 : PRINT "WHOOPS! --- TRY AGAIN" FOR I = 1 TO 1400 : NEXT
1010
1020
```

AUTHOR

1030 GOTO 10

GUIDELINES

We have had quite a few requests for guidelines for authors of articles in the Washington Apple Pi Journal, so perhaps the following will help you to help us.

First and foremost, we want your articles - on any subject pertinent to the use of microcomputers - in any size, shape or form. If you do not use a word processor, we will type from handwritten or typed copy, provided that you give us sufficient time to meet our deadlines, e.g. it should arrive at the office by the 5th of the month. But, if you do use a word processor, and your article is more than a page or so, please submit it to us on a disk. We will return the disk to you (true, we have been a bit slow in doing this, but we will try harder).

We can accept most any file produced by an Apple][or //e computer. We use ScreenWriter which will accept any text file directly. If your masterpiece is in a binary file format, we can easily convert that, with a pass through one of our handy-dandy utilities, to a text file. If you use Pascal, we can "Huffin" your file into a DOS text file. We can convert CP/M files to DOS files (here, we prefer a file that does not have justifying spaces and carriage returns after each line, but we're not fussy about this).

We prefer to print all the articles and listings on our letter quality printer, so that there is a uniformity of print. If you have listings, send them on a disk also. We can convert Applesoft listings to a DOS text file, as well as Pascal and CP/M listings. Machine language listings may present a bit of a problem, so you might need to consult with us about that.

If you have special commands from your word processor, i.e. underlining, centering, paragraphing, etc., don't be concerned about removing them. We can convert them to commands for ScreenWriter.

Our regular format is 54 characters per column line, but you do not need to format for this. Just give it to us in whatever line width you prefer. The only thing we need to know is where the paragraphs end.

contd. on pg 62

CONVERTING CP/M FILES TO DOS by George V. Kinal

Washington Apple Pi club library disk #402 contains on it a program entitled "APLXFR.COM" which permits the conversion of Apple CP/M text files to DOS 3.3 format, similar to Microsoft's "APDOS" utility that converts in the other direction. Also on this disk is a file named "APLXFR.DOC", which is supposed to have the instructions for using the utility program.

I encountered several difficulties in applying this utility. First of all, the operating instructions are not accurate. They imply that you can designate the disk drive associated with each file, for example D1:Applefilename=B:cpmfile.ext. That does not appear to be true. The drives should NOT be specified in the command. Instead, the file to be converted must be in Drive 2 (or Drive B:, under CP/M terminology); the target DOS 3.3 disk MUST be in Drive 1. Then simply name the files, as follows: Applefilename=CPMFile.ext. I have updated the instructions and submitted them to the Club Library; hopefully a revision will prevent this confusion in the future.

APLXFR is a CP/M ".COM" program. But when you get all done setting it up, it creates a utility that runs under DOS 3.3!!! In other words, the final product can be used by Apple owners without a Z-80 board! If you think about it, this can be of great use in word processing and in communications. Now, you can accept disks prepared using CP/M word- or text-processors, and read them under a DOS processor or communications package. In fact, programs written for Microsoft BASIC use are stored as text files (they usually have the filename extension .BAS). These programs can then be transferred into DOS format, and edited for use under APPLESOFT. The procedure given in APLXFR for reaching the desired end result is a little arcane. The resulting 6502 binary code is supposed to be BSAVEd at \$6000, with the name CPMXFÉR suggested. Then, an EXEC file to BRUN CPMXFER, but at location \$900, is advised. This is all unnecessary. Instead, I simply BSAVED the code with A\$6000, then BLOADed it with A\$900, and finally BSAVed it with the more descriptive name CP/M TO DOS. This final program has been submitted to the Club (DOS) Library; one simply enters BRUN CP/M TO DOS to use it. And remember, you don't need CP/M to use it, though you do need two drives in slot 6.

So far, so good. But the biggest glitch in using this utility, even if you have CP/M, is that you must know exactly the name of the file to be converted. If you make a mistake, you'll have to re-boot with CP/M, read the DIRectory, then boot up DOS and try again. If you don't have CP/M, the utility is useless to you if the file name is not known perfectly. Now comes the fun part... I have written a program called CP/M DIR. READER. It allows you to read the Disk Directory of a CP/M disk using DOS! The program is written in Applesoft, so it's a bit sluggish for casual use, but for the semi-emergency situation described above it does the job. Now even without a CP/M card, you'll be able to determine which files on a CP/M disk are likely to be text files (these will include files with the extensions .DOC, .TXT, and .BAS; files with .COM will definitely NOT be text files), and convert those that are text to DOS format. CP/M DIR. READER has likewise been submitted to the Club Library.

One last observation. Both of these programs have a few quirks which I haven't bothered to find fixes for. They may give you strange error messages if not run

directly from a cold boot of DOS 3.3 Master. In particular, if you run the CP/M TO DOS first, then, realizing that you have the file name wrong, do a RESET, and RUN CP/M DIR. READER, you will get a FORMULA TOO LONG error, apparently because the binary code has messed up some pointers for Applesoft.

```
LISTING OF CP/M DIR. READER
10
     REM
            READ CP/M DIRECTORY
     REM
             UNDER DOS 3.3
30
     REM
               BY
                   G. KINAL
               WASH. APPLE PI 1983
40
     REM
50
     REM
     H1 = 38400
60
     HIMEM: (H1 - 256)
70
80
     HOME
     PRINT : PRINT
90
100
     DIM FM$ (48): REM FILE NAMES
110
     REM * * * * * * * * * * *
120
130
     REM
          POKE RWTS ROUTINE
     POKE 47084,3
140
150
     POKE 47092,1
160
     POKE 47083,0
170
     POKE 47091,0
     LOC = H1 - 255: REM RWTS BUFFER START
180
190
     POKE 47088,LOC - INT (LOC / 256) * 256
     POKE 47089, INT (LOC / 256)
POKE 768,32: POKE 769,227
200
210
220
     POKE 770,3: POKE 771,76
230
     POKE 772,217: POKE 773,3
240
     PRINT "READ CP/M DISK BIRECTORY"
250
     PRINT
260
     INPUT "SLOT 6, DRIVE # ? (1 OR 2)..."; DN
     IF NOT ((DN = 1) OR (DN = 2)) THEN GOTO 260
270
280
     POKE 43624, DN: POKE 47082, DN
290
     PRINT : PRINT
     PRINT "PLEASE STAND BY !"
300
310
320
           READ CATALOG/DIRECTORY
     FOR SK = 0 TO 15 STEP 3
330
     POKE 47085,SK
340
     CALL 768
350
     FOR GP = 1 TO 8
360
     NX = GP + (8 * (SK / 3))
370
     FM$ = """
380
     FOR CC = ((GP - 1) * 32 + 1) TO ((GP - 1) * 32
     + 13)
     FC$ = CHR$ ( PEEK (LUC + CC - 1))
     FM$ = FM$ + FC$
410
420
     NEXT CC
430
     FM$(NX) = FM$
440
     NEXT GP
     NEXT SK
450
          END OF STAGE 1
460
470
480
     REM
          FILTER VALID FILES
     FOR NN = 1 TO 48
IF FM$ = "" THEN GOTO 580
490
500
     IF ASC (FM$(NN)) = 229 THEN GOTO 580:
510
     REM DELETED OR EMPTY ENTRY
     FM$(NN) = MID$ (FM$(NN),2,11): REM STRIP OFF
     LEADING NULL
     IF ASC (FM$(NN)) < 65 THEN GOTO 580:
          BELOW "A"
     REM
     IF ASC (FM$(NN)) > 90 THEN GOTO 580:
540
     REM
          AFTER "Z"
550
     REM .....ELSE...:
FM$(NN) = LEFT$ (FM$(NN),8) + "." + MID$
     (FM$(NN),9,3): REM VALID FILE NAME + EXT.
```

WAP TUTORIAL REGISTRATION

are being - HOW TO USE YOUR APPLE SOFTWARE scheduled - BEGINNING BASIC for May - BITS, BYTES, NIBBLES The fee for each tutorial is \$10.00 with an Apple, monitor does not have equipment for you to use; if you do not be shoulder.	
scheduled - BEGINNING BASIC for May - BITS, BYTES, NIBBLES The fee for each tutorial is \$10.00 with an Apple, monitor does not have equipment for you to use; if you do not be shoulder.	() if there is sufficient () interest. Call the office. r and disk drive, \$15.00 without. Please note that WAP bring your own, you will have to look over someone's
for May - BITS, BYTES, NIBBLES The fee for each tutorial is \$10.00 with an Apple, monitor does not have equipment for you to use; if you do not be shoulder. Tutorials at \$10.00 (with equipment) Tutorials at \$15.00 (without equipment)	() interest. Call the office. r and disk drive, \$15.00 without. Please note that WAP bring your own, you will have to look over someone's
The fee for each tutorial is \$10.00 with an Apple, monitor does not have equipment for you to use; if you do not be shoulder.	r and disk drive, \$15.00 without. Please note that WAP bring your own, you will have to look over someone's
does not have equipment for you to use; if you do not to shoulder. Tutorials at \$10.00 (with equipment) Tutorials at \$15.00 (without equipment)	
Tutorials at \$15.00 (without equipment)	
**	
The following "non-regular" tutorials are being offered at Please register in advance.	
dBase II - Lee Raesly, May 5	PASCAL - Robert Platt (4 sessions) Jun 2, 16, 30, Jul 7
() \$10 with Apple, member () \$15 with, non-member () \$15 w/o Apple, member () \$20 w/o, non-member	() \$40 with Apple, member () \$60 with, non-member () \$60 w/o Apple, member () \$80 w/o, non-member
INTRO. TO SPREADSHEETS - Lee Raesly, July 14	VISIPLOT & APPLE PLOT - Lee Raesly, Aug. 11
() \$10 with Apple, member () \$15 with, non-member () \$15 w/o Apple, member () \$20 w/o, non-member	() \$10 with Apple, member () \$15 with, non-member () \$15 w/o Apple, member () \$20 w/o, non-member
The following tutorials are planned but no exact date yet:	:
Word Star - Bernie Benson, Sept.; VisiCalc - Roy Rosfeld,	, Nov.
Please check the desired tutorials and return this form Ltd. to:	with the proper fee(s) payable to Washington Apple Pi,
Washington Apple Pi, Ltd. Attn. Tutorials 8227 Woodmont Avenue, Suite 201 Bethesda, MD 20814	
Name	
Daytime Phone Evening Phone	Total Enclosed \$
CP/M to DOS contd. from py 61	Author Guidelines contd. from pg 60
570 GOTO 590 580 FM\$(NN) = "": REM NOT A VALID FILE 590 NEXT	It is always comforting to have a hard copy of your article accompany the disk file, but this is not necessary if you find it inconvenient to do so.
600 REM END OF STAGE 2 610: 620 REM PRINT DIRECTORY 630 HOME 640 FOR I = 1 TO 48 650 IF FM\$(I) < > "" THEN PRINT FM\$(I); SPC(8); 660 NEXT I 670 POKE 43626,6: POKE 47081,96: REM RESTORE SLOT 6	Again, these guidelines are not meant to be mandatory or to discourage anyone from submitting articles that are not on disk. All in all, Washington Apple Pi members seem to have a wealth of information which they are willing to take the time to share with others, and this is what enables us to continue to produce an excellent Journal.

660 670 680

END

NEXT I POKE 43626,6: POKE 47081,96: REM RESTORE SLOT 6

œ

WASHINGTON APPLE PI DISKETERIA MAIL ORDER FORM Software for Creative Living

Disks from Washington Apple Pi's Disketeria are available for purchase. This form is only for ordering disks that you want mailed to you. Disks purchased at the office or monthly meetings are \$5.00 each.

OGRAM DISKETTES:

Mailed to you (1st 5) - Members (remainder) - Members			
USS 3.2 () Yolume 1 Utilities I () Yolume 2 Utilities II () Yolume 3 Games I () Yolume 4 Games II () Yolume 5 Games III () Yolume 6 Games IV () Yolume 7 Games V () Yolume 8 Utilities III () Yolume 9 Educational I () Yolume 10 Math/Science () Yolume 11 Graphics I () Yolume 12 Games VI () Yolume 13 Games () Yolume 14 IAC Utilities IV () Yolume 15 Games VII () Yolume 16 Utilities V () Yolume 17 Graphics II () Yolume 18 Educational II () Yolume 19 Communications () Yolume 20 Music () Yolume 21 Apple Orchard () Yolume 22 Utilities VII () Yolume 23 Games VIII () Yolume 24 Games IX () Yolume 25 Utilities VII () Yolume 26 Stocks/Investments () Yolume 27 Math () Yolume 28 Planetfinder () Yolume 29 Utilities VIII () Yolume 30 Games X () Yolume 31 Plot Utilities () Yolume 32 Games XI () Yolume 33 Accounting () Yolume 34 Solar Tutor () Yolume 35 Garden Management () Yolume 36 Games XII () Yolume 37 Utilities IX () Yolume 38 Games XIII () Yolume 39 IAC VII () Yolume 39 IAC VIII DOS 3.3 () Yolume 40 IAC VIII DOS 3.3 () Yolume 40 IAC VIII	\$ 5.00 ea.; Non-memb DOS 3.3 contd. () Volume 105 () Volume 106 () Volume 107 () Volume 109 () Volume 110 () Volume 111 () Volume 112 () Volume 113 () Volume 115 () Volume 116 () Volume 117 () Volume 118 () Volume 119 () Volume 120	FIG-FORTH/Utilities Science Engineering Games B IAC 10 (Graphics) IAC 11 (Applesoft Tutorial) Personal/Education Games C Utilities C Business B IAC 12/13 Misc. IAC 14 MicromodemII Picture Packer Utilities D IAC 15 Misc. IAC 16 Misc. IAC 16 Misc.	Eamon contd. ()*Volume 183 Cave of the Mind ()*Volume 184 Zyphur Riverventure ()*Volume 185 Castle of Doom ()*Volume 186 Death Star ()*Volume 187 Devil's Tomb ()*Volume 188 Caves of Treas.Isl. ()*Volume 199 Furioso ()*Volume 191 The Tomb of Molinar ()*Volume 191 The Tomb of Molinar ()*Volume 192 Lost Isl. of Apple ()*Volume 193 Abductor's Quarters ()*Volume 194 Quest for Trezore ()*Volume 195 Underground City ()*Volume 196 Merlin's Castle ()*Volume 197 Horgrath Castle ()*Volume 198 Deathtrap
() Volume 17 Graphics II () Volume 18 Educational II () Volume 19 Communications () Volume 20 Music () Volume 21 Apple Orchard () Volume 22 Utilities VI	() Volume 121 () Volume 122 () Volume 123 () Volume 124 () Volume 125 () Volume 126	IAC 17 Misc. French Vocabulary Utilities E IAC 18 Misc. Sights and Sounds	()*Volume 199 The Black Death ()*Volume 200 The Temple of Nguro ()*Volume 201 Black Mountain ()*Volume 202 Nuclear Nightmare Pascal
() Volume 23 Games VIII () Volume 24 Games IX () Volume 25 Utilities VII () Volume 26 Stocks/Investments () Volume 27 Math () Volume 28 Planetfinder) Volume 29 Utilities VIII () Volume 30 Games X	() Volume 127 () Volume 128 () Volume 129 () Volume 130 () Volume 131 () Volume 132 () Volume 133	Math/Science Games D GLAQ Diversi-DOS *** Personal/Educ. 2 IAC 19 - Utilities F IAC 20 - Hybrid (Pascal & DOS 3.3)	() Volume 300 PIGO: ATTACH/BIOS () Volume 301 PIG1: () Volume 302 PIG2: () Volume 303 PIG3: () Volume 304 PIG4: () Volume 305 PIG5: () Volume 306 PIG6: () Volume 307 PIG7:
() Volume 31 Plot Utilities () Volume 32 Games XI () Volume 33 Accounting () Volume 34 Solar Tutor () Volume 35 Garden Management () Volume 36 Games XII () Volume 37 Utilities IX () Volume 38 Games XIII	() Volume 134 () Volume 135 () Volume 136 () Volume 137 () Volume 139 () Volume 140 () Volume 140	New Members Disk WAPABBS 1.1 Disk 1 WAPABBS 1.1 Disk 2 IAC 21 Spreadsheet A IAC 23 Utilities G IAC 24 Education 3 Education 4 Special Data Bases	() Volume 308 PIG8: () Volume 309 PIG9: () Volume 310 PIG10: () Volume 311 PIG11: () Volume 312 PIG12: See also Volume 133
() Volume 39 IAC VII () Volume 40 IAC VIII DOS 3.3 () Volume 41 IAC 25 Mach. Lang. () Volume 42 One Key DOS *** () Volume 43 IAC 29 Utilities H () Volume 44 Utilities I () Volume 90 Spreadsheet C Genl. () Volume 91 Spreadsheet D Inves	() Volume 142 () Volume 143 () Volume 144 () Volume 145 Util. () Volume 146 () Volume 147 () Volume 148 () Volume 150	IAC 28 Pinball Games Sports IAC 27 Applesoft Prog. Apple Logo Tool Kit Apple Logo Sample Prog. Logo Documentation Adventure - Disk 1 Both Adventure - Disk 2 Req. EDSIG1 (Elem. Math) 1983 Tax Template	() Volume 401 () Volume 402 () Volume 403 () Volume 404 () Volume 405 () Volume 406 ZCPR2 Install () Volume 407 ZCPR2 Documentation () Volume 408 ZCPR2 Utilities Forth
() Volume 92 Spreadsheet E Bus. () Volume 100 Utilities A () Volume 101 Utilities B () Volume 102 Games A () Volume 103 Merry Christmas () Volume 104 Business A	Recd. () Volume 152 Eamon Series () Volume 180 () Volume 181		() Volume 700 Assembler/ Disassembler () Volume 701 Full Screen Editor () Volume 702 GoForth See also Volume 105
* Volume 181 required with these di *** Use of this disk requires sendi	ng money to the autho	r (\$30 for Diversi-Dos and	I \$9 for One Key Dos.)
(NOTE: ALLOW 2 TO 3 WEEKS FOR MAILI	NG.)	Total Order = Make check payable an	
	"	Washington Apple P	
		Attn. Disketeria 8227 Woodmont Aven Bethesda, MD 20814	nue, Suite 201
TELEPHONEWAP MEM	BERSHIP NO	beenessa, no 20014	DATE

WASHINGTON APPLE PI MAGAZINE MAIL ORDER FORM

If you would like to order back issues of the Wash compendium of our 1979 and 1980 articles), or the New appropriate box(es) below. If you order 5 or more bac to 4 issues add \$.50 postage each. The price for "Ins (or book alone) includes U.S. Postage.	Member Reference Book and/or disk, please check the k issues we will pay the postage (U.S. only); for 1
() \$0.50 June 1981 Volume 3, No. 6 () \$0.50 Sept. 1981 Volume 3, No. 8 () \$0.50 October 1981 Volume 3, No. 9 () \$0.50 Nov. 1981 Volume 3, No. 10 () \$0.50 Dec. 1981 Volume 3, No. 11 () \$0.50 Dec. 1981 Volume 3, No. 11 () () \$2.00 January 1983 Volume 5, No. 1 () \$2.00 Feb. 1983 Volume 5, No. 2 () \$2.00 Mar. 1983 Volume 5, No. 3 () \$2.00 May 1983 Volume 5, No. 5 () () \$2.00 June 1983 Volume 5, No. 6 () \$2.00 June 1983 Volume 5, No. 6 () \$2.00 June 1983 Volume 5, No. 6 () \$2.00 August 1983 Volume 5, No. 8 () () \$2.00 Sept. 1983 Volume 5, No. 9 () \$2.00 Oct. 1983 Volume 5, No. 10 () \$2.00 Dec. 1983 Volume 5, No. 11 () \$2.00 Dec. 1983 Volume 5, No. 12 ()	\$1.00 January 1982 Volume 4, No. 1 \$1.00 Feb. 1982 Volume 4, No. 2 \$1.00 April 1982 Volume 4, No. 4 \$1.00 May 1982 Volume 4, No. 5 \$1.00 June 1982 Volume 4, No. 6 \$1.00 July 1982 Volume 4, No. 7 \$1.00 August 1982 Volume 4, No. 9 \$1.00 Sept. 1982 Volume 4, No. 9 \$1.00 October 1982 Volume 4, No. 10 \$1.00 Nov. 1982 Volume 4, No. 11 \$1.00 Dec. 1982 Volume 4, No. 12 \$2.00 Jan. 1984 Volume 6, No. 1 \$2.00 Feb. 1984 Volume 6, No. 2 \$2.00 Mar. 1984 Volume 6, No. 3 \$2.00 Apr. 1984 Volume 6, No. 4 \$4.50 Inside Apple Pi * \$8.50 New Member Reference Book & Disk * ncludes postage.
Total No. of issues at \$1.00 = \$ Total No. of issues at \$1.00 = \$ Inside Apple Pi at \$4.50 = \$ New Member Ref. Book & Disk at \$8.50 = \$ New Member Ref. Book at \$4.00 = \$ Postage, if any: U.S. 1 to 4 back issues add \$.50 each Foreign add \$1.50 for each back issue add \$2.50 for Inside Apple Pi	TOTAL AMOUNT ENCLOSED \$
NAME	Make check payable and send to:
ADDRESS	Washington Apple Pi, Ltd.
CITY, STATE, ZIP	Attn. Magazines 8227 Woodmont Avenue, Suite 201 Bethesda, MD 20814
INDEX TO ADVERTISERS	
Anderson Jacobson	MinuteWare

THE HLA TRAVELING STORE

CURB SERVICE FOR THE BUSY BUSINESS EXECUTIVE.



ROAD TEST A COMPUTER IN YOUR OWN PARKING LOT.

Talk about service! It's our store-onwheels that brings a selection of the best office computers right to your door . . . saving you valuable time and giving your employees a chance to help pick the equipment they will operate. You can test the computers while you're only seconds away from your office. We'll show you offthe-shelf hardware and software and tell you how our professional programmers will custom design software especially for your needs. Ask us about our installation, warranty, service agreements and training program for your entire staff.

You can pick and choose from a wide variety of personal computers. We have them all: The versatile and powerful IBM . . . the affordable and easily expandable Apple for the office, home or classroom . . . the Compag you can take with you, wherever . . . the functionally designed Corvus Concept with its dualorientation and full page word processor... Digital's high performance Rainbow and flexible Professional 350 . . the powerful Sage for the computer programmer . . . the HP 150 Touch Screen . . . the multi-user Altos.

To make an appointment with the HLA Traveling Store, call 301-345-8170

GSA schedule 345-8170 5700-J Sunnyside Avenue Beltsville, Maryland 20705 (301) 345-1123

WASHINGTON APPLE PI, LTD. 8227 Woodmont Avenue, Suite 201 Bethesda, MD 20814

ADDRESS CORRECTION REQUESTED

BULK RATE
U. S. POSTAGE
PAID
PERMIT # 5389
Silver Spring, MD
20910

A REFURBISHED DAISY WHEEL TERMINAL FOR PERSONAL COMPUTER USERS AND SMALL BUSINESSES.

Now you can have <u>letter-quality printing</u> and professional features for just \$995*

AJ daisy wheel printer terminals are renowned for exceptional performance, high reliability, and applications versatility. Now you can have all this for only \$995* in our special limited offer.

- 30 cps letter-quality printing
- Changeable type faces
- Full ASCII keyboard with numeric pad
- High resolution X-Y plotting
- Complete electronic forms
 control
- 128-character buffer
- · Asynchronous RS-232 interface
- Printwheel, ribbon cartridge, and cable included
- 30-day parts/labor warranty

And you can choose from a list of options including forms tractor, pin-feed platen, paper trays, side shelves, extra printwheels, APL keyboard and 2K buffer.

Call your nearest AJ regional office for details: San Jose, CA (408) 946-2900; Rosemont, IL (312) 671-7155; Hackensack, NJ (201) 488-2525. Or check the phone book for the number of your local AJ sales/service office.

Price excludes options and is subject to change without notice. Model shown includes certain options. Ofter available only in the contiguous U.S.



